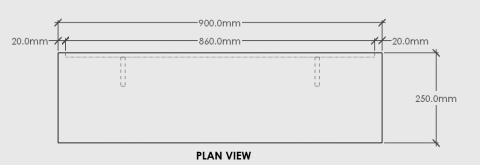
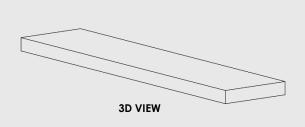
## FLOATING SHELF - 900MM







**ELEVATION - FRONT** 

22.0mm 36.0mm

**ELEVATION - SIDE** 

Floating Shelf – 900mm

Dimensions: 900mm x 250mm x 36mm Thick

Material: Chosen Timber Veneer on 18mm Birch Plywood. Stained Oiled Edges to match.

Hardware: Includes 2 x Brackets

Colour Options:

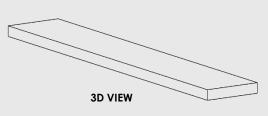


Package Dimensions/Weight:  $900 \text{mm} \times 250 \text{mm} \times 40 \text{mm}$ . Estimated 15kg Proudly designed and made in NZ.

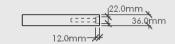
## FLOATING SHELF - 1200MM







ELEVATION - FRONT



**ELEVATION - SIDE** 

Floating Shelf – 1200mm

Dimensions: 1200mm x 250mm x 36mm Thick

Material: Chosen Timber Veneer on 18mm Birch Plywood. Stained Oiled Edges to match.

Hardware: Includes 2 x Brackets

Colour Options:



Package Dimensions/Weight:  $1200 \text{mm} \times 250 \text{mm} \times 40 \text{mm}$ . Estimated 15 kg Proudly designed and made in NZ.

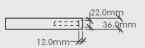
## FLOATING SHELF - 1600MM






**PLAN VIEW** 





**ELEVATION - SIDE** 

**ELEVATION - FRONT** 





Floating Shelf – 1600mm

Dimensions: 1600mm x 250mm x 36mm Thick

Material: Chosen Timber Veneer on 18mm Birch Plywood. Stained Oiled Edges to match.

Hardware: Includes 3 x Brackets

Colour Options:



Package Dimensions/Weight: 1600mm x 250mm x 40mm. Estimated 15kg

Proudly designed and made in NZ.