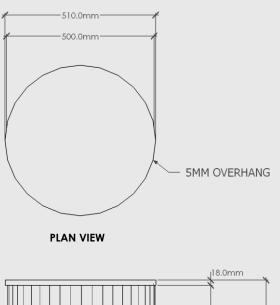
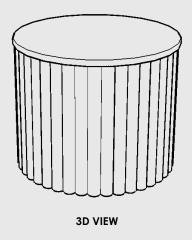
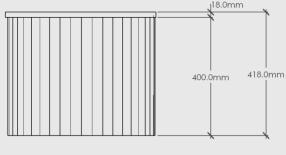
BLOOM ROUND COFFEE TABLE









ELEVATION

Bloom Round Coffee Table

Dimensions: 510mm Diameter x 418mm High

Top Material: Chosen Timber Veneer on 18mm Birch Plywood. Stained Oiled Edges to match.

Leg: Solid Timber Dowel Legs

Top & Leg Options:



Package Dimensions/Weight: 520mm x 520mm x 430mm. Estimated 25kg.

Proudly designed and made in NZ. Product comes assembled.