

- Soap, water and hand dryer, unique all-in-one patent pending design
- Includes infrared, high speed, dual-sided hand dryer at each hand washing station
- Includes large capacity, top-fill, infrared soap dispenser, with low level indicator and one-of-a-kind overfill protection
- Includes hygienic hands-free infrared. .38gpm faucet
- Constructed of Terreon® Solid Surface Material
- Soap, faucet and dryer are pre-mounted to basin
- Meets International Codes & Standards

Specifications

The Advocate® Lav System's unique all-in-one design allows users to access soap, water and a hand dryer without leaving the hand washing station. This provides personal space and helps to prevent water from dripping off hands and on to the floor, making cleaning and maintenance easier while providing a safer restroom environment. The AV-Series features a solid surface one-of-a-kind integral bowl. This system can be mounted at different heights to accommodate hand washing for adults, children, young children and those with disabilities.

Construction

Bowl

Constructed of Terreon, a densified solid surface material composed of bio-based resin or Terreon®RE, a densified solid surface material composed of a bio-based resin and preconsumer recycled granules. Terreon and TerreonRE are resistant to chemicals, stains, burns and impact. Surface damage can be easily repaired with everyday cleansers or fine grit abrasives.

Access Panel

The access panel of the Advocate lav system not only conceals plumbing and electrical connections, but also reduces time needed for installation and maintenance. Access panel is made from Class A fire-rated polystyrene. Access panel color: Coal.

End Panel

The end panels are deep drawn 18 gauge stainless steel. Stainless steel is polished 300 series with a #3 finish. End panels have internal stud welds for mounting to stainless steel frame described below.

Mounting Frame

The AV-Series includes welded 18 gauge stainless steel mounting frame with 14 gauge basin supports, eliminating the need for additional specifications and/or casework to support the fixture. All Advocate Lavatory Systems meet or exceed industry standards for load testing.

The faucet sensor uses a collimated infrared transmitting beam as part of a position sensor to detect hands. Range is 4". This creates a specific detection area near the faucet spout. Sensor activates when the user's hands enter the detection area. A timing turn-off delay of 2-3 seconds results in a smooth, controlled hand-washing operation. To ensure proper activation, lighting can not exceed 10,000 lux. The Bradley sensor is not affected by varying skin tones or darkness. The flow is a spray pattern at a rate of .38 gpm.

 Low Voltage Plug-In Adapter – A UL/CSA-listed 120VAC/12VDC or 230/24 VAC, plug-in adapter powers the solenoid valve. The adapter, furnished as standard equipment, plugs into a standard GFCI protected electrical outlet.

Protected by one or more of the following patents: D663,016; D674,967. Other patents pending.



12VDC, %" NPT electronically-activated, slow-closing solenoid valve provides reliable performance since there are few moving parts, and its operation is unaffected by most chemicals and minerals often present in municipal water supplies. Operating water pressure range is 20-80 psi. Flow regulator keeps flow rate constant at all pressures.

Soap Dispenser

Each hand washing station features an electronic liquid soap dispenser within the basin area. This eliminates any soap from dripping on counters or onto the floor, minimizing slip hazards and easy cleaning. Each dispenser features an integral check valve to hold prime for consistent reliable operation. Dispenser is top filled via a tamper resistant flip top cover accessed using a spanner wrench (included). Dispenser is compatible with most liquid soaps. Soap tank capacity is 64oz. (1893ml). The Advocate soap dispenser features built in-overflow protection utilizing an audible chirp that increases in intensity when soap level approaches full. Soap level indicator flashes red when soap is low. The sensor uses a collimated infrared transmitting beam as part of a position sensor to detect hands. Sensor activation range is 2". Intelligent electronics allow a maximum of three activations in a 15-second period, limiting the rate at which soap can be dispensed, preventing waste and deterring vandalism. Sensor can be activated at start up to automatically prime soap dispenser.

Hand Dryer

Each hand washing station features an individual infrared-activated, energy efficient hand dryer. Dryer can be entered from the side immediately after washing hands. This virtually eliminates excess water on the floor. The one-of-a-kind dual-sided dryer features white LEDs to illuminate the dryer cavity while in stand-by mode, and amber LEDs while dryer is active. Dryer sensors can be turned off for 30 seconds while cleaning dryer area. The sensor uses a collimated infrared transmitting beam as part of a position sensor to detect hands. Range is 4". The dual-sided dryer will dry hands in approximately 15 seconds. The dryer nozzles contain antimicrobial protection that inhibits the growth of microorganisms such as bacteria, mold, mildew, and fungus. Dryer motor, located inside the cabinet of the Advocate, has 3' power cord that plugs into a standard 20-amp, 120-volt outlet or 10-amp outlet for the 230-volt model. Easily accessible filter housing uses standard rigid polyester replacement air filters. Dryer has an on/off disconnect switch. Dryer must be unplugged for any service. Hand dryer requires a dedicated 20 amp circuit or 10-amp outlet for the 230-volt model, and must be properly grounded. GFI circuit protection is recommended. Hand dryer is UL listed.

AV Dryer Option Code	Voltage/ Hz	Watts	Amps	Circuit Required (Amps)	CFM	dB	Plug Type
HD2	120/60	1150	12	20	69	80	В
HD3	230/50	1150	8.6	10	70	80	F
HD4	230/50	1150	8.6	10	70	80	G

7/31/2018 Page 1 of 8 This information is subject to change without notice. Bradley_Sink_Advocate_AV90

© 2018 Bradley P.O. Box 309. Menomonee Falls. WI 53052-0309 800 BRADLEY (800 272 3539) +1 262 251 6000 bradleycorp.com

Advocate® Lavatory System – AV-Series

Code Compliance and Certifications

Electrical Safety - United States and Canada

- UL 507 Electric Fans
- CSA C22.2 no. 113-10 Fans and Ventilators
- UL 60730-1 Electrical Controls for Household and Similar Use, Part 1: General Requirements.
- CSA-E60730-1-02, Automatic Electrical Controls for Household and Similar Use - Part 1: General Requirements
- FCC Part 15 Subpart B Class A

Plumbing - United States and Canada

- CSA B45.0 General Requirements for Plumbing Fixtures
- B45.5/IAPMO Z124 Plastic Plumbing Fixtures
- ASME A112.18.1-2011/CSA B125.1-11 Plumbing Supply Fittings
- ASME 1070-2004 Performance Requirements for Water Temperature Limiting Devices
- IAPMO IGC 156 Washfountains and Lavatory Systems with or without Water Closets
- NSF/ANSI 372-2011 Drinking Water System Components Lead Content

Solid Surface - United States and Canada

- CSA B45.5/IAPMO Z124 Plastic Lavatories Home Innovation Lab Certified
- ASTM E84 Surface Burn Characteristics Rated Flame Class A
- GREENGUARD Certified as low emitting materials.

Standard Height Mounting

The standard height hand washing stations are designed to be mounted with a 34" rim height to comply with all ADA guidelines on reaches and clearances.

Juvenile Height Mounting

The juvenile height hand washing stations are designed to be mounted at 31" rim height to comply with all ADA guidelines, and ANSI A117.1 standard, for reaches and clearances. Source: ADA Accessibility Guidelines for Buildings and Facilities (ADAAG) as amended through August 5, 2005.

Junior Height Mounting

The Junior Height option is designed to be mounted at a 26" rim height for use by younger children where ADA guidelines are not a concern.

Hand Drve

The Advocate Lavatory System hand dryer meets requirements for safety as listed by Underwriters Laboratories, Inc.

Standard Equipment

AV90 Advocate lavatory system features three hand washing stations with hands-free .38gpm flow faucets, soap dispensers and three hand dryers. These components are composite fiberglass, reinforced polymer with a painted, clear coat finish. End panels are satin finish 300 series stainless steel. Heavy gauge stainless steel mounting system. Trap cover is easily removed for service and encloses the following fittings: offset drains; P-traps; flexible stainless steel supply connections; and ASSE 1070 Navigator® thermostatic mixing valve with combination stop/strainer/check valves.



This plumbing fixture is designed for hand washing only. It is not Intended to dispense water for human consumption through drinking or for preparation of food or beverages.



Standard product selections contained within this document are third party **CERTIFIED** to NSF/ANSI 372 meeting the Lead-Free content requirement. Any product configured with custom options will be **COMPLIANT** with NSF/ANSI 372 meeting the Lead-Free content requirement.











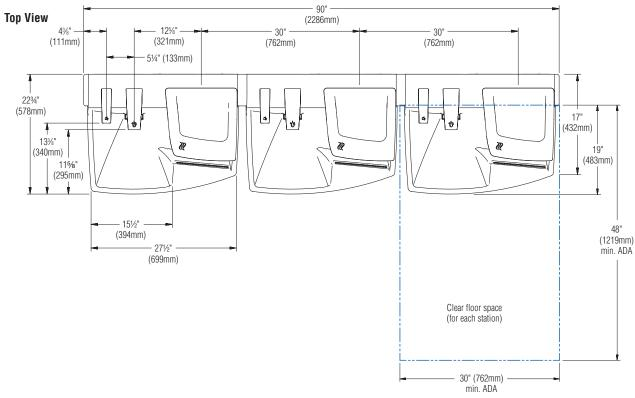


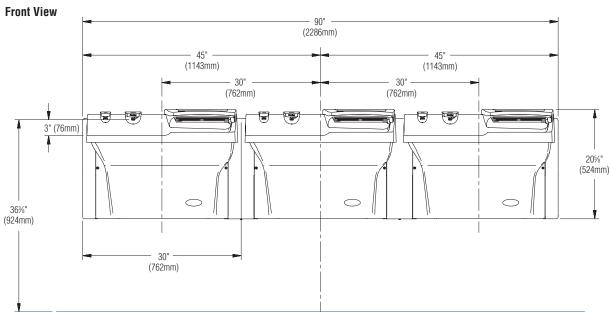






Dimensions for AV-Series Advocate Lavatory Systems



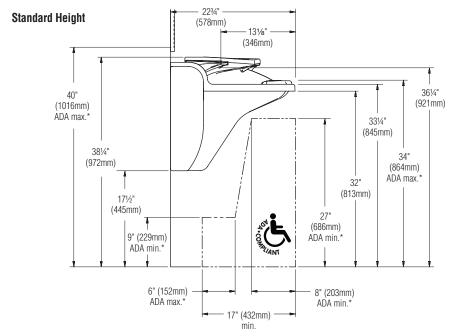


Page 3 of 8 7/31/2018
This information is subject to change without notice.
Bradley_Sink_Advocate_AV90

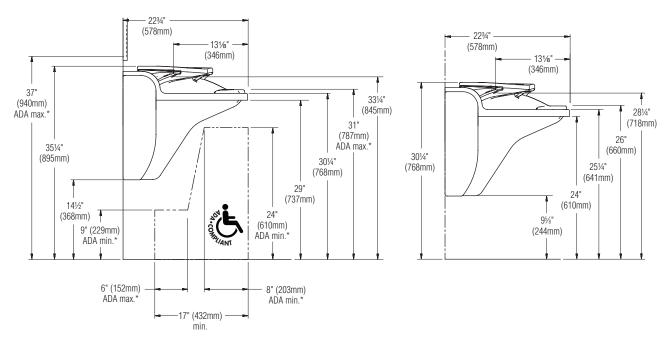
© 2018 Bradley
P.O. Box 309, Menomonee Falls, WI 53052-0309
800 BRADLEY (800 272 3539) +1 262 251 6000
bradleycorp.com



Dimensions for AV-Series Advocate Lavatory Systems



Juvenile Height Junior Height



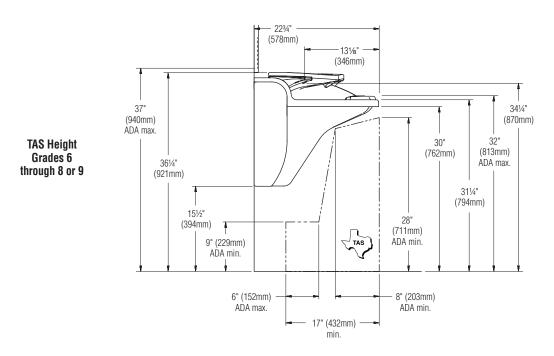
* ADA ABA Guidelines, 2004; Chapter 6: Plumbing Elements and Facilities; 606.3 Height

Page 4 of 8 7/31/2018
This information is subject to change without notice.
Bradley_Sink_Advocate_AV90

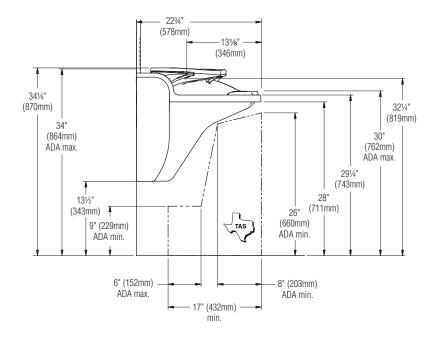
© 2018 Bradley
P.O. Box 309, Menomonee Falls, WI 53052-0309
800 BRADLEY (800 272 3539) +1 262 251 6000
bradleycorp.com



Dimensions for AV-Series Advocate Lavatory Systems

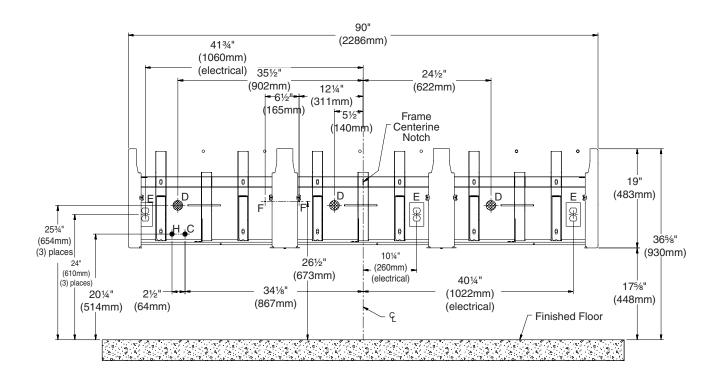








Rough-Ins (hot/cold, drain, electrical, and valve) for AV90 Advocate Lavatory Systems (standard height shown)



CODE	ODE DESCRIPTION		
H, C	1/2" nominal (%" O.D. Comp.) Hot/Cold Supplies, Stub-Out 2" (51mm) From Wall	1	
D	1½" NPT Drain, Stub-Out 2" (51mm) From Wall	3	
E	20-amp, 120-volt GFI Protected Electrical Outlet or 10-amp minimum circuit required for 230V (based on product selections) Circuit breaker to have a minimum instantaneous overload current rating of 6 times the circuit breaker's ampere rating.	3	
F	#10 Anchors for Valve Bracket Installation	2	

RIM HEIGHT	VERTICAL HEIGHT ADJUSTMENTS FOR CODES A, B, H, C, D and E	FIXTURE STYLE		
34" (864mm)	No Adjustment	Standard		
31" (787mm)	Subtract 3" (76mm)	Juvenile		
26" (660mm)	Subtract 8" (203mm)	Junior		
32" (813mm)	Subtract 2" (51mm)	TAS Grades 6 through 8 or 9		
30" (762mm) Subtract 4" (102mm)		TAS Grades Pre-K through 5 or 6		

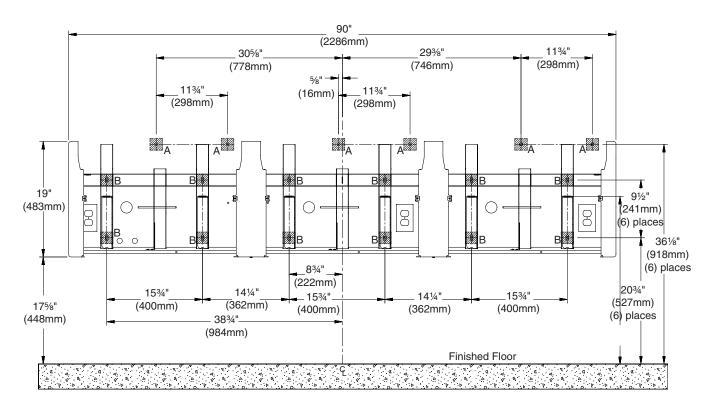


Advocate® Lavatory System - AV-Series

Backing Rough-Ins for AV90 Advocate Lavatory Systems (standard height shown)



Areas marked as \square require sufficient backing compliant with local building site codes. Anchor hardware is not provided.



CODE		DESCRIPTION			
А	A %" Bowl Anchors with a Minimum Pull-Out Force of 1,000 lbs.			6	
В 3/81		Frame Anchors with a Minimum Pull-Out Force of 1,000 lbs.			
RIM HEIGH	VERTICAL HEIGHT ADJUSTMENTS FOR CODES A, B, H, C, D and E FIXTURE STYLE		FIXTURE STYLE		
34" (864mm)		No Adjustment	Standard		
31" (787mm)		Subtract 3" (76mm)	Juvenile		
26" (660mm)		Subtract 8" (203mm)	Junior		
32" (813mm)		Subtract 2" (51mm)	TAS Grades 6 through 8 or 9		
30" (762mm)		Subtract 4" (102mm)	TAS Grades Pre-K through 5 or 6		

© 2018 Bradley
P.O. Box 309, Menomonee Falls, WI 53052-0309
800 BRADLEY (800 272 3539) +1 262 251 6000
bradleycorp.com



Model	Advocata Lavatori	, Cuntom AV Co	rico			
☐ AV90	Advocate Lavatory				-	
Standard Sel	ections (Must	select one from	each catego	ory) 		
Activation Type						
□ IRP	Faucet Spout with	Adaptive Infrared				
Soap Dispenser T	ype					
□ 1	Electronic Soap D	ispenser				
Water Supply Typ	e					
□ 2	Tempered Line					
□ 3 ·· ·	Navigator Thermo	static Mixing Valv	/e		_	
Hand Dryer Type						
□ HD2	Brushless DC M			. ,		
□ HD3 □ HD4	Brushless DC M					
	Brushless DC M					
HD2	<u>'</u>	HD3	F	ID4		
				37		
	چ) 0 }				
&b	,					
				П	_	
Component Finish	ı (Faucet, Soap,	Dryer)				
□ VS	Vapor Silver					
Color of Terreon Bo	wl (select one):					
Standard Colors						
□ CHAR	Charcoal Gray	□ 0-TAU		Organic Taupe		
☐ COBBLE☐ DRIFT	Cobblestone Driftwood †	☐ PEBBL ☐ PEP-W		Pebble Beach Peppered White		
□ DUNE	Sand Dune †	□ SAND	пі	Sandtrap		
☐ E-GRAY	Empire Gray	□ S-CRE	EK	Stone Creek		
☐ GRAPH	Graphite	□ S-MIS	Г	Silver Mist		
☐ LANNON	Lannonstone	□ WHT-S	AND	White Sand		
☐ LONDON☐ MOONSTONE	London Gray					
□ MOONSTONE	Moonstone †					
Element Colors	0 0		TAN	Ο Τ		
□ SS-GRAY	Soapstone Gray	□ CA	-TAN	Canyon Tan		
Designer Colors*						
☐ ARC-CHIP	Arctic Chip	□ C0	FFEE	Coffee Bean		
□ RIVER	Riverstone					
TerreonRE Colors*	5 5 .					
☐ BIRCH-BARK	Birch Bark		ONDUST	Moondust		
DUSK	Dusk	□ 0A		Oat	\dashv	
Access Panel Typ		nor Cool				
□ PD	High Impact Polyr	ilei, Coai			\dashv	
Waste Assembly	• •					
□ D	Chrome (Single)				*	Designer and
□ G	Polypropylene (S	ingle)			†	This color co

- * Designer and TerreonRE colors available at an additional charge (non-cancelable, non-returnable).
- † This color contains large, randomly distributed chips.