





TOP: SL-750F shown with Firescreen front, reflective black interior and standard logs BOTTOM: SL-750F shown with Clean Face front, reflective black interior and cera<u>mic fiber stones</u>

INNOVAT

 $\backslash/$ 

11

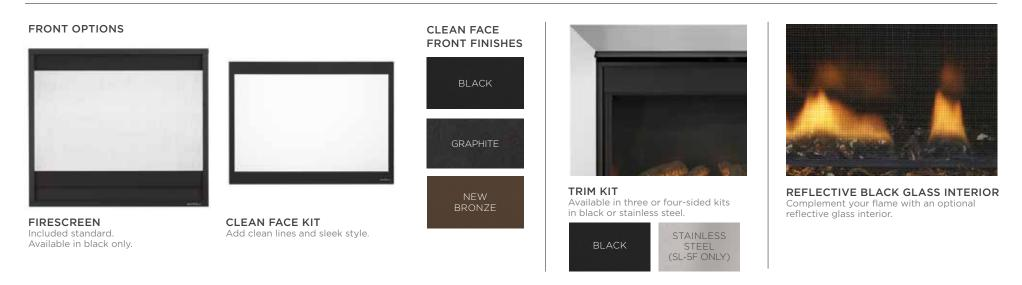
# **SLIMLINE FUSION**

SlimLine direct vent gas fireplaces can be personalized with modern or traditional interiors to create a modern or traditional ambiance that is uniquely yours.

Whether you are amplifying your style today, or upgrading your space years from now, it's all possible with a SlimLine Fusion gas fireplaces.



SL-550F shown with Clean Face front, reflective black interior and black glass media



#### STANDARD LOGS OR OPTIONAL GLASS AND STONES



LOGS (STANDARD)



















AMBER GLASS

COBALT GLASS

WHITE GLASS BEADS

BLACK GLASS BEADS

CLEAR GLASS CERAMIC FIBER BEADS STONES



### SMARTSTAT REMOTE CONTROL

Features: on/off, timer mode, thermostat mode, room temperature readout.

## FAN

Enhance heating performance and efficiency with an optional fan kit.

# SLIMLINE FUSION TECHNOLOGIES



#### INTELLIFIRE® IGNITION SYSTEM

The IntelliFire Ignition System (IPI) is an advanced intermittent pilot ignition system. IPI constantly monitors ignition, ensures safe functioning and conserves up to \$10/month in energy costs.

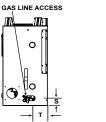


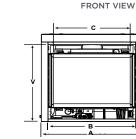
Direct Vent fireplaces remove 100% of combustion exhaust and odors outside of the home. These sealed fireplaces provide optimal heat, conserve energy and ensure clean, safe indoor air quality.

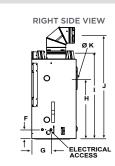
#### SLIMLINE FUSION SPECIFICATIONS

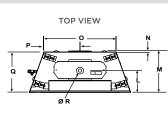
| MODEL  | FRONT  | WIDTH   | BACK   | WIDTH   | HEI    | GHT     | DEI     | PTH     | GLASS SIZE        | BTU/HOUR INPUT     |  |
|--------|--------|---------|--------|---------|--------|---------|---------|---------|-------------------|--------------------|--|
| TIODEL | UNIT   | FRAMING | UNIT   | FRAMING | UNIT   | FRAMING | UNIT    | FRAMING | 01/100 01/21      |                    |  |
| SL-5F  | 36     | 37      | 25-3/4 | 37      | 34-3/8 | 34-3/4  | 16-5/16 | 16-1/4  | 27-3/16 x 18-1/16 | 12,000-17,500 (NG) |  |
|        | [914]  | [940]   | [654]  | [940]   | [873]  | [883]   | [414]   | [413]   | [691 x 459]       | 13,500-17,000 (LP) |  |
| SL-7F  | 41     | 42      | 30-3/4 | 42      | 37-7/8 | 38-1/4  | 16-5/16 | 16-1/4  | 32-1/16 x 21-1/2  | 16,500-24,000 (NG) |  |
|        | [1041] | [1067]  | [781]  | [1067]  | [962]  | [972]   | [414]   | [413]   | [814 x 546]       | 16,500-20,500 (LP) |  |











#### **U.S. EFFICIENCIES**

**Steady State -** Since most homeowners use their fireplaces for an extended time while they are in the room, Steady State measures how efficiently your fireplace converts fuel to heat once it is warmed up and running in a "steady state".

**AFUE -** AFUE rating is more typically used with appliances, like your furnace, that continually cycle on and off to maintain a constant temperature.

| RATING       | SL-5F      | SL-7F      |  |  |  |  |
|--------------|------------|------------|--|--|--|--|
| STEADY STATE | 68% (NG)   | 74% (NG)   |  |  |  |  |
| AFUE         | 48.5% (NG) | 57.1% (NG) |  |  |  |  |

#### CANADA EFFICIENCIES

EnerGuide (CSA P.4.1-15) - EnerGuide is a rating used in Canada to measure annual fireplace efficiency.

| RATING                   | SL-5F    | SL-7F    |
|--------------------------|----------|----------|
| ENERGUIDE (CSA P.4.1-15) | 51% (NG) | 56% (NG) |

| MODEL | A      | В      | С       | D       | E       | F      | G     | Н      | I      | J        | K     | L       | М       | Ν    | 0      | Ρ      | Q      | R     | S      | Т     | U    | V       |
|-------|--------|--------|---------|---------|---------|--------|-------|--------|--------|----------|-------|---------|---------|------|--------|--------|--------|-------|--------|-------|------|---------|
| SL-5F | 36     | 31-1/8 | 27-3/16 | 18-1/16 | 34-1/16 | 3-9/16 | 6-7/8 | 23-3/8 | 34-3/8 | 35-1/2   | 8     | 8-13/16 | 16-5/16 | 1/2  | 25-3/4 | 12-7/8 | 15-7/8 | 6-5/8 | 2-3/16 | 6     | 1    | 30-1/16 |
|       | [914]  | [791]  | [691]   | [459]   | [865]   | [91]   | [175] | [594]  | [873]  | [902]    | [203] | [224]   | [414]   | [13] | [654]  | [327]  | [403]  | [168] | [55]   | [152] | [25] | [764]   |
| SL-7F | 41     | 36-1/8 | 32-1/16 | 21-1/2  | 37-5/8  | 3-9/16 | 6-7/8 | 26-7/8 | 37-7/8 | 39-15/16 | 8     | 8-13/16 | 16-5/16 | 1/2  | 30-3/4 | 15-3/8 | 15-7/8 | 6-5/8 | 2-3/16 | 6     | 1    | 33-9/16 |
|       | [1041] | [918]  | [814]   | [546]   | [955]   | [91]   | [175] | [683]  | [962]  | [1014]   | [203] | [224]   | [414]   | [13] | [781]  | 391    | [403]  | [168] | [56]   | [152] | [25] | [853]   |

Dimensions are in inches and millimeters. Product information is not complete and is subject to change without notice. Product installation must adhere strictly to instructions shipped with product. We recommend measuring individual units at installation. Assumes the use of 1/2" sheetrock. NOTE: Combustible material should not cover the face. Make sure you do NOT cover the decorative door opening.

Refer to installation manual for detailed specifications on installing this product. Heat & Glo® reserves the right to update units periodically. The flame and ember appearance may vary based on the type of fuel burned and the venting configuration used. Actual product appearance, including flame, may differ from product images.

For complete information on this model, please contact us at:



No one builds a better fire

Web: heatnglo.com Phone: (888) 427-3973 E-mail: info@heatnglo.com



🔁 twitter.com/HeatandGlo

📕 youtube.com/HeatandGlo

HNG-1130U-0820

#### LIMITED LIFETIME WARRANTY<sup>3</sup>

The strongest in the industry, Heat & Glo provides a limited lifetime warranty on the most important aspects: firebox and heat exchanger.

3: For full warranty details see heatnglo.com Fireplace glass and other surfaces get extremely HOT and can cause severe burns if touched. Do not remove the protective safety screen from the front of the glass. Keep a safe distance away. To learn more visit www.heatnglo. Canada com/fireplace safety



