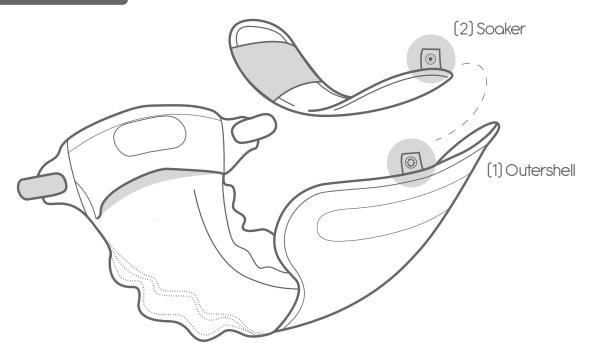
## Parts of my Pop-in newborn...



## Washing Instructions

Never use biological detergents, fabric softeners or dryer sheets.

Never use bleaching agents, enzymes or brightners.

Never use bi-carbonate of soda or products containing vinegar or high quantities of citric acid.

Never wash without closing up your washing tabs

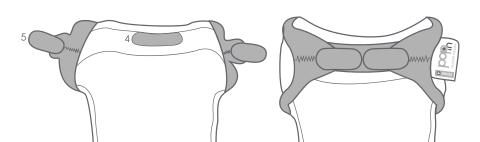
Fasten the velcro tabs (5) onto the specially designed washing tab (4) at the back of the nappy (see below).

Never tumble your outershell (1) or leave it over direct heat.

You can occasionally finish the soaker (2) in the tumble dryer on a low heat, always remember to separate it from the outershell.







For more information on how to wash and care for your Pop-ins, visit www.closeparent.com

Per maggiori informazioni su come lavare i vostri Pop-in, visitate www.closeparent.com

www.closeparent.com

rendez-vous sur www.closeparent.com

Für weitere Information über das Pflegen der Windeln besuchen Sie: www.closeparent.com

nav otivte na oi webovou stránku www.closeparent.com























Cet in touch with us..



close

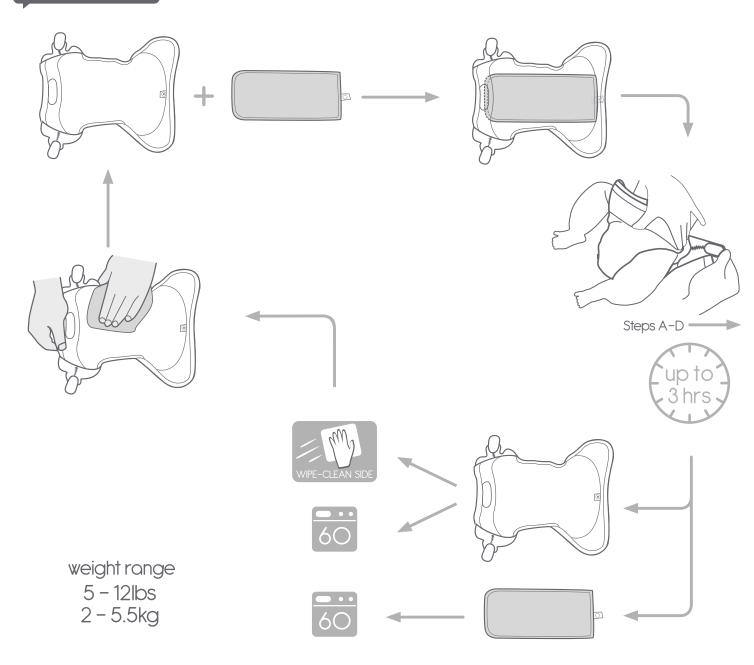
newborn neugeborenen neonato újszülött

## Instructions

Why dispose when you can Pop-in from day one?

www.closeparent.com

Getting started...



Before using...

We recommend that you prewash them twice before use. This can be done at 30/40 degrees centigrade and you only need minimal detergent. There is no need to dry the nappies in between the two pre-washes. A cold rinse before is recommended to stop stains setting.

