

Conversion Lateral Clamp for Proaim Soundchief, Victor V1 & Victor Pro Camera Carts (P-LTCP-01)

Assembly Manual



What's In The Box

Please inspect the contents of your shipped package to ensure you have received everything that is listed below.

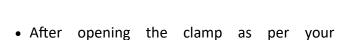


Conversion Lateral Clamp

Conversion Lateral Clamp Setup

• Open the Conversion Lateral Clamp by loosening its ratchet knob.

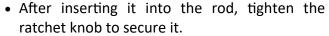
NOTE: The Conversion Lateral Clamp is designed to effectively convert 38mm cart posts to 32mm.

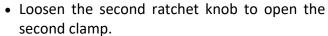


requirement, insert it in the rod.













 After opening the second clamp, insert another rod into it and properly secure using the ratchet knob.





• The rods are properly secured to the Lateral clamp, as shown in the image.





NOTE: Conversion Lateral Clamp for Proaim Soundchief, Victor V1 & Victor Pro Camera Carts allows you to fasten the required post easily to the lateral clamp. Afterward, your gear can securely be mounted on it without destabilizing the cart.





YOUR PROAIM CONVERSION LATERAL CLAMP ALL DRESSED UP AND READY TO GO!



(SHOWN WITH OPTIONAL ACCESSORIES)

Warranty: We offer one year warranty for our products from date of purchase. Within this period of time, we will repair it without charge for labor or parts. Warranty doesn't cover transportation costs nor does it cover a product subjected to misuse or accidental damage. Warranty repairs are subjected to inspection and evaluation by us.

Liability: We are not liable for damage caused by products that we do not supply or from mishandling in transit, accident, misuse, neglect, lack of care of the product, or service by anyone other than our company.

Contact Us: In case of any kind of dissatisfaction, please Contact us immediately and we promise our utmost support and care until you use our product.