
## ZNDUS ( Assembly Guide

Code: 08051561

# **Double Sliding Gate Kit**



Last modifed September 2021 please check online to confirm you have the latest version

www.znd.com

#### **Important Notes**

Please note that this document is an assembly guide only and should be used simply to show how ZND products are assembled. The installation images contained within this document show the use of a proprietary ZND stabilizing system and this does not constitute a site specific design.



### ZNDUS (; Assembly Guide

### **Single Sliding Gate Kit**


















#### **Recommended for Safety**















#### **Important Notes**


Please note that this document is an assembly guide only and should be used simply to show how ZND products are assembled. The installation images contained within this document show the use of a proprietary ZND stabilizing system and this does not constitute a site specific design.




## **ZNDUS** 6






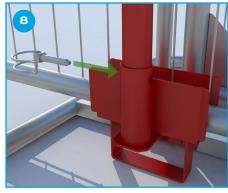





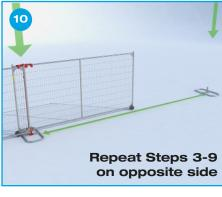

















#### **Important Notes**

Please note that this document is an assembly guide only and should be used simply to show how ZND products are assembled. The installation images contained within this document show the use of a proprietary ZND stabilizing system and this does not constitute a site specific design.

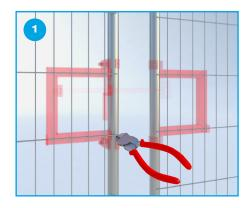


### **ZNDUS** 6





### **Optional Addition of Gate Latch**





















#### **Important Notes**

Please note that this document is an assembly guide only and should be used simply to show how ZND products are assembled. The installation images contained within this document show the use of a proprietary ZND stabilizing system and this does not constitute a site specific design.



### **Temporary Fencing**

### **ZNDUS** 6







### **Important Notes**

