



Extra Large Split Sofa: Fabric 1: Berber Mink Fabric 2: Tribeca Natural Fabric 3: Madison Taupe Fabric 4: Empire Natural

So, what's this sofa made of?

Well, firstly and most importantly, it's been made in Great Britain. So you know it's the real deal.

This particular model is made up of the following...

Frame

A traditional hard wood construction, pinned, screwed and glued.

Arms

A classic styled arm upholstered with foam.

Back

Hand tensioned woven elastic webbing covered with foam.

Seat

Full zig-zag sprung platform for added flexibility.

Seat Cushions

Foam filled for superior comfort and support.

Back Cushions High quality fibre.

Scatters 100% White Duck Feather.

Feet Finishes

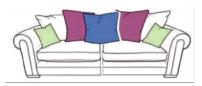
include a choice of five wood colour finishes or chrome option.

Design your own sofa...

Follow the 5 simple steps to create your dream sofa..

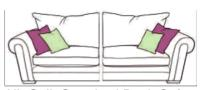
Step 1 - Choose your product

Select the products that suit your living space. The images below detail the way in which the back, seat and scatter cushions are supp



XL Split Pillow Back Sofa Width: 275cm/108.2"

Depth: 105cm/41.3" Height: 92cm/36.2"




XL Split Standard Back Sofa Width: 275cm/108.2"

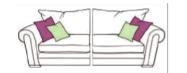
Depth: 105cm/41.3" Height: 92cm/36.2"



Large Split Pillow Back Sofa

Width: 235cm/92.5" Depth: 105cm/41.3" Height: 92cm/36.2"





Large Split Standard Back Sofa

Width: 235cm/92.5" Depth: 105cm/41.3" Height: 92cm/36.2"



Width: 195cm/76.7"

Depth: 105cm/37" Height: 92cm/36.0"



Width: 195cm/76.7"

Depth: 105cm/37" Height: 92cm/36.0"



"For your complete peace of mind our upholstery will come with a 5 year structural performance guarantee as part of your purchase.

This guarantee includes timber frame structure, springs and webbing.



Standard Chair

Width: 108cm/42.5" Depth: 102cm/40.1" Height: 92cm/ 36.2"



Snuggler

Width: 154cm/60.6" Depth: 105cm/41.3" Height: 92cm/ 36.2"

*Exclusions apply - please see retailer for terms and conditions."

Step 2: Choose your foot option



Limed

Oak



Oak



Walnut

Dark

Step 3: Choose your fabric

Simply choose which colour of fabric in this swatch you would like to use as your main fabric. Fabric 1

Step 4: Choose your co-ordinating cushions

Now, decide on which of the fabrics in this swatch you would like to coordinate with your chosen body fabric in the set locations shown.



Fabric 2 Fabric 3



Fabric 4

Step 5: Your perfect sofa

Now that you've finished the tricky part, all you need to do is double check that you have specified your foot option and fabric choice. Once you have done that, you can sit back, relax and get ready for the comfiest sofa you have ever had.