

U.S.A FOODSERVICE DIVISION

TRUE MANUFACTURING CO., INC.

2001 East Terra Lane • O'Fallon, Missouri 63366-4434 • (636)240-2400 Fax (636)272-2408 • Toll Free (800)325-6152 • Intl Fax# (001)636-272-7546 Parts Dept. (800)424-TRUE • Parts Dept. Fax# (636)272-9471 • www.truemfg.com

Model:

TDR84-PTSZ1-L-B-SSS-SSS-1

Project Name	LOCATION		
ITEM #	QTY	AIA#	
Model #	SIS#		

True Draft Refrigerator:

Pass-Thru Single Zone Refrigerator



FEATURES

- R290 Hydrocarbon refrigerant
- Temperatures of 33°F to 38°F (.5°C to 3.3°C)
- Exterior: Black powder coated cold rolled steel with stainless steel countertop
- Interior: Stainless steel
- ▶ RCU Technology
- White LED interior lighting
- NSF/ANSI standard 7 compliant for the storage and/or display of packaged or bottled product
- UL Rated for outdoor use
- Three (3) interior access ports
- Field reversible doors
- Zero clearance (side and back)
- Front air intake / front air discharge
- Electronic temperature control with exterior digital display
- 15" (381mm) surface mounted drip tray
- 3" (77mm) diameter insulated columns with single faucet and 2-way manifold

ROUGH-IN DATA

 $Specifications \ subject \ to \ change \ without \ notice.$ Chart dimensions rounded up to the nearest $\frac{1}{2}$ " (millimeters rounded up to next whole number).

			Capacity			Cabinet Dimensions (inches)			115V/60/1			Cord Lenath‡	Crated Weight		
Model	Doors	Shelves	Home Brew Barrels	% Barrels	Slim ¼ Barrels	¼ Barrels	½ Barrels	W	(mm) D†	H*	HP	Voltage Amps	NEMA	(total ft.)	(lbs.) (kg)
TDR84-PTSZ1-L-B-SSS-SSS-1	6	0	14	14	7	4	4	84 2334	27 684	34¾ 881	1/4	3.2	5-15P	10 3.04	TBD TBD

- † Depth does not include 1½" (35 mm) for door handles.
- * Height does not include 15¾" (400 mm) for draft towers or ¼" (7 mm) for leg levelers
- ‡ Cord length listed represents usable cord length.

MADE WITH	APPROVALS:	AVAILABLE AT:
INDOCATION USA Clauds COURS IN THE USA USA CLAUS USA COURS IN THE USA USA CLAUS IN THE USA USA USA CLAUS IN THE USA		
11/20 - MS		

TDR84-PTSZ1-L-B-SSS-SSS-1

True Draft Refrigerator:

Pass-Thru Single Zone Refrigerator

REFRIGERATION

ADDITIONAL FEATURES

REFRIGERATION SYSTEM

- Factory engineered, self-contained, capillary tube system
- Environmentally friendly R290 hydrocarbon refrigerant
- Forced air refrigeration system which maintains 33°F to 38°F (.5°C to 3.3°C) product temperatures
- Exclusive RCU technology allows for the reversing of the condensor fan motor, helping to keep the condensing coil clean and reduce the negative effects of a dirty coil

CABINET CONSTRUCTION

- Exterior: Black, powder coated cold-rolled steel with stainless steel countertop.
- Interior: Stainless steel floor and sides with ABS plastic ceiling
- Insulation: Entire cabinet is foamed-in-place using a high density, polyurethane insulation that has zero ozone depletion and zero global warming potential
- Base fitted with leg levelers

DOORS

- Door locks standard
- Field Reversible Doors standard (reverse hinge kit included)
- Door threshold with reinforced lip

MODEL FEATURES

- NSF/ANSI standard 7 compliant for the storage and/or display of packaged or bottled product
- UL approved for outdoor use
- Electronic temp control with exterior digital display
- Three (3) access ports standard (see drawing for locations)
- 3" (77mm) diameter insulated columns with single faucet and 2-way manifold
- 15" (381mm) surface mounted drip tray trough
- Supplied chill hose directs cold air into draft columns

ELECTRICAL

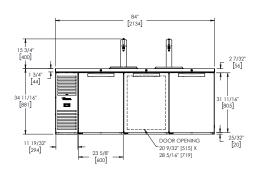
 Unit completely pre-wired at factory and ready for final connection to a 115/60/1 phase, 15 amp dedicated outlet. Cord and plug set included.



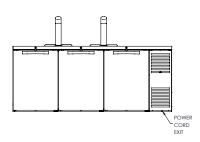
OPTIONAL FEATURES/ACCESSORIES Upcharge and lead times may apply.

- ☐ TruLumina® 14-Color LED lighting
- ☐ Castors: 7/8 " (23 mm) rollers, 2" (51mm), 3" (77mm), 4" (102mm), 5" (127mm) castors
- ☐ 6" (153mm) legs
- ☐ 6" (153mm) seismic legs
- ☐ Optional draft towers available (contact factory)
- ☐ Alternative temperature zones available (contact factory)
- ☐ Right side compressor

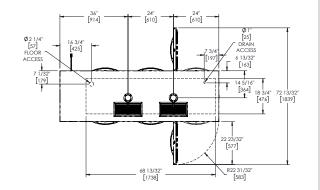
PLAN VIEW



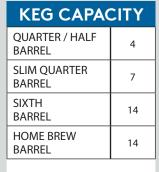
FRONT VIEW

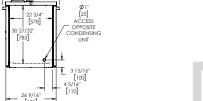


BACK VIEW



TOP VIEW





SIDE VIEW

26 15/16 [684]

PLAN VIEW NOTES

- Dimensions in brackets are in millimeters.
- Depth does not include 1 ½ " (35 mm) for door handles.
- Height does not include 15 ¾ " (35 mm) for draft tower.
- Height does not include ¼ " (7 mm) for leg levelers

SPECIFICATIONS SUBJECT TO CHANGE WITHOUT NOTICE METRIC DIMENSIONS ROUNDED UP TO THE NEAREST WHOLE MILLIMETER



TRUE MANUFACTURING CO., INC.