





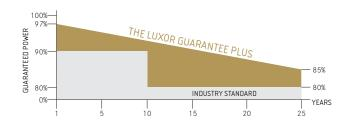






ECO LINE P60/270 - 290 W

Polycrystalline module family





Longlife tested



Selection of components



Cross-linking degree test



Power proofed



Performance surplus of 0 Wp to 6.49 Wp



Impp sorting



Safety provided



Special packing to avoid micro cracks in the cells



German warrantor

The 60-cell module is the large-size all-rounder among the Luxor solar modules. Eco in this case means especially economical: The high wattage makes the module the ideal solution for industrial scale equipments. From the open-field facilities, through the tracking system, to the roof-mounted installation. High-quality solar cell with highest efficiency at the best possible low light behaviour ensure the best energy output. And this at plus tolerances of OWp to 6.49Wp.

Further high-end components: An especially durable plugin connection guarantees the best power contact under all conditions, and the hollow-section frame made of anodised aluminium and compatible with every assembly system, is torsionally stiff and corrosion-free. Manufactured according to German standards each Luxor solar module is marked by a special level of durability and reliability.

ECO LINE P60/270 - 290W

Polycrystalling module family	Modula type $IX = XXXP/156-60 + IXXX = Rated r$

Electrical data at STC					
Rated power Pmpp [Wp]	270.00	275.00	280.00	285.00	290.00
Pmpp range to	276.49	281.49	286.49	291.49	296.49
Rated current Impp [A]	8.68	8.77	8.86	8.95	9.04
Rated voltage Vmpp [V]	31.16	31.42	31.68	31.94	32.17
Short-circuit current Isc [A]	9.18	9.27	9.35	9.44	9.53
Open-circuit voltage Uoc [V]	38.32	38.58	38.84	39.11	39.33
Efficiency at STC	16.63%	16.94%	17.25%	17.57%	17.88%
Efficiency at 200 W/m ²	16 21%	16 52%	16 84%	17 17%	17 49%

Electrical data at NOCT					
Pmpp [Wp]	200.40	204.12	207.90	211.76	215.47
Rated current Impp [A]	6.95	7.02	7.09	7.16	7.23
Rated voltage Vmpp [V]	28.85	29.08	29.32	29.57	29.78
Short-circuit current Isc [A]	7.34	7.41	7.48	7.55	7.62
Open-circuit voltage Hoc [V]	35 47	35 71	35.96	36.20	36.41

Specification as per STC (Standard test conditions): irradiance $1000\,\text{W/m2}$ | module temperature 25°C | AM = 1,5 NOCT (nominal operating cell temperature): irradiance $800\,\text{W/m2}$ | wind speed $1\,\text{m/sec}$ | temperature 20°C | $@45 + / - 2^\circ\text{C}$ | AM = 1,5

Limiting values

_	
Max. system voltage [V]	1000 V
Max. return current [I]	15 A
Operating Temperature	-40 to 85°C
Snow-load zone ²	approval up to SLZ 3 (according to DIN 1055)
Max. pressure load (static) [Pa]	5400
Max. dynamic load [Pa]	2400

Temperature coefficient

Temperature coefficient [V] | [I] | [P] -0,30% /°C | 0,05% /°C | -0,41% /°C

Specifications

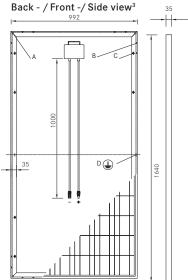
•	
Number of cells (matrix)	6 x 10, three strings in a row I 156 mm x 156 mm
Module dimensions (L x W x H) ³ Weight	1640 mm x 992 mm x 35 mm 18.5 kg
Front-side glass	3.2 mm hardened solar glass with low iron content
Frame	stable, anodised aluminium frame in a hollow-section design
Junction Box	At least IP65
Cable	4 mm² solar cable, cable length 1.0 m
Diodes	3 Schottky Diodes 15A/45V
Connectors	MC4 or equivalent (IP67)
Hail test (max. hailstorm)	Ø 45 mm impact velocity 23 m/s ≙ 83 km/h

The specifications and average values can vary slightly. What is important is the corresponding data of the individual measurement. Specifications are subject to change without notice. Measurement tolerance: rated power +/- 3%, other values +/- 10%, all information in this data sheet corresponds to DIN 50380. A potential light-induced degradation of the power after commissioning is not considered here, other information can be found in the installation guidelines.

- 1 The specific warranty conditions are given under www.luxor-solar.com/download.htm
- 2 For standing installation

Luxor, your specialised company

- 3 Tolerance L/W = \pm 7-3 mm, H = the dimensions given in the order confirmation will be decisive
- 4 Location on request

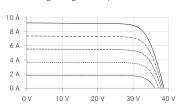


A: 4 x drainage 10*10 mm

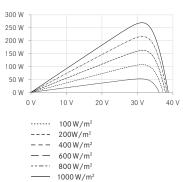
- B: 8 x ventilation aperture 3*7 mm
- C: 8 x mounting hole d = 7 mm
- D: 2 x earthing d = 2 mm

Electrical characteristics

UI-diagram e.g. LX-270P/156-60+



UP-diagram e.g. LX-270P/156-60+



Guidelines: 2006/95/EG-2006/95/EC,89/336/EWG-89/336/EEC,93/68/EWG-93/68/EEC









Line P60/270-290 W_05/2018