





















INTRODUCTION

Milesight Entrance & Exit Management Camera combines video surveillance with AI, ANPR and other cutting-edge technologies to help traffic management systems intelligently monitor and manage traffic behavior at entrances and exits. Based on real-time data, valuable insights are obtained to optimize the traffic flow at the entrance and exit, reduce the risk of accidents, and deal with emergencies more efficiently. It can be widely used in the security gate system, which can significantly improve management efficiency and make traffic more intelligent, safe and smooth.



Entrance & Exit AI LPR Pro Dome Camera

- · Advanced Motorized Lens
- Smart IR II Technology
- 140dB Super WDR
- Up to 20m Illumination Distance
- IP67 & IK10
- · Versatile Interfaces
- · Clamshell Design
- · Integrated Cable Management



Entrance & Exit AI LPR Bullet Camera

- · Advanced Motorized Lens
- · Smart IR II Technology
- 140dB Super WDR
- Up to 20m Illumination Distance
- IP67 & IK10
- · Versatile Interfaces
- · Unique Structure Design
- · Integrated Junction Box



Entrance & Exit Supplement Light AI LPR Pro Bullet Plus Camera

- · Integrated Supplement Light
- Wiegand Protocol Supported
- · Advanced Motorized Lens
- · Smart IR II Technology
- Up to 20m Illumination Distance
- 140dB Super WDR
- IP67
- · Versatile Interfaces
- · Integrated Cable Management Bracket

Entrance & Exit Management




Excellent Capture Performance

• Superior Image Quality for 24/7 Traffic Monitoring









>98%



200km/h

Al-empowered LPR

• Embedded AI LPR Algorithm



• Al-based Vehicle Attributes Recognition

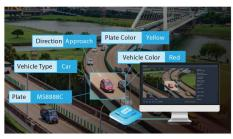


• Broad Range of Countries and Regions Supported



Plate Management & Search

• LPR Smart Search Function



· Black/White List Management



• Plate Data Management



Evidence Camera Linkage Improves Enforcement Efficiency

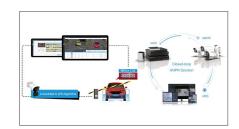
- Linking LPR Camera and Regular Camera for Evidence Capture
- * LPR Camera for License Plate Recognition and Linkage Triggering
- Regular Camera for Full Snapshot of the Scene

Extensive Compatibility

- Versatile Interface
- Wiegand Interface Supported
- A Whole Array of Interfaces including Alarm I/O, Audio I/O, DC 12V and PoE Port.



• Stand-alone LPR Solution & Closed-loop Back-end Integration



- Open Integration with 3rd Party
- 3rd Integration with CGI/APIs
- Push All Data to the 3rd Integration Systems







OBTAIN THE USER MANUAL



Camera	Name	Entrance & Exit AI LPR Bullet Camera	Entrance & Exit AI LPR Pro Dome Camera	
	Appearance		Minigh	
	Model	MS-C2964-RFLPC (2MP)	MS-C2972-RFLPC (2MP)	
	Image Sensor	1/2.8" Progressive Scan CMOS		
	Min. Illumination	Color: 0.005Lux@F1.4 B/W: OLux with IR on		
	WDR	140dB Super WDR		
	Shutter Time	1/100000s~1s		
	Day/Night Mode	Day/Night/Auto/Customize/Schedule		
	S/N	>55dB		
Lens	Lens	Motorized 2.7~13.5mm@F1.4		
	Field of View	H111°~H34°/D130°~D39°/V60°~V19°	H115°~H34°/D135°~D39°/V62°~V19°	
Lens	Mount	Ф14		
	Focus Control	Auto/Manual		
	Max. Vehicle Speed	200km/h		
	Recognition Accuracy	>98%		
	Coverage	Support simultaneous detection of 4 regions		
Entrance & Exit	Country/Region Supported	More than 80 countries and regions		
Management	Illumination Distance	Up to 20m		
	Attributes Identification	Plate Color, Vehicle Type, Vehicle Color, Vehicle Brand, No-plate Vehicle Capture		
	White/Black List	Up to 1000 records inside the camera		
	LPR Smart Search	Support		
	Ethernet	1*RJ45 10M/100M Ethernet Port		
Interface	Audio I/O	1/1 (Multi-interface Version)	Built-in Microphone and 1 Audio Output interface	
	Alarm I/O	1/1 (Multi-interface Version)	1/1	
Video	Max. Image Resolution	1920x1080		
	Primary Stream	60Hz: 60fps@(1920x1080, 1280x960, 1280x720, 704x576) 50Hz: 50fps@(1920x1080, 1280x960, 1280x720, 704x576)		
	Secondary Stream	60Hz: 60fps@(704x576, 640x480, 640x360, 352x288, 320x240, 320x192, 320x180) 50Hz: 50fps@(704x576, 640x480, 640x360, 352x288, 320x240, 320x192, 320x180)		
	Tertiary Stream	60Hz: 30fps@(1920x1080, 1280x720, 704x576, 640x480, 640x360, 320x240, 320x192, 320x180) 50Hz: 25fps@(1920x1080, 1280x720, 704x576, 640x480, 640x360, 320x240, 320x192, 320x180)		
	Video Compression	H.265 ⁺ /H.265(HEVC)/H.264 ⁺ /H.264/MJPEG		

Entrance & Exit Management



Video	Video Bit Rate	16Kbps~16Mbps(CBR/VBR Adjustable)	
	Privacy Masking	Up to 28 areas(24 mask areas and 4 mosaic areas)	
	ROI	Up to 8 areas	
	Image Setting	Brightness/Contrast/Saturation/Sharpness	
Network	Network Storage	NAS(Support NFS, SMB/CIFS), ANR	
	Protocol	IPv4/IPv6, ARP, TCP, UDP, RTCP, RTP, RTSP, RTMP, HTTP, HTTPS, DNS, DDNS, DHCP, FTP, NTP, SMTP, SNMP, UPnP, Bonjour, SIP, PPPoE, VLAN, 802.1x, QoS, IGMP, ICMP, SSL	
Audio	Audio Compression	G.711/AAC/G.722/G.726	
	Audio Sampling Rate	8/16/32/44.1/48KHz	
	Audio Bit Rate	16~256kbps	
	Two-way Audio	Support	
System	System Compatibility	API, HTTP, TCP, ONVIF Profile G & Q & S & T	
	Storage	microSD/SDHC/SDXC Card Local Storage, up to 256G	
	Advanced Function	BLC, HLC, 2D DNR, 3D DNR, Defog, AWB, EIS, IP Address Filtering, AGC, Anti-flicker, Corridor Mode, Deblur, Watermark	
	SIP/VoIP Support	Yes, Voice & Video-over-IP	
	Event Trigger	Black/White List, Motion Detection, Network Disconnection, External Input, Audio Alarm, etc.	
	Event Action	FTP Upload, SMTP Upload, SD Card Record, External Output, SIP Phone, HTTP Notification, etc.	
General	Working Temperature	-40℃~60℃	
	Working Humidity	0~95%(Non-condensing)	
	Power Supply	PoE (802.3af) / DC 12V±10%	
	Power Consumption	7W MAX 9W MAX (With IR on)	8W MAX 10W MAX (With IR on)
	Weather Proof	Up to IP67-rated for Weather-resistant Performance	
	Housing	Vandal-proof IK10-rated Metal Housing	
	Weight	825g	1100g
	Dimensions	Ф76mmX239.5mm	Ф143mmX108.4mm
	Warranty	3/5 Years	



Camera	Name	Entrance & Exit Supplement Light AI LPR Pro Bullet Plus Camera		
	Appearance			
	Model	MS-C2966-RFLWPC /W (2MP)	MS-C2966-RFLWPC /R (2MP)	
	Image Sensor	1/2.8" Progressive Scan CMOS		
	Min. Illumination	Color: 0.005Lux@F1.4 B/W: 0Lux with IR on		
	WDR	140dB Super WDR		
	Shutter Time	1/100000s~1s		
	Day/Night Mode	Day/Night/Auto/Customize/Schedule		
	S/N	>55dB		
	Lens	Motorized 2.7~13.5mm@F1.4		
	Field of View	H113°~H33°/D130°~D38°/V60°~V18°		
Lens	Mount	Ф14		
	Focus Control	Auto/Manual		
	Max. Vehicle Speed	200km/h		
	Recognition Accuracy	>98%		
	Coverage	Support simultaneous detection of 4 regions		
Entrance & Exit	Country/Region Supported	More than 80 countries and regions		
Management	Illumination Distance	Up to 20m		
	Attributes Identification	Plate Color, Vehicle Type, Vehicle Color, Vehicle Brand, No-plate Vehicle Capture		
	White/Black List	Up to 1000 records inside the camera		
	LPR Smart Search	Support		
	Supplement Light	White LED Light	IR LED Light	
Illuminator	Light Bead	6 (For White LED Light)	9 (For IR LED Light)	
	Light Control	Auto/Always On/Off/Customize		
	Ethernet	1*RJ45 10M/100M Ethernet Port		
Interface	Audio I/O	1/1		
interrace	Alarm I/O	1/1		
	Wiegand	Standard V	Standard Wiegand 26-bit	
Video	Max. Image Resolution	1920x1080		
	Primary Stream	60Hz: 60fps@(1920x1080, 1280x960, 1280x720, 704x576) 50Hz: 50fps@(1920x1080, 1280x960, 1280x720, 704x576)		



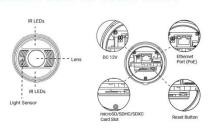
Video	Secondary Stream	60Hz: 60fps@(704x576, 640x480, 640x360, 352x288, 320x240, 320x192, 320x180) 50Hz: 50fps@(704x576, 640x480, 640x360, 352x288, 320x240, 320x192, 320x180)		
	Tertiary Stream	60Hz: 30fps@(1920x1080, 1280x720, 704x576, 640x480, 640x360, 320x240, 320x192, 320x180) 50Hz: 25fps@(1920x1080, 1280x720, 704x576, 640x480, 640x360, 320x240, 320x192, 320x180)		
	Video Compression	H.265 ⁺ /H.265(HEVC)/H.264 ⁺ /H.264/MJPEG		
	Video Bit Rate	16Kbps~16Mbps(CBR/VBR Adjustable)		
	Privacy Masking	Up to 28 areas(24 mask areas and 4 mosaic areas)		
	ROI	Up to 8 areas		
	Image Setting	Brightness/Contrast/Saturation/Sharpness		
Network	Network Storage	NAS(Support NFS, SMB/CIFS), ANR		
	Protocol	IPv4/IPv6, ARP, TCP, UDP, RTCP, RTP, RTSP, RTMP, HTTP, HTTPS, DNS, DDNS, DHCP, FTP, NTP, SMTP, SNMP, UPnP, Bonjour, SIP, PPPoE, VLAN, 802.1x, QoS, IGMP, ICMP, SSL		
Audio	Audio Compression	G.711/AAC/G.722/G.726		
	Audio Sampling Rate	8/16/32/44.1/48KHz		
	Audio Bit Rate	16~256kbps		
	Two-way Audio	Support		
	System Compatibility	API, HTTP, TCP, Wiegand Protocol, ONVIF Profile G & Q & S & T		
	Storage	microSD/SDHC/SDXC Card Local Storage, up to 256G		
	Advanced Function	BLC, HLC, 2D DNR, 3D DNR, Defog, AWB, EIS, IP Address Filtering, AGC,		
System	CIDA/-ID Cooperat	Anti-flicker, Corridor Mode, Deblur, Watermark		
	SIP/VoIP Support	Yes, Voice & Video-over-IP		
	Event Trigger	Black/White List, Motion Detection, Network Disconnection, External Input, Audio Alarm, etc.		
	Event Action	FTP Upload, SMTP Upload, SD Card Record, External Output, SIP Phone, HTTP Notification, etc.		
	Working Temperature	-40°C~60°C		
	Working Humidity	0~95%(Non-condensing)		
	Power Supply	PoE (802.3at) / DC 12V±10%		
	Power Consumption	5W MAX 25W MAX (For White LED Light)	5W MAX 25W MAX (For IR LED Light)	
	Weather Proof	Up to IP67-rated for Weather-resistant Performance		
General	Housing	Vandal-proof IK10-rated Metal Housing (Without Supplement Light)		
	Surge Protection	4KV		
	Weight	1630g 2075g (With Supplement Light)		
	Dimensions	320mmX134mmX126mm		
	Warranty	320mmX134mmX231mm (With Supplement Light) 3/5 Years		
	Transfer	3/3 1	Caid	

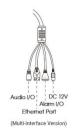
Entrance & Exit Management

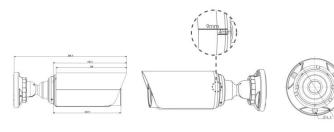


Structure Diagrams

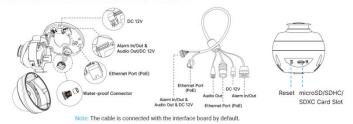
Entrance & Exit Al LPR Bullet Camera

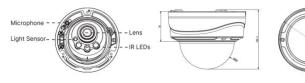




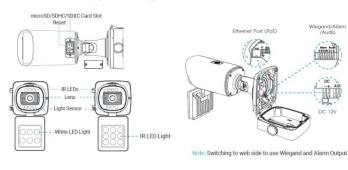


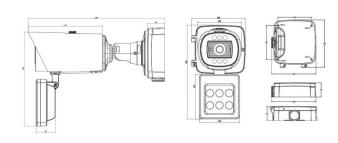
Entrance & Exit AI LPR Pro Dome Camera





Entrance & Exit Supplement Light AI LPR Pro Bullet Plus Camera





Accessories Support

Entrance & Exit AI LPR Bullet Camera

A01 Pole Mount

Weight: 720g Dimensions: 170*51.5*152.6mm



A03 External Corner Bracket

Weight: 900a Dimensions: 170*152.5*76.3mm



A63 Junction Box

Weight: 620g Dimensions: 134*126*40mm



Units: mm

Entrance & Exit AI LPR Pro Dome Camera

A01 Pole Mount

A75 Junction Box

Weight: 200g

Weight: 720g Dimensions: 170*51.5*152.6mm



A03 External Corner Bracket

A76 Pendant Mount

Weight: 620g

Weight: 900g Dimensions: 170*152.5*76.3mm

Dimensions: 136*L (Lis default as

300mm, also can be extended with A76-L)



A72 Wall Mount

Weight: 560g Dimensions: 240*160*136mm



For concealing where

a camera is pointed



A76-L Extension Lever

Weight: 315g Dimensions: 34*300mm



A78 Recessed Mount

Weight: 715g Dimensions: 256*256*94mm



Entrance & Exit Supplement Light AI LPR Pro Bullet Plus Camera

A62 Junction Box (Default)

Weiaht: 510g Dimensions: 134*126*40mm



A01 Pole Mount

Weight: 720g Dimensions: 170*51.5*152.6mm



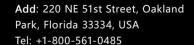
A03 External Corner Bracket

Weight: 900g Dimensions: 170*152.5*76.3mm



Milesight | www.milesight.com

Contact Us: sales@milesight.com support@milesight.com



Add: 925, Anyang SK V1 Center, LS-ro 116beon-gil, Dongan-gu, Anvang-si, Korea Tel: +82-31-990-7732



