The Brooklyn

A contemporary, square-arm design featuring back lugs and recessed arms, seamlessly complimenting the decor of any room. Fitted standard with our Advance comfort seats, Fine comfort backs and T4 (90mm high) timber legs*3.

The Brooklyn is hand crafted here in New Zealand using excellent quality materials. This design is available as a sofa bed using a high class bi-fold mechanism with a 120mm innerspring mattress.

Model features a 3 Seater Sofa with T4 Wenge timber legs, fitted with Advance foam cushion seats and Fine foam fitted backs.



YOU CHOOSE.

Our fully customisable Grand range, lets you choose the perfect combination; from frames and feet, to foams and fabric.

FEATURING

- · A solid frame made from New Zealand kiln dried and engineered, sustainable timbers.
- · Our supreme elastic webbing for excellent support and comfort.
- · Select the perfect size and shape for your space, even convert to a sofa bed.
- · Choose from our wide range of seat and back cushion fills.
- · Choose timber legs, available in Wenge, Natural, Rimu, Walnut, Whitewash, Greywash.
- · Choose metal legs, available in Chrome, Matt black, Gunmetal.
- · Our extensive customisation options mean anything is possible.



HOW IT WORKS



Select your configuration and size

STEP 1



STEP 2



Select your fabric



Add

STEP 3

Arm covers

Joining mechanisms

And many more

Scatters

Bolsters

Ottomans



accessories



Customise your order

STEP 4

Upgrade seats and backs Select legs and stains Change dimensions Convert to a sofa bed Fabric protection

And many more

THE BROOKLYN / DIMENSIONS

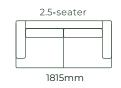


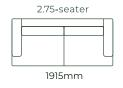
SOFAS ALL SOFA SIZES AVAILABLE WITH NO ARM, ONE ARM OR TWO ARMS



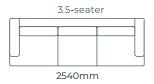






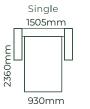


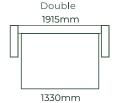


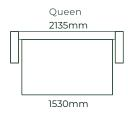




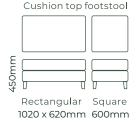
SOFA BEDS SUITABLE FOR CORNER SETTINGS TOO*5

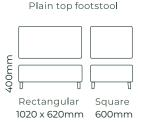






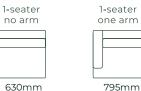
ACCESSORIES

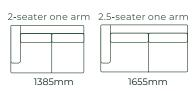




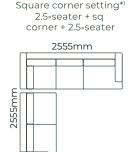




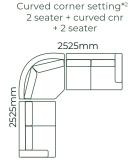


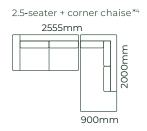


EXAMPLE SETTINGS WITH MANY OTHER CONFIGURATIONS AVAILABLE



TIMBER LEG STAINS


















METAL LEG COLOUR





Due to the nature of foam and fabric all furniture dimensions could be +/- 20mm.

- *1. In a square corner setting the corner piece is always 'built on' to the smaller piece as standard, but can be purchased separate.
- *2. In a curved corner setting, the corner piece is freestanding.
- *3. Legs are Wenge as standard, but please refer to your retailer.
- *4. Chaise cushion width is always made to match adjoining piece.
- *5. Sofa beds have 270mm deep front borders. We use T47 or T27 legs (70mm).

WARRANTY:

Timber frame: 15-years Back inners: 2-years Seat webbing: 10-years Sofa bed mech: 1-year Seat foam: 10-years Fabric: Refer to supplier