# PRODUCT INFORMATION PACKET



Model No: DL1036 Catalog No: DL1036

1/3 HP Fan & Blower Motor, 1075 RPM, 3 Speed, 115 Volts, 48 Frame, OAO

**Direct Drive Motors** 





Regal and Century are trademarks of Regal Beloit Corporation or one of its affiliated companies.

©2020 Regal Beloit Corporation, All Rights Reserved. MC017097E



## Nameplate Specifications


Output HP	1/3 Hp	Output KW	0.25 kW	
Frequency	60 Hz	Voltage	115 V	
Current	5.4 A	Speed	1075 rpm	
Service Factor	1	Phase	1	
Duty	Air Over	Insulation Class	В	
Frame	48	Enclosure	Open Enclosed	
Thermal Protection	Automatic	Ambient Temperature	40 °C	
UL	Recognized	CSA	Υ	
CE	N			

## **Technical Specifications**

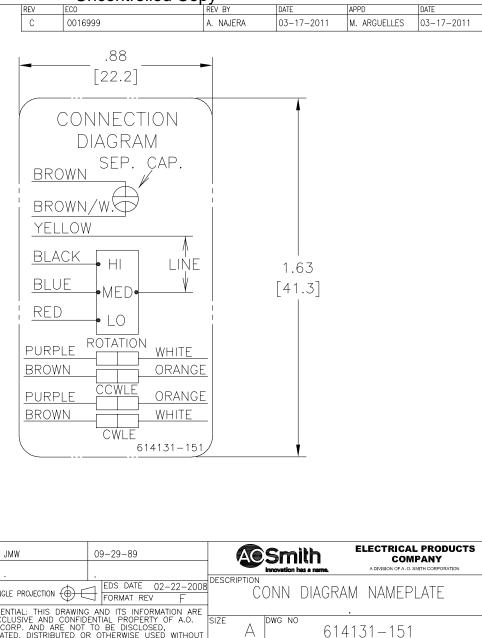
Electrical Type	Permanent Split Capacitor	Starting Method	Across The Line
Poles	6	Rotation	Reversible
Mounting	Resilient Rings	Motor Orientation	Horizontal
Drive End Bearing	Sleeve	Opp Drive End Bearing	Sleeve
Frame Material	Rolled Steel	Shaft Type	Flat
Overall Length	9.49 in	Frame Length	3.88 in
Shaft Diameter	0.500 in	Shaft Extension	4.5 in
Outline Drawing	DL1036-S01	Connection Drawing	614131-151

This is an uncontrolled document once printed or downloaded and is subject to change without notice. Date Created:22/09/2020

Uncontrolled Copy



**Uncontrolled Copy** 



SCALE NONE

#### NOTES:

- 1. FOR USE WITH 614129 NAMEPLATE BLANK
- 2. - — INDICATES DIMENSIONAL LIMITS.
- 3. DIE TO BE MADE FROM MASTER SUPPLIED BY A.O. SMITH CORP.
- 4. DIE MUST PRODUCE A LEGIBLE IMPRESSION.

GEOMETRIC CHARACTERISTICS & SYMBOLS // FLATNESS - STRAIGHTNESS

∠ ANGULARITY PERPENDICULARITY (SQUARENESS)

// PARALLELISM

O ROUNDNESS (CIRCULARITY)

CYLINDRICITY

PROFILE OF ANY SURFACE

PROFILE OF ANY LINE

# RUNOUT TRUE POSITION © CONCENTRICITY

SYMMETRY

UNLESS OTHERWISE SPECIFIED DIM. TOLERANCES ARE AS FOLLOWS: DIM. IOLEKANCES ARE AS FOLLOWS:

X XXX XXXX XXXX
INCH ±.1 ±.02 ±.005 ±.0005
mm ±0.5 ±0.13 ±0.013

ANG. ±.50 DEG
REMOVE BURRS & BREAK SHARP EDGES:
INCH .003-.015 mm 0.1-0.4

CORNER FILLETS TO:
INCH .020 mm 0.5

MACHINE SURFACES:
INCH .125 cmm 3.22 INCH 125/ mm 3.2/

METRIC DIMS. SHOWN IN [BRACKETS]

DR BY:

APPD: THIRD ANGLE PROJECTION CONFIDENTIAL: THIS DRAWING AND ITS INFORMATION ARE THE EXCLUSIVE AND CONFIDENTIAL PROPERTY OF A.O. SMITH CORP. AND ARE NOT TO BE DISCLOSED, DUPLICATED, DISTRIBUTED OR OTHERWISE USED WITHOUT THE WRITTEN CONSENT OF A.O. SMITH CORP. -ALL RIGHTS RESERVED. ASME Y14.5M 1994

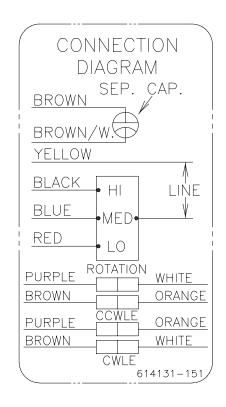
SHEET 1

**Uncontrolled Copy** 

REVISION:	ECO	REVISADO POR:	FECHA:	APROBADO POR:	FECHA:
С	0016999	A. NAJERA	03-17-2011	M. ARGUELLES	03-17-2011

#### NOTAS:

- 1. PARA USAR CON LA PLACA DE DATOS BLANCA 614129
- 2. -- INDICA LOS LIMITES DIMENSIONALES.
- 3. EL DADO ES HECHO A
  PARTIR DEL ABASTECIMIENTO
  MAESTRO POR A.O. SMITH
  CORP.
- 4. EL DADO TIENE QUE SER FABRICADO CON UNA IMPRESION LEGIBLE.



A MENOS QUE SE ESPECIFIQUE DE OTRA MANERA, LAS TOLERANCIAS DE LAS DIMS; SON LAS SIGUIENTES: XXX XXXX XXXX PULG ±.1 ±.02 ±.005 ±.0005 mm ±0.5 ±0.13 ±0.013 ANG. ±.50 GRADOS ELIMINAR REBABAS Y ORILLAS FILOSAS DEL BORDE. PULG .003 –.015 mm 0.1 – 0.4 FILETEAR ESQUINA: PULG .020 mm 0.5 MAQUINAR SUPERFICIES PULG .125 mm 3.22 CARACTERISTICAS DE GEOMETRIA Y SIMBOLOS Z PLANICIDAD — RECTITUD ANGULARIDAD DIBUJADO POR: JMW **ELECTRICAL PRODUCTS Smith** 09-29-89 COMPANY APROBADO POR: A DIVISION OF A. O. SMITH CORPORATION DESCRIPCION: FECHA EDS: 02-22-2008 FECHA EUS: UZ-TERCER ANGULO CONN DIAGRAM NAMEPLATE O REDONDEZ (CIRCULARIDAD) A CILINDRICIDAD DE PROYECCION PERFIL DE CUALQUIER SUPERFICIE

PERFIL DE CUALQUIER LINEA CONFIDENCIAL: ESTE DIBUJO Y SU INFORMACION
SON PROPIEDAD DE USO EXCLUSIVO Y CONFIDENCIAL DE TAMAÑO:
A.O.SMITH CORP. Y NO DEBERAN SER REVELADOS,
DUPLICADOS, DISTRIBUIDOS O USARSE DE OTRA MANERA
SIN EL CONSENTIMIENTO ESCRITO DE A.O. SMITH CORP.
-TODOS LOS DERECHOS RESERVADOS.ASME Y14.5M 1994 NUMERO DE DIBUJO: VARIACION
POSICION REAL
CONCENTRICIDAD 614131-151 ESCALA:NONE HOJA: 1 DIMS METRICAS MOSTRADAS [PARENTESIS SIMETRIA

**Uncontrolled Copy** 版本 日期 批准 日期 С 0016999 03-17-2011 03-17-2011 A. NAJERA M. ARGUELLES CONNECTION DIAGRAM SEP. CAP. BROWN BROWN/W. YELLOW BLACK LINE BLUE RED LO ROTATION PURPLE WHITE ORANGE BROWN CCWLE PURPLE ORANGE BROWN WHITE CŴLE 614131-151 绘图: 除另有注明 **ELECTRICAL PRODUCTS Smith** JMW 09-29-89 尺寸公差如下: COMPANY 批准: A DIVISION OF A. O. SMITH CORPORATION 图纸格式发布日期 02-22-2008 名称 图纸格式版本 CONN DIAGRAM NAMEPLATE 第三角投影 机密:本图纸及相关信息所有权归A. O. SMITH公司所有。 未经A. O. SMITH公司书面授权,不得泄露、复制、传播或作 表面粗糙度 А 614131 - 151◆ 位置度 回轴度 二 对称度 英制 125 米制 3.2 其他用途。-版权所有

米制尺寸显示在[]

NONE

ASME Y14.5M 1994

页号 1