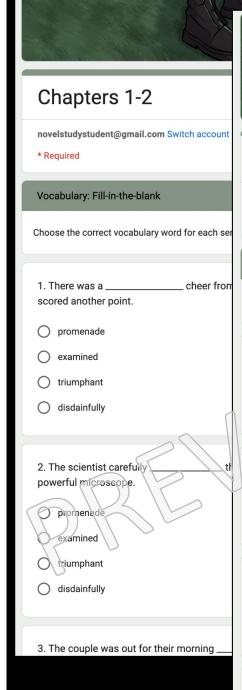
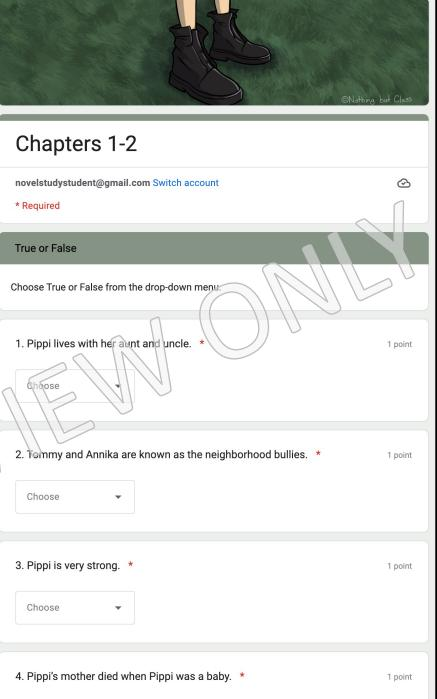


Make your novel study easy and automatic! These paperless Comprehension and Vocabulary checks are perfect for distance learning OR classroom learning.

## So easy for teacher and student use!





- Simple to use through Google Forms
- Send your students a link for every chunk of reading
- Students complete the assignments on computers or tablets
- Assignments include selfgrading questions for instant data, along with written response questions that will need to be manually graded.
- Easy grading all done on your computer
- Completely paperless!

### **NO PREP NEEDED:**

- Vocabulary Focus
  - ✓ 4 vocabulary words chosen for you for every 1-2 chapters
  - ✓ Complete, printable Vocabulary List comes with and without definitions
  - ✓ Students interact with these words on the Google Forms assignments
- All Answer keys included

#### STUDENT CHAPTER PACKET ANSWER KEY

1: PIPPI MOVES INTO VILLA VILLEKULLA

2: PIPPI IS A THINGFINDER AND GETS INTO A FIGHT

#### Quickwrite: Answers will vary.

- Vocabulary:

  I. triumphant
- triumphan
   examined
- 3. promenade
- 4. disdainfully

#### True or Falsé:

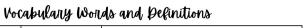
- I. F
- 2. F
- 3. T 4. T
- 5. T

Character Analysis: Pippi lost her mother when she was only a baby. Her father was once a sea captain, but he was blown overboard in a storm. Pippi now lives by herself in Villa Villekulla with only her pet monkey and horse.

#### Comprehension and Analysis:

- I. Pippi is a very rambunctious, spirited, and adventurous child. She doesn't live with her mother or father or any other adult. In fact, she does mostly whatever she wants and doesn't even go to school. She lives by herself because her mother died when she was only a baby, and her father was lost at sea.
- 2. Tommy and Annika love being neighbors with Pippi, because she is fun and makes things so exciting. They're fascinated by her and accept her just as she is. On page 24, the text reads, "'Wake up, Tommy,' [Annika] cried, pulling him by the arm. 'Wake up and let's go and see that funny girl with the big shoes."
- 3. Willie is being taunted by a group of 5 boys, who are chasing him around and hitting him. Pippi goes right up to the group of mean boys and calmly tells them they shouldn't mess with Willie. The boys begin to taunt her instead, but then, Pippi shows off her strength by lifting the boys and throwing them around.

Beyond: Answers will vary.



	Chapters	Page #	Word	Definition
	I: Pippi Moves into Villa Villekulla 2: Pippi is a Thingfinder and Gets into a Fight	15	promenade	leisurely walk
		30	examined	inspected
		30	triumphant	victorious
		35	disdainfully	scornfully; ir a superior way
	3: Pippi Plays Tag with Some Policemen 4: Pippi Goes to School	40	haughtily	proudly; arrogantly
		44	reproachfully	in a disapproving way
		51	heediess	showing a reckless lack of care
		52	contritely	remorsefully
	5: Pippi Sits on the Gate and Climbs a Tree 6: Pippi Arranges a Picric	63	crestfallen	disappointed
		66	bewildered	baffled and taken aback
		76	nimbly	lightly, easily, and gracefully
		78	radiant	brilliant; gorgeous
	7: Pippi Goes 10 the Circus 8: Pippi Enter ains Two Burglars	100	impudent	cheeky; disrespectful
		100	heartily	enthusiastically
		101	humiliating	embarrassing
		105	craftily	in a cunning way
	9: Pippi Goes to a Coffee Party 10: Pippi Acts as a Lifesaver	116	grudgingly	resentfully
		121	uttered	spoke
		136	despair	hopelessness
		142	hoarse	rough; croaky
	II: Pippi Celebrates Her Birthday	151	objection	protest
		155	consoled	comforted
		159	enchanted	charmed; delighted
		160	billowed	puffed up and out

Pippi Longstocking by Astrid Lindgren Page numbers are from 1997 Puffin Books edition

©2022 Nothing but Class

# New to digital learning? Don't worry. Easy instructions are included. If you have more questions, feel free to reach out!

#### INSTRUCTIONS FOR google forms COMPREHENSION & VOCABULARY CHECKS

- 1. To get started, you will need to have access to the Internet and a Google account (which is free). In order to share the resources out with your students, your students will either need their own Google accounts with accompanying e-mail addresses OR you will need to have Google Classroom. Before moving on, be sure you are signed into the Google account that you want the resources to transfer into.
- 2. Then, click on each of the yellow link buttons below. Notice there are multiple buttons, one for each chapter or chunk of reading. When you click each button, a window will pop up that says, "Would you like to make a copy of --?" Click "Make a copy." Do this once for each button.

Chapters II-12

Chapters 13-15

Chapters 1-2

Chapter 3

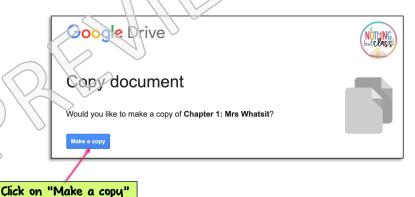
Chapter 4

Chapters 5-6

Chapter 7

Chapter 8

Chapters 9-10



 At this point, you should have a copy of each chapter or chapter chunk saved into your Google™ Drive.

## Why do it digital?

- ✓ Works for distance learning. Students can access from home OR school.
- ✓ Teachers and students can easily send this back and forth using Google Drive or Google Classroom!
- ✓ Easy grading, all on your computer
- ✓ No paper or pencil
- ✓ No wasting ink
- ✓ Incorporate technology
- High student engagement
- Renewed student interest
- ✓ College readiness

your purchase only includes the Google Forms.
Printable Comprehension and Vocabulary checks are available separately.