

TABLE OF CONTENTS

Student Reference Bookmarks (two-sided)	3-
Vocabulary List with definitions (4 page numbers)	5
Vocabulary List with definitions (4 NO page numbers) This version is provided for you in case you have a different edition than the one used to write this novel study.	6
Vocabulary List without definitions (4 page numbers)	7
Vocabulary List without definitions (4 NO page numbers) *This version is provided for you in case you have a different edition than the one used to write this novel study.	(

Table of Contents: Student Chapter Packet

Student Chapter Packet with answer key

Table of Contents: Vocabulary Packet

Vocabulary Packet with answer key

Resource

Terms of Use, You May Like... 4 Artist Credit

 \rightarrow

Pages

25-43

44-46



Jollow Me FOR MORE RESOURCES LIKE THIS!

Don't forget to leave a rating for TpT credits!

A Closer Look

Table of Contents for easy navigation and organization

g-but-Class

Instructions

for Digital Version/Google™ Drive File

- You will need Internet access and a Google™ account (which is free).
- 2. Click on the link below. You will be prompted to make a copy of a Google™ document called "Digital Version Ramona Quimby, Age 8.* Click on the blue button that says "Make a Copy." That copy will be soved to your Google™ Drive. (All of the screenshots below are examples only. The text may differ, but it will look otherwise the same.)



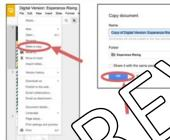
Note: If you have Google™ Drive accounts with multiple email addresses, make sure you take note which email address is selected in the top right corner of the screen, so you can easily find the document in the future.

3. If you completed Step 2 correctly, the document called "Digital Version: Ramona Quimby, Age 8," just transferred to your Google account. It will contain the novel study in its entirety. This includes the unit map, tables of contents, student pages, answer keys, and everything else. You will notice that the novel study has blue text boxes already placed everywhere that students will need to type.

MAKE ANOTHER COPY of this document "Digital Version: Rannona Quimby, Age 8," by going to File>Make a copy, A window will pop up that says "Copy document." Rename it as you wish, and then click OK.

You will customize this additional copy in whatever ways you want, according to your students' needs.







5. If you need to, make additional copies (as out in Step 3). For example, maybe you want to separate all of the students assignments from the tests, so that it ents can't see the tests before testing day. Or, perhaps you want to separate the student chapter pages from the activity pages, for the sake of organization. Make as many customized copies as you need to. Just be sure to name all of your customized copies according to what they are, so it is not confusing when it comes time to share the documents with your students.

@2018 Nothing but I

6. Once you're ready, share the documents with your students as needed. Students will need their own Google™ accounts. To share, open the document you want to share in your Google™ Drive. Then, click on the blue button in the upper right corner that says "Share."



Note: Sharing with students could also be done through Google™ Classroom.

Next, you will be prompted to enter the students' e-mail addresses. Be sure to mark your shared document as "Can View," which is a drop down menu on the right-hand de of where you type the e-mail addresses. "Can Edit" will likely be the default selection, so you will need to change it



Students will need on a copies see they can't edit your documents. Their own copies will then get saved into their google wes. In open they occument has shared with them in Google prive. Students will need to click the links in their e-mails, which copy in the corner has shared with them in Google prive. Students will need to click on "File," and then the copy in the corner in



A box will pop up like the one below. Students can change the name of their copied documents to something of your choosing, so that it is not confusing when they share their document back with you. After they hit OK, the document will be saved into their own Google[™] Drives.



 Students will be able to access the students make to their files will be a

- 10. Students may share their won.
- Don't forget that you do have the definitely most handy if the white version (in this PDF).

Your purchase includes both the PAPER version and the GOOGLE™ version of this resource.

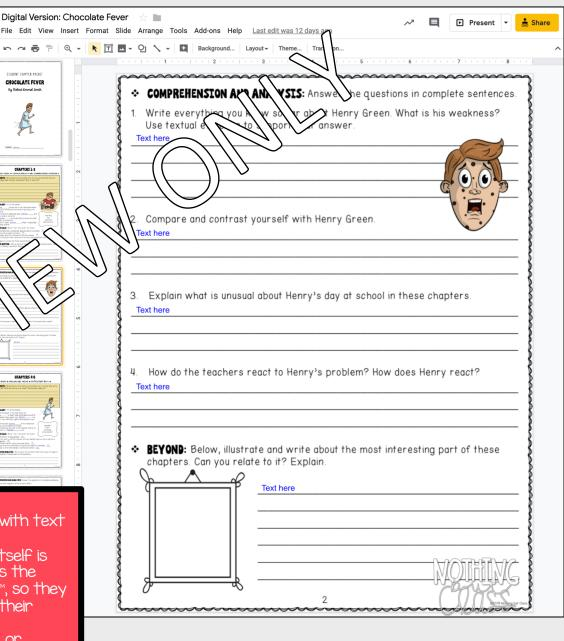
BONUS Paperless Version included!

- Compatible with Google™ Drive & Google™ Classroom
- Within this product are easy instructions for how to get started right away!

Why do it digital? No paper or pencil No wasting ink Students work directly in the file Incorporate technology Improve student writing High student engagement Renewed student interest Access anywhere College readiness Also printable Full color



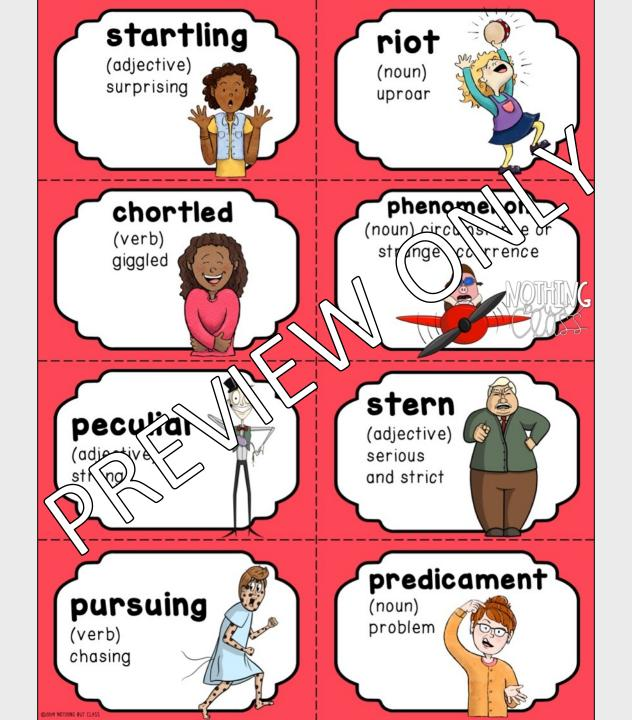
- Resource pages are available in "Google™ Slides" with text boxes, for students to type into.
- Please note that the text within the resource itself is not editable. This version simply offers students the opportunity to access the unit via Google Drive™, so they may type and draw directly onto the pages on their computers or tablets.
- Though the text is not editable, you may delete or reorganize the pages as needed.
- See sample screenshots on the right for a clear idea of what this looks like.



CHAPTERS 1-3

QUICKWRITE: Write about your favorite food. If you could eat that every single meal forever, would you? Why or why not?		
	NOTHING CONTRACTOR OF THE PROPERTY OF THE PROP	
	VOCABULARY: Fill in the blanks. A broke out in our class on then our teacher announced we would be the pg a	
2. 3.	made us jump in surplise startling	
*(12/1	The O FALL wark T for True and F for False. Mrs. imm. farber completely ignores Henry's problem Henry as three older brothers Henry hides all of his chocolate from his parents Henry's chocolate habit causes him to have stunted growth and bad teeth.	
ō. ❖	Henry goes to school but feels unwell all day OPINION WRITING: Who is more at fault for Henry's bad eating habits: Henry himself, or Henry's parents? Explain your thinking.	

*	COMPREHENSION AND ANALYSIS: Answer the questions in complete sentences.
1.	Write everything you know so far about Henry Green. What is his weakness? Use textual evidence to support your answer.
_	
_	
2.	Compare and contrast yourself with Henry Green.
_	
_	
3.	Explain what is unusual about Henry's day at chool in chapters.
_	
4.	How do the teachers act He sproblem? How does Henry react?
_	
_	
**	Berow, illustrate and write about the most interesting part of these napte. Can you relate to it? Explain.
/,	Maprelo. Can you relate to it! Explain.



ı
Vanilla

lame

CHOCOLATE FEVER

venenenenenenenenenenenenenenen

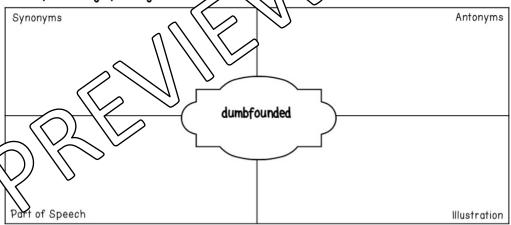
VOCABULARY REVIEW #2: CHAPTERS 7-12

declined	ricocheted	dumbfounded	glumly
mirth	subsided	din	keen

I. Using a dictionary, or your notes, complete the table below.

<u>Word</u>	<u>Definition</u>	<u>Illustration</u>
ricocheted		
dumbfounded		
mirth		
keen		

2. Complete the graphic organizer below for ew d in middle



3. Write a sentence containing the word <u>subsided</u> below. Then, illustrate your sentence.

220(7)
 VXVV