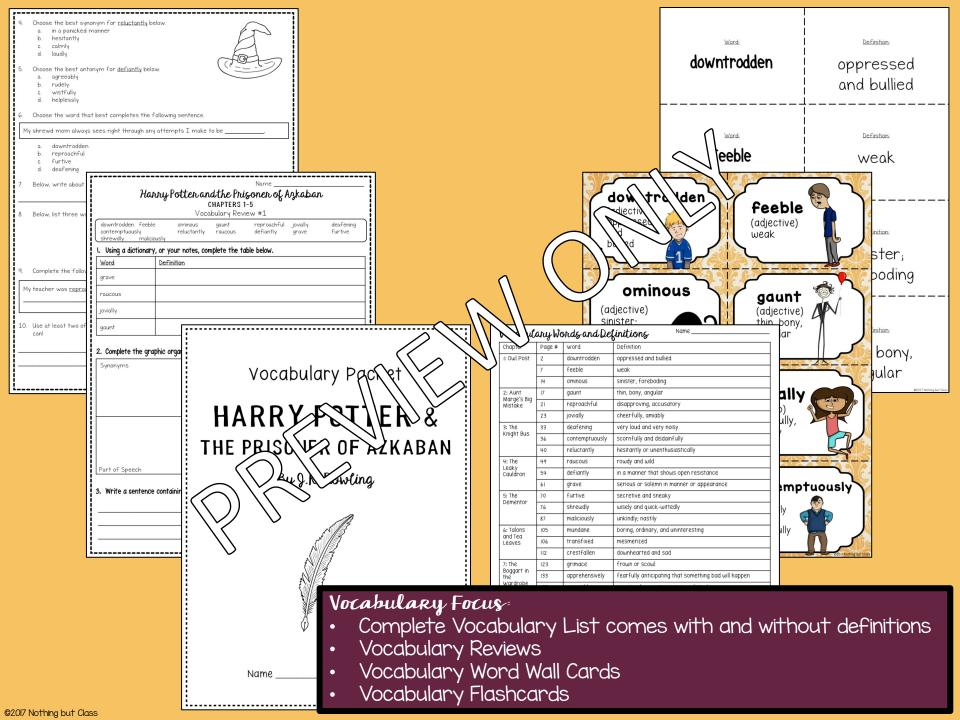
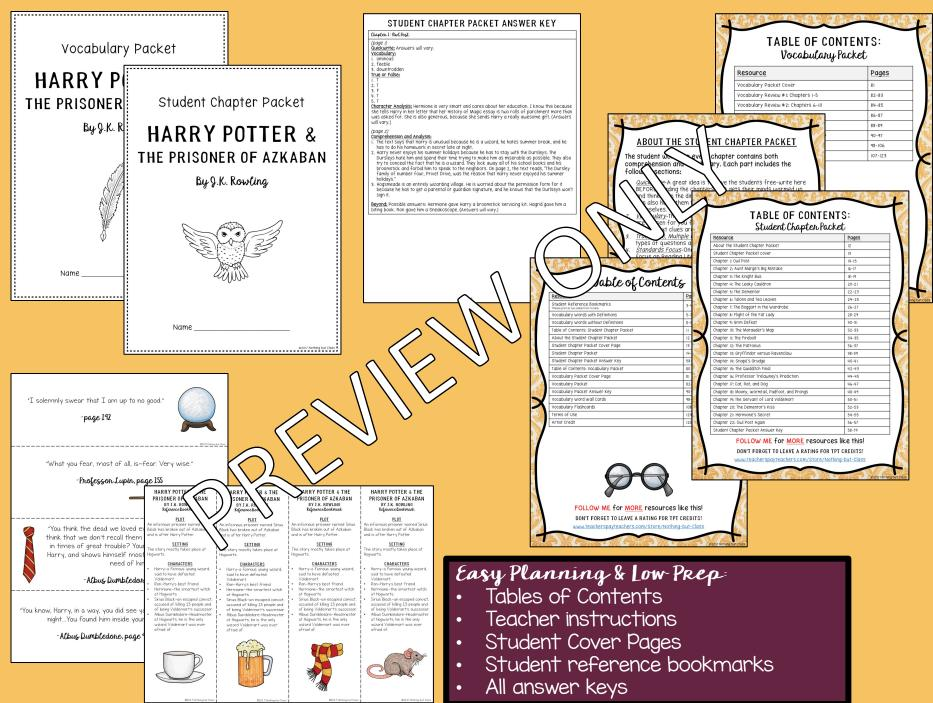
	,
Chapter 1: Owl Post	Comprehension and Analysis: Answer the questions in complete sentences.
Quickwrite: Think about your last birthday. How old did you turn? How did you celebrate? What gifts did you receive?	I. Explain why the text says, "Harry ws a highly unusual boy in many ways."
	2. Why bes Har new enjoy his summer holidays? Use textual evidence to su vort you answer.
❖ Vocabulary: Fill in the blanks.	10 30 (017)00 (113001)
I. The black clouds looming overhead seemed to be an sign for trouble	
ahead. 2. I felt so when I came down with the flu that I could hardly climb feeler	3. What is Hogsmeade? Why is Harry worried about the permission form
out of bed. 3. The team that we defeated looked and upset.	for it?
* Invertalize: Mark T for True and F for Fa	
 The Weasleys spent their winning on a lip to dyn Hagrid sends Harry a vicious cap The Dursleys give Harry old the lip of the lip of	→ Beyond: Below, draw a picture of one of Harry's birthday gifts. Then,
4. Harry's birthday gifts are row it by ils 5. Harry has to do all of his harry homework late at night	write about the gift. Be sure to write who gave him the gift.
Character Analysis: Re-read Homione's letter to Harry. What does her letter show about her as a character?	
Features student work for	r every chapter
Quickwrite-Writing promVocabulary-Focus on 3 (
 True/False, Sequencing, 8 	Multiple Choice questions.
Standards Focus QuestionsShort Answer Questions	
Beyond-Creative activiti	





Instructions

for Google Drive File

- 1. You will need Internet access and a Google™ account (which is free).
- 2. Click on the link below. You will be prompted to make a copy of a Google™ document called *Links to Harry Potter and the Sorcerer's Stone Novel Study Digital Version. *Click on the blue button that says *Make a Copy.* That copy will be saved to your Google™ Drive. (All of the screenshots below are examples only. The text may differ, but it will look otherwise the same.)

Harry Potter and the Sorcerer's Stone Novel Study Google™ Drive Version



Inside of that document, you will see seven links. Click on each of the links. Immediately after clicking each link, you will be prompted again to make a copy of that document. Every time you click a link for a new document, click the blue button that says "Make a copy" in order to transfer that document to your own Google" "Drive account. (Therefore, you will need to repeat this process seven times, once per link.)



Click each of the links and make copies.

Note: If you have Google™ Drive accounts with multiple email addresses, make ure take the white email address is selected in the top right corner of the screen, so you can east find it files the future.

- Go through each of your copied documents. Make any changes some of the student pages, or eliminate pages that you defend the student pages.
- Once you're ready, share the documents with y their own Google™ accounts. To share, open the click on the blue button in the upper right corne



eeded. Of course, students will need to re in your Google[™] Drive. Then,





©2016 Nothing but Oc

5. Next, you will be prompted to enter the students' e-mail addresses. Be sure to mark your shared document as "Can View," which is a drop down menu on the right-hand side of where you type the e-mail addresses. "Can Edit" will likely be the default selection, so you will need to change it.





A box will pop up like the one below. Students can change the name of their copied documents to something of your choosing, so that it is not confusing when they share their document back with you. After they hit OK, the document will be saved into their own Google™ Drives.



Students will rename their copied documents here.

- Students will be able to access the Changes that students make to their
- 8. Students may share their work
- Don't forget that you do n print out the Google Slides file as hard copies (such as book

Your purchase includes both the PAPER version and the GOOGLE™ version of this resource.

BONUS Paperless Version included!

- · Compatible with Google Drive & Google Classroom
- Within this product are easy instructions for how to get started right away!


Why do it digital?

- ✓ No paper or pencil
- ✓ No wasting ink
- ✓ Students work directly in the file
- ✓ Incorporate technology
- ✓ Improve student writing
- ✓ High student engagement
- ✓ Renewed student interest
- ✓ Access anywhere
- ✓ College readiness
- ✓ Also printable
- ✓ Full color



MORE about the GOOGLE version...

- Resource pages are available in "Google Slides" with text boxes, for students to type into.
- Please note that the resource itself is not editable. This version simply offers students the opportunity to access the pages via Google Drive, so they may type and draw directly onto the pages on their computers or tablets.
- Though the content itself is not editable, you may delete or reorganize the pages as needed.
- See sample screenshots on the right for a clear idea of what this looks like



-	Quickwrite: Think about your last birthday. How old did you turn? How did you celebrate? What gifts did you receive?
	Vocabulary: Fill in the blanks. The black clouds looming over desemble to be an ahead. I felt so down with the first that could hardly climb out of bed. The tean that le de sated looked and upset. The desemble of the could hardly climb out of bed. The tean that le de sated looked and upset. The desemble of the could hardly climb out of bed. The tean that le de sated looked and upset. The desemble of the could hardly climb out of bed. The desemble of the could hardly climb out of bed. The desemble of the could hardly climb out of bed. The desemble of the could hardly climb out of bed. The desemble of the could hardly climb out of bed. The desemble of the could hardly climb out of bed. The desemble of the could hardly climb out of bed. The desemble of the could hardly climb out of bed. The desemble of the could hardly climb out of bed. The desemble of the could hardly climb out of bed. The desemble of the could hardly climb out of bed. The desemble of the could hardly climb out of bed. The desemble of the could hardly climb out of bed. The desemble of the could hardly climb out of bed. The desemble of the could hardly climb out of bed. The desemble of the could hardly climb out of bed. The desemble of the could hardly climb out of bed. The desemble of the could hardly climb out of bed. The desemble of the could hardly climb out of bed. The desemble of the could hardly climb out of bed. The desemble of the could hardly climb out of bed. The desemble of the could hardly climb out of bed. The desemble of the could hardly climb out of bed. The desemble of the could hardly climb out of bed. The desemble of the could hardly climb out of bed. The desemble of the could hardly climb out of bed. The desemble of the could hardly climb out of bed. The desemble of the could hardly climb out of bed. The desemble of the could hardly climb out of bed. The desemble of the could hardly climb out of bed. The desemble of the could hardly climb out of bed. The desemble of the could hardly climb
→ 5.	Character Analysis: Re-read Hermione's letter to Harry. What does her letter show about her as a character?

Comprehension and Analysis: Answer the questions in complete sentences.
i. Explain why the text says, "Harry was a highly unusual boy in many ways."
2. Why does Harry never enjoy his summer holidays? We waence
to support your answer.
3. What is Hogsmeral What is Harry worried about the permission form for it?
Beyond: Below, draw a picture of one of Harry's birthday gifts. Then, write about the gift. Be sure to write who gave him the gift.
2 ©2017 Nothing but Class

