

SUBARU CROSSTREK 2018-2023 SUBARU CROSSTREK 2024 +

# CONGRATULATIONS FOR YOUR NEW LP AVENTURE HOOD LIGHT BRACKETS!


If you have any questions or need assistance during the installation please contact our team. You can find the infomation on the last page.




IN THE BOX


## **NECESSARY TOOLS**

- Ratchet
- 12mm Socket










## 2 INSTALL HOOD LIGHT BRACKETS OVER HOOD HINGE



# 3 USE FACTORY BOLT TO SECURE HOOD LIGHT BRACKET






### **INSTALLATION COMPLETE!**



SPECIAL TIP: WHEN INSTALLING YOUR FOG LIGHTS ONTO YOUR NEW HOOD LIGHT BRACKETS. USE THE PROVIDED HOLES TO HELP SECURE THE CABLE





#### **NOTES:**

\*\*Tighten all the bolts to the manufacturer's specifications with a Torque Wrench\*\*

Double check your work.

and be sure to tighten
the nuts with a torque wrench.

Products warnings: https://lpaventure.com/pages/products-warnings

Limited product warranty: https://lpaventure.com/pages/limited-prod-



You have completed the installation.
Thank you for your interest
in our products.

For all requests, information or assistance: Contact our team by phone at 1 (866) 562-1316

We are available Monday to Friday Between 8AM and 5PM (EST).

Or by email at: SALES@LPAVENTURE.COM WWW.LPAVENTURE.COM

NOW, ENJOY THE RIDE!