ShoreTel 212k IP Phone Quick Reference

PHONE OPERATION

Place Calls

Use the Speakerphone or a Headset

Use the Directory

Make a Conference Call

Use the Intercom

Redial and Check Missed Calls

Dial Paging Extension

Answer Calls

Divert a Call

Select a Ring Tone

Adjust Handset, Headset,

or Speakerphone Volume

Answer Call Waiting

Interact with Calls

Mute a Call

Place a Call On or Off Hold

Transfer a Call

Join Calls

Park Calls

Unpark Calls

Change Call Handling Mode

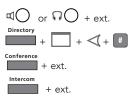
Log In and Out of Workgroups

Adjust the Display Contrast

VOICE MAIL

Log Into the Main Menu

Log In from Another Extension



number provided by administrator

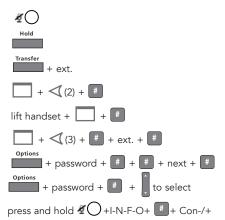
+ 4 + #

lift handset or \P or \P





select appropriate call key



+ password + # # # + ext. + password +

Note: For more information about voice mail features, please consult the Voice Mail Quick Reference.

OFFICE ANYWHERE CODES

* * + destination + # # Transfer a call Conference a call * * + destination + * *

Hold a call # # Hang up

* + (star code from below) Access other star codes

QUICK REFERENCE OF COMMON STAR CODES

Park a call

UnPark a call

Pick Up a Remote Extension Pick Up the Night Bell

Use the Intercom

Barge In

Silent Monitor

Toggle the Hunt Group Status

Whisper Page

Change CHM and Forwarding

Change Extension Assignment

Unassign Extension Assignment

Assign Extension to External Number

* 1 4

TROUBLESHOOTING

View Phone Information

Reboot Your Phone

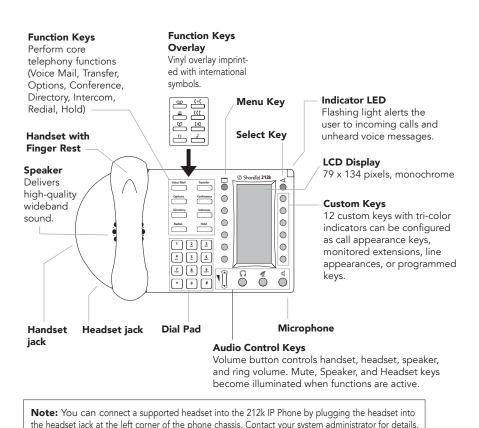
+ I-N-F-O +

∦ + R-E-S-E-T + #

Note: For additional details on the information contained in this Quick Reference card, please consult the 212k User Guide.



ShoreTel 212k IP Phone Quick Reference



GUIDE TO STATUS ICONS

ShoreTel IP 212k Idle Interface

11:53 am 02/02 Time and date **Bob Berryessa** User's name Note: Time, date silMon Intcm and user name scroll across upper two lines to display full name of phone, user's Call Handling Mode status, and **Workgroup Agent** status. barge spd501 park unpark spd502 Sample Custom **Key Labels** (These may spd503 page appear different on your phone.)

ShoreTel IP 212k Outbound Call

Front desk		Receiving party's name
Intcm	silMon	
barge		
park	spd501	
unpark	spd502	
page	spd503	

GUIDE TO LEDS

Your ShoreTel 212k IP phone also provides color cues to help you determine the operational status. Note that these patterns apply to ShoreTel 6.1 (build 11.15.2603.0) and higher.

- Steady Green in use by you
- Blinking Green (Slow blink: 1s on/1s off) incoming call
- Dinking Orange (Fast blink: .25s on/.25s off) on hold or call parked
- O Steady Orange extension's call handling mode set to Do Not Disturb
- Steady Red in use by other party (applies to BCA and Extension Monitor)

