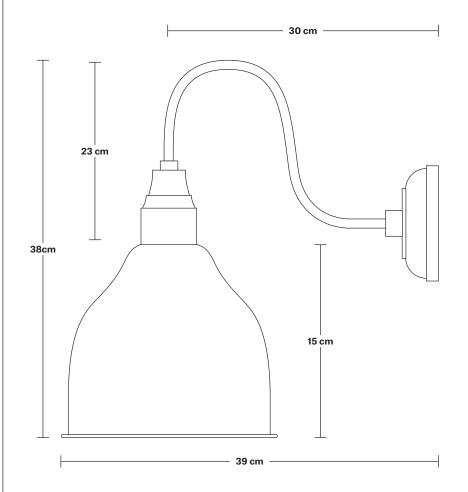
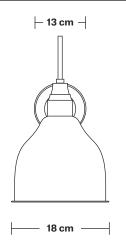
Swan Neck Cone Wall Light - 7 Inch

Product Code: SN-CWL7

H: 38 cm x W: 18 cm x D: 39 cm







SPECIFICATIONS

INFORMATION

DIMENSIONS

We meet all UK and EU lighting and safety regulations.

Our products are hand finished to ensure an authentic vintage look and therefore the may vary slightly from those shown in the images.

Bulb required: Standard screw (E27) fitting, max 40W.

Shade weight: 0.35 kg | Holder weight: 0.6 kg

Maximum weight: 0.95 kg

Finishes: Brass and Pewter.

Ready to be installed, installation required.

Wall mount screws not included.

Holders available: Brass and Pewter.

Shade Diameter: 18 cm / 7"

Shade Height (no holder): $15~\text{cm} / 6.1^{\prime\prime}$

Holder Diameter: 6 cm / 2.3"

Holder Height: 25 cm / 10"

Wall Rose Diameter: 13 cm / 5.1"

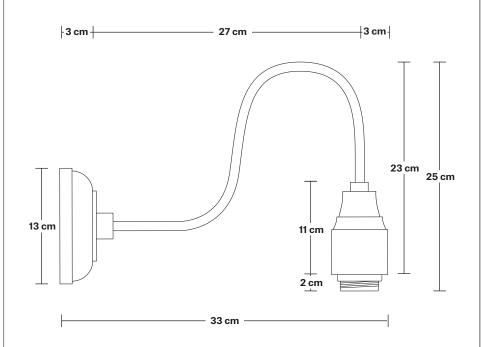
Wall Rose Height: 3 cm / 1.2"

INDUSTVILLE

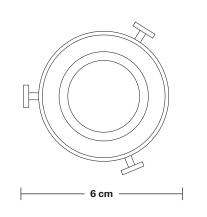
Swan Neck Wall Holder

Product Code: SN-WL

H: 25 cm x W: 13 cm x D: 33 cm







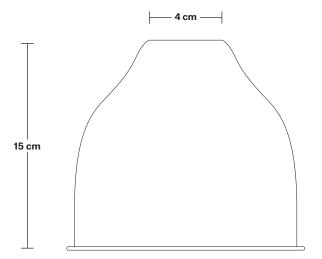
SPECIFICATIONS INFORMATION DIMENSIONS We meet all UK and EU lighting and Holder Diameter: 6 cm / 2.3" Finishes: Brass and Pewter. safety regulations. Ready to be installed, installation required. Holder Height: 25 cm / 10" Our products are hand finished to ensure an authentic vintage look and therefore the may Wall mount screws not included. Projection: 23 cm / 9.1" vary slightly from those shown in the images. Wall mount rose: Brass and Pewter. Ceiling Rose Diameter: 13 cm / 5.1" Bulb required: Standard screw (E27) fitting, max 40W. Ceiling Rose Depth: 3 cm / 1.2" Weight: 0.6 kg

INDUSTVILLE

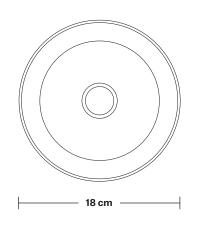
Cone Shade - 7 Inch - Shade Only

Product Code: C7-SO

H: 15 cm x W: 18 cm x D: 18 cm







SPECIFICATIONS	INFORMATION	DIMENSIONS
We meet all UK and EU lighting and	Finishes: Brass, Pewter and Copper.	Shade Diameter: 18 cm / 7"
safety regulations.	Ready to be installed, installation required.	Shade Height (no holder): 15 cm / 6.1
Our products are hand finished to ensure an authentic vintage look and therefore the may vary slightly from those shown in the images.	Wall mount screws not included.	_
Bulb required: Standard screw (E27) fitting, max 40W.	_	
Shade weight: 0.35 kg	_	

INDUSTVILLE

Cone - 7 Inch - Brass

Shade Only	
Cone - 7 Inch - Brass - Shade Only	C7-B-SO
Brooklyn Cone Pendant - 7 Inch - Brass	
Brooklyn Cone Pendant - 7 Inch - Brass - Brass Holder	BR-CP7-B-BH
Brooklyn Cone Pendant - 7 Inch - Brass - Pewter Holder	BR-CP7-B-PH
Brooklyn Cone Flush Mount - 7 Inch - Brass	
Brooklyn Cone Flush Mount - 7 Inch - Brass - Brass Holder	BR-CFM7-B-BH
Brooklyn Cone Flush Mount - 7 Inch - Brass - Pewter Holder	BR-CFM7-B-PH
Brooklyn Cone Wall Light - 7 Inch - Brass Brooklyn Cone Wall Light - 7 Inch - Brass - Brass Holder	BR-CWL7-B-BH
Brooklyn Cone Wall Light - 7 Inch - Brass - Pewter Holder	BR-CWL7-B-PI
Swan Neck Cone Wall Light - 7 Inch - Brass	
Swan Neck Cone Wall Light - 7 Inch - Brass - Brass Holder	SN-CWL7-B-Bł
Sleek Cone Pendant - 7 Inch - Brass	
Sleek Cone Pendant - 7 Inch - Brass - Brass Holder	SL-CP7-B-BH
Sleek Cone Pendant - 7 Inch - Brass - Pewter Holder	SL-CP7-B-PH