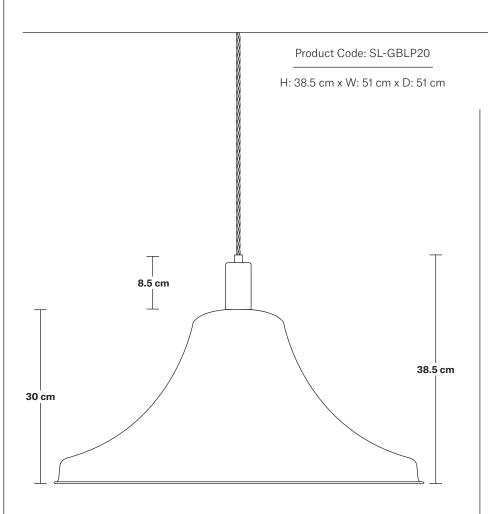
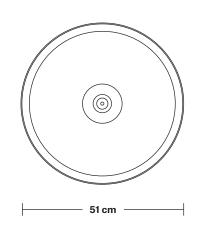
Sleek Giant Bell Pendant - 20 Inch







SPECIFICATIONS INFORMATION

We meet all UK and EU lighting and safety regulations.

Our products are hand finished to ensure an authentic vintage look and therefore the may vary slightly from those shown in the images.

Bulb required: Standard screw (E27) fitting, max 40W.

Shade weight: 1.8 kg | Holder weight: 0.2 kg

Maximum weight: 2.0 kg

Finishes: Brass and Pewter.

Ready to be installed, installation required.

Wall mount screws not included.

Holders available: Brass, Pewter and Copper.

Flex: 1m Black Round Plastic Flex.

Chain flex: 1m Black Round plastic and 1m Chain.

Ceiling rose: Brass Pewter and Copper.

Shade Diameter: 51 cm / 20"

Shade Height (no holder): 30 cm / 11.8"

DIMENSIONS

Holder Diameter: 4 cm / 1.6"

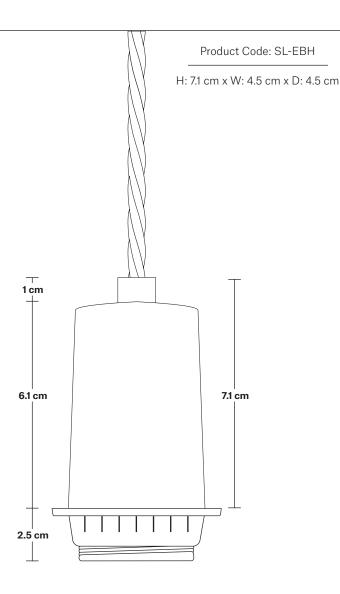
Holder Height: 10 cm / 4.1"

Ceiling Rose Diameter: 8 cm / 3"

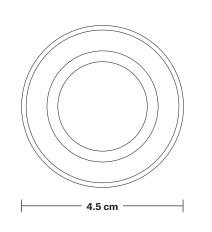
Ceiling Rose Height: 2 cm / 0.8"

INDUSTVILLE

Sleek Edision ES E27 Bulb Holder







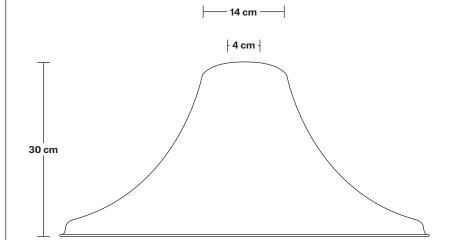
SPECIFICATIONS INFORMATION DIMENSIONS We meet all UK and EU lighting and Finishes: Brass, Pewter and Copper. Bulb Holder Height: 9.6 cm / 3.8" safety regulations. Ready to be installed, installation required. Bulb Holder Depth: 4.5 cm / 1.8" Our products are hand finished to ensure an authentic vintage look and therefore the may Wall mount screws not included. vary slightly from those shown in the images. Bulb required: Standard screw (E27) fitting, max 40W. Weight: 0.1 kg

INDUSTVILLE

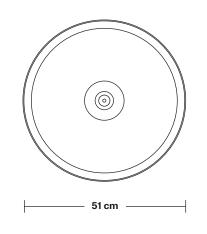
Giant Bell - 20 Inch - Shade Only

Product Code: GBL20-SO

H: 30 cm x W: 51 cm x D: 51 cm







SPECIFICATIONS	INFORMATION	DIMENSIONS
We meet all UK and EU lighting and	Finishes: Brass and Pewter.	Shade Diameter: 51 cm / 20"
safety regulations.	Ready to be installed, installation required.	Shade Height (no holder): 30 cm / 11.8"
Our products are hand finished to ensure an authentic vintage look and therefore the may vary slightly from those shown in the images.	Wall mount screws not included.	_ _
Bulb required: Standard screw (E27) fitting, max 40W.	-	
Shade weight: 1.8kg	-	

Giant Bell - 20 Inch - Brass

Shade Only

Giant Bell - 20 Inch - Brass - Shade Only GBL20-B-SO

Brooklyn Giant Bell Pendant - 20 Inch - Brass

Brooklyn Giant Bell Pendant - 20 Inch - Brass - Brass Holder	BR-GBLP20-B-BH
Brooklyn Giant Bell Pendant - 20 Inch - Brass - Pewter Holder	BR-GBLP20-B-PH
Brooklyn Giant Bell Pendant - 20 Inch - Brass - Pewter Chain Holder	BR-GBLP20-B-PCN

Brooklyn Giant Bell Flush Mount - 20 Inch - Brass

Brooklyn Giant Bell Flush Mount - 20 Inch - Brass - Brass Holder	BR-GBLFM20-B-BH
Brooklyn Giant Bell Flush Mount - 20 Inch - Brass - Pewter Holder	BR-GBLFM20-B-PH

Sleek Giant Bell Pendant - 20 Inch - Brass

Sleek Giant Bell Pendant - 20 Inch - Brass - Brass Holder	SL-GBLP20-B-BH
Sleek Giant Bell Pendant - 20 Inch - Brass - Pewter Holder	SL-GBLP20-B-PH