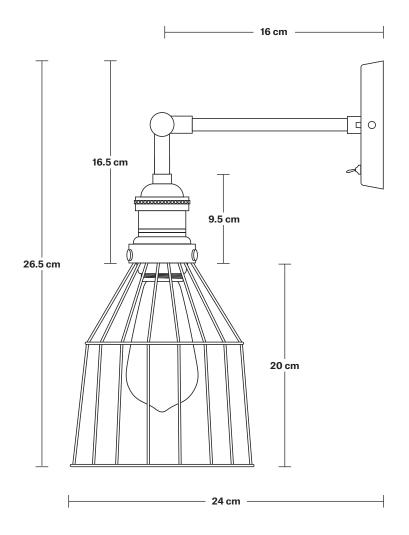
Brooklyn Cage Wall Light - 6 Inch - Cone

Product Code: BR-WCWL6-CN

H: 26.5 cm x W: 16 cm x D: 24 cm







SPECIFICATIONS

DIMENSIONS

We meet all UK and EU lighting and safety regulations.

Our products are hand finished to ensure an authentic vintage look and therefore the may vary slightly from those shown in the images.

Bulb required: Standard screw (E27) fitting, max 40W.

Shade weight: 0.24 k | Holder weight: 0.6 kg

Maximum weight: 0.84 kg

Finishes: Rusty and Pewter.

Ready to be installed, installation required.

INFORMATION

Wall mount screws not included.

The lights can be operated by both the flick switch or the main switch.

Holders available: Brass, Pewter and Copper.

Wall mount: Pewter

Shade Diameter: 16 cm / 6.3"

Shade Height (no holder): 20 cm / 7.8"

Holder Diameter: 6 cm / 2.5"

Holder Height: 18 cm / 7.1"

Wall Rose Diameter: 12 cm / 4.9"

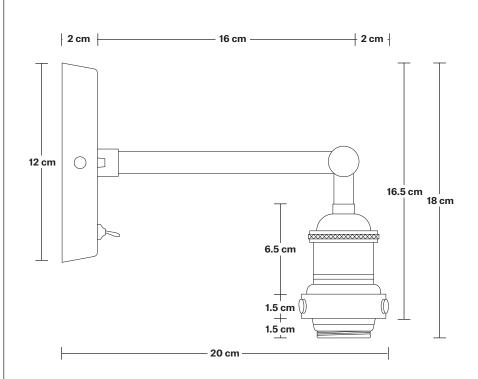
Wall Rose Height: 2 cm / 0.8"

INDUSTVILLE

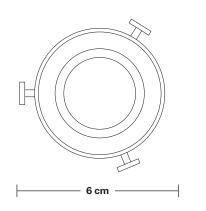
Brooklyn Wall Light Holder

Product Code: BR-WL

H: 18 cm x W: 12 cm x D: 20 cm







SPECIFICATIONS INFORMATION DIMENSIONS

We meet all UK and EU lighting and safety regulations.

Our products are hand finished to ensure an authentic vintage look and therefore the may vary slightly from those shown in the images.

Bulb required: Standard screw (E27) fitting, max 40W.

Weight: 0.6 kg

Finishes: Brass, Pewter and Copper.

Ready to be installed, installation required.

Wall mount screws not included.

Wall mount rose: Pewter.

Holder Diameter: 6 cm / 2.5"

Holder Height: 18 cm / 7.1"

Projection: 20 cm / 7.9"

Ceiling Rose Diameter: 12 cm / 4.9"

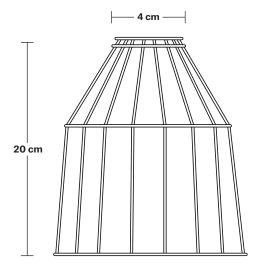
Ceiling Rose Depth: 2 cm / 0.8"

INDUSTVILLE

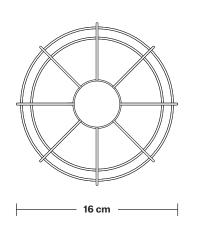
Cage - 6 Inch - Cone - Shade Only

Product Code: WC6-CN-SO

H: 20 cm x W: 16 cm x D: 16 cm







SPECIFICATIONS	INFORMATION	DIMENSIONS
We meet all UK and EU lighting and	Finishes: Rusty and Pewter.	Shade Diameter: 16 cm / 6.3"
safety regulations.	Ready to be installed, installation required.	Shade Height (no holder): 20 cm / 7.8"
Our products are hand finished to ensure an authentic vintage look and therefore the may vary slightly from those shown in the images.	Wall mount screws not included.	_
Bulb required: Standard screw (E27) fitting, max 40W.	-	
Shade weight: 0.24 kg	-	

Wire Cage - 6 Inch - Pewter - Cone

Wire Cage - 6 Inch - Cone - Shade Only	WC6-P-CN-SO
Brooklyn Wire Cage Pendant - 6 Inch - Pewter - Cone	
Brooklyn Wire Cage Pendant - 6 Inch - Pewter - Cone - Brass Holder	BR-WCP6-P-CN-BH
Brooklyn Wire Cage Pendant - 6 Inch - Pewter - Cone - Pewter Holder	BR-WCP6-P-CN-PH
Brooklyn Wire Cage Pendant - 6 Inch - Pewter - Cone - Copper Holder	BR-WCP6-P-CN-CH
Brooklyn Wire Cage Flush Mount - 6 Inch - Pewter - Cone - Brass Holder	BR-WCFM6-P-CN-BH
	BR-WCFM6-P-CN-BH
Brooklyn Wire Cage Flush Mount - 6 Inch - Pewter - Cone - Brass Holder Brooklyn Wire Cage Flush Mount - 6 Inch - Pewter - Cone - Pewter Holder Brooklyn Wire Cage Flush Mount - 6 Inch - Pewter - Cone - Copper Holder	BR-WCFM6-P-CN-PH
Brooklyn Wire Cage Flush Mount - 6 Inch - Pewter - Cone - Pewter Holder Brooklyn Wire Cage Flush Mount - 6 Inch - Pewter - Cone - Copper Holder	BR-WCFM6-P-CN-PH
Brooklyn Wire Cage Flush Mount - 6 Inch - Pewter - Cone - Pewter Holder Brooklyn Wire Cage Flush Mount - 6 Inch - Pewter - Cone - Copper Holder Brooklyn Wire Cage Wall Light - 6 Inch - Pewter - Cone	BR-WCFM6-P-CN-PH BR-WCFM6-P-CN-CH