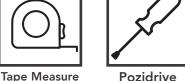


# **DOUBLE COLD FRAME** INSTRUCTIONS

We recommend using the following tools (NOT SUPPLIED):



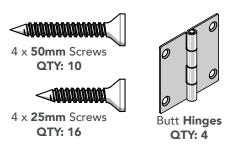


Screwdriver



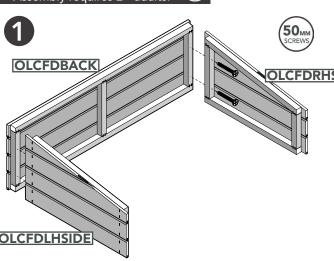
**Drill Bit** 

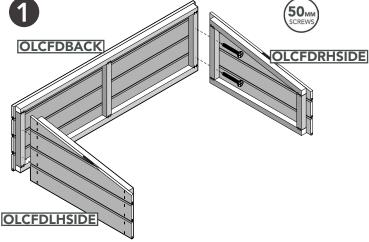
FIXING PACK CONTAINS:

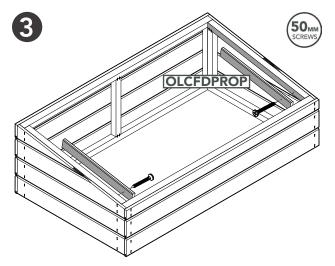


PLEASE KEEP PLASTIC BAGS AND SMALL PARTS AWAY FROM CHILDREN

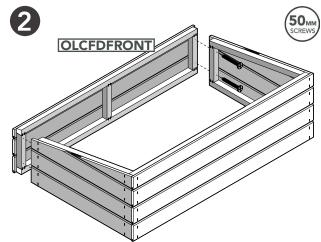


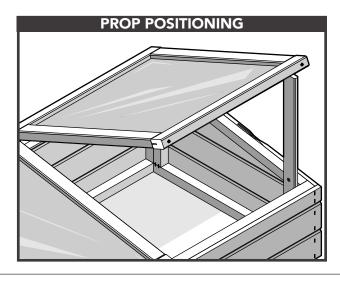












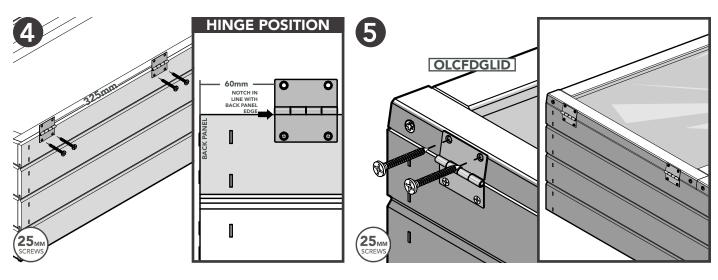
### Missing Something?

Call our aftersales team on 0333 777 7089

#### **Need more information?**

Call our technical team on 0333 321 3142

Visit our website for spare instructions and more information www.forestgarden.co.uk



Position the first hinge 60mm from the back panel end and ensure the notch of the hinge is in line with the back panel edge. Secure into place and repeat the process for the other hinge, positioned 325mm from the first hinge.

Place the lid on top of the assembled panels and secure the hinge to the lids frame. Ensure the lid is flush to the side, front and back panels. Repeat this process for the other lid and hinges.

#### CHECK YOU HAVE ALL YOUR PARTS.

(The parts do not have codes on them. They are listed below should you need to order one.)

Double Cold Frame (OLCFD)		
Part Code	Description	No.
OLCFDFRONT	OLCFD Front Panel	1
OLCFDRHSIDE	OLCFD Right Hand Side Panel	1
OLCFDLHSIDE	OLCFD Left Hand Side Panel	1
OLCFDBACK	OLCFD Back Panel	1
OLCFDGLID	OLCFD Glazed Lid	2
OLCFDPROP	Prop 45x14x400mm	2

The components provided may be heavy. Please lift with caution and with a minimum of 2 people.



## TREATED TIMBER CONTAINING A BIOCIDAL PRODUCT CONTROL OF WOOD DESTROYING ORGANISMS

Active Ingredients - Propiconazole, Tebuconazole, IPBC, Permethrine, Benzyl-C12-16-Alkyldimethyl Chlorides. (Dip Treated) Basic Copper Carbonate, DDA Carbonate, DDA Chloride. (Pressure Treated)

Wear gloves when handling. Avoid inhalation of sawdust. Do not use in contact with drinking water or food. Do not use for animal bedding or in fish ponds. Dispose of treated wood responsibly.