Softwood Adirondack Companion Seat



Assembly Instructions

Before assembly

- We recommend that time is taken to read the instructions before starting assembly, then follow the easy step by step guide.
 The instruction sheet is only a guide to the assembly. Certain items may not be shown to scale.
- Check all components prior to assembly
- This product should be assembled by no less than two people
- Drill all components where indicated





Recommended tools for assembly

- Power drill/screwdriver
- Crosshead screwdriver drill bit
- 3mm drill bit
- 13mm spanner


Biocidal Products Regulation EU 528/2012

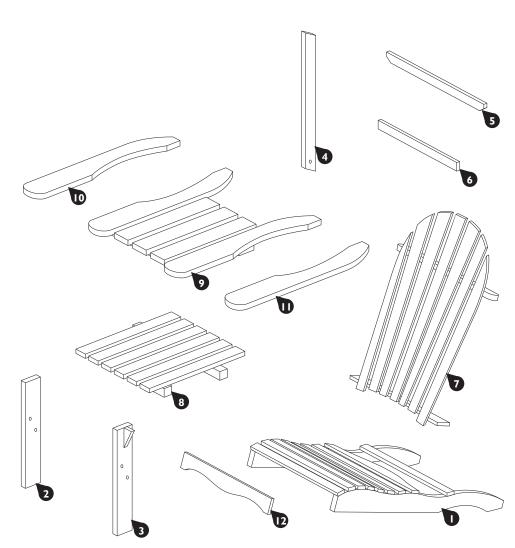
Wolmanit® CX treated wood is a treated article that incorporates biocidal products: copper hydroxide carbonate/II/ and boric acid. They protect wood against fungal decay /rot/ and insect attack.

Keep away from food, drink and animal feeding stuffs. Avoid breathing dust when cutting treated wood.

No.	Components	
I	Seat	
2	Inner front leg	
3	Outer front leg	
4	Back support	
5	Rear arm support	
6	Rear brace	
7	Seat back	
8	Lower table	
9	Upper table	
10	Left outer arm	
П	Right outer arm	
12	Seat facia	

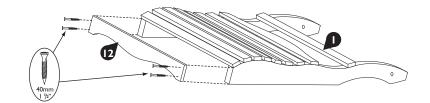
No.	Fixing Kit	
13	60mm bolt	
14	Washer 12	
15	Nut I	
16	70mm screw	
17	60mm screw 8	
18	50mm screw 16	
19	40mm screw 8	
20	25mm screw 8	
21	L-bracket 2	

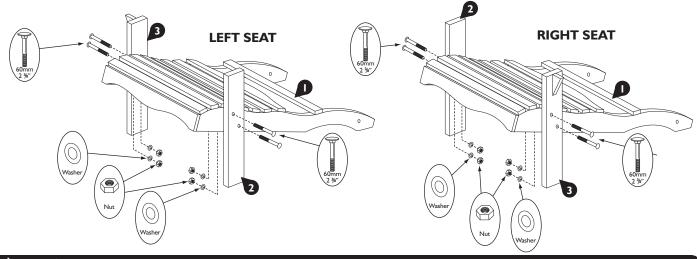




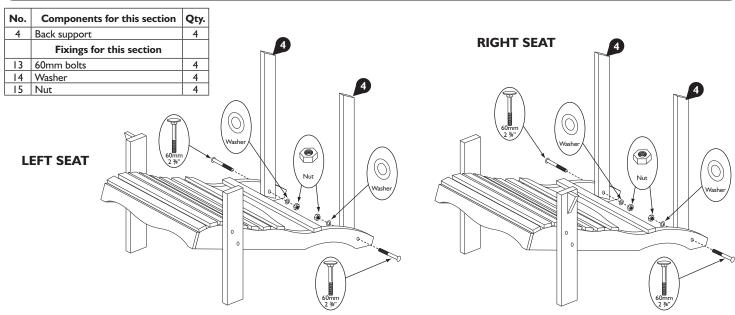
I. Legs

No.	No. Components for this section	
1	Seat	
2	Seat 2 Inner front leg 2	
3	Outer front leg 2	
12	Seat facia	2
	Fixings for this section	
19	9 40mm screw 8	
13	60mm bolts 8	
14	Washer 8	
15	Nut 8	

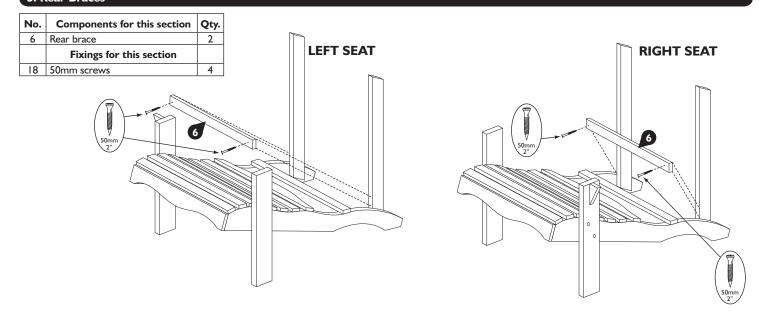




2. Back supports

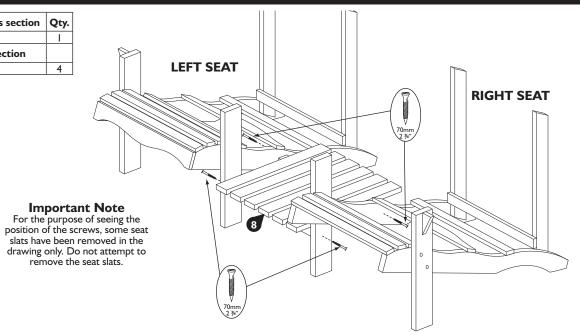


3. Rear Braces



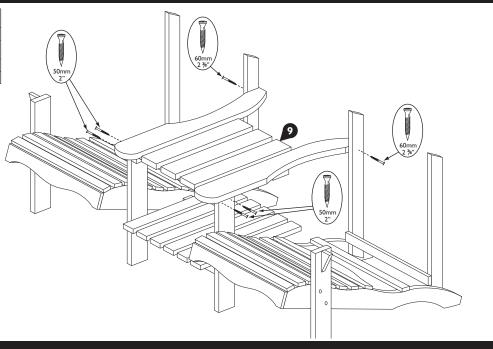
4. Lower centre table

No.	No. Components for this section	
8	Lower table	ı
	Fixings for this section	
16	70mm screw	4



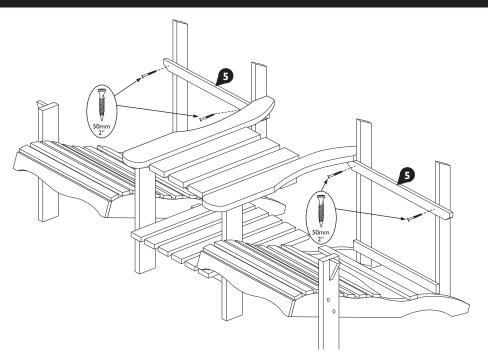
5. Upper table

No.	Components for this section	Qty.
9	Upper table	
	Fixings for this section	
17	60mm screw	2
18	50mm screw	4



6. Rear arm supports

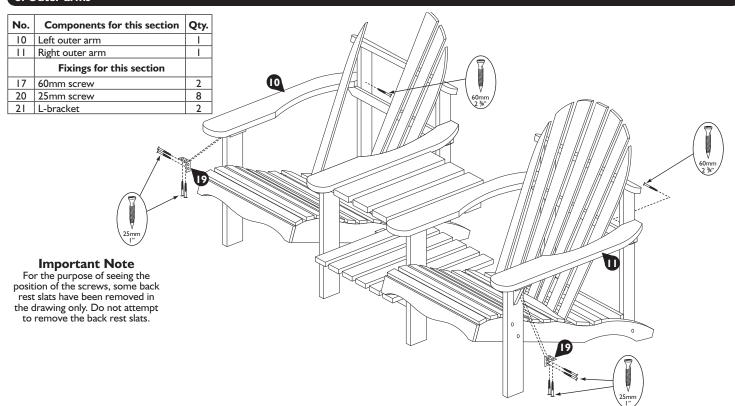
No.	o. Components for this section	
5	Rear arm support	
	Fixings for this section	
18	50mm screws	4



7. Seat backs

No.	Components for this section	Qty.	
7	Seat back	2	
	Fixings for this section		60mm 2 %
17	60mm screw	4	
18	50mm screw	4	
			Somm Somm Somm

8. Outer arms



Important information - retain for future reference

IMPORTANT: RETAIN FOR FUTURE REFERENCE READ CAREFULLY

Periodically check all fastenings for tightness For domestic use only

If in doubt of any aspect regarding the assembly, use or safety of your furniture please contact us:

Help Line: (Normal Office Hours) 01829 261 121

Email: support@rowgar.co.uk

ROWLINSON GARDEN PRODUCTS LIMITED Green Lane Wardle Nr. Nantwich Cheshire CW5 6BN www.rowgar.co.uk We constantly improve the quality of our products, occasionally the components may differ from the components shown and are only correct at time of printing. We reserve the right to change the specification of our products without prior notice.