

SLEEPER ARCH SET INSTRUCTIONS

We recommend using the following tools (not supplied):

FIXING PACK CONTAINS: FIXING PACK CODE: SLEEPARCHSETFP



Tape Measure



Pozidrive Drill & 2-3mm Screwdriver

Drill Bits

Ladder **Rubber Mallet**



5 x 70mm Screws **QTY: 12**

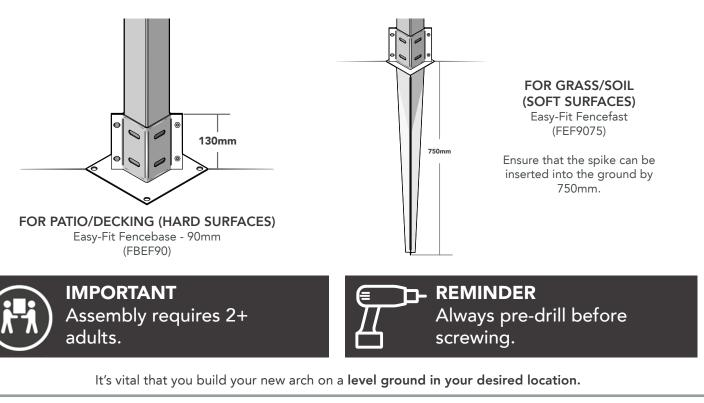
CHECK AND TIGHTEN ALL THE FIXINGS APPLIED

TO THIS PRODUCT ON A REGULAR BASIS.

PLEASE KEEP PLASTIC BAGS AND SMALL PARTS AWAY FROM CHILDREN

PREPARATION

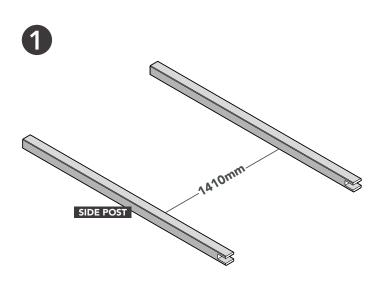
We strongly advise that you anchor your arch down with either fixtures shown below to enhance stability. You will need to purchase these separately. Apply each fixture to each leg before fully constructing your arch. 130mm of your post will be supported within the fixture.



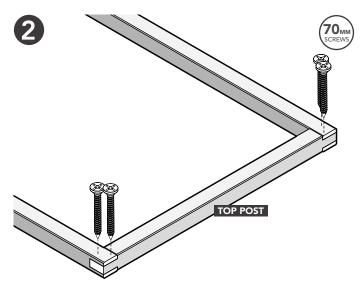
Missing something or need more information? Call our aftersales team on 0333 321 3142

Visit our website for spare instructions and more information www.forestgarden.co.uk

Forest Garden, Oak Drive, Hartlebury Trading Estate, Hartlebury, Worcestershire, DY10 4JB EU Authorised Representative: Authorised Representative Service, 77 Camden Street Lower Dublin, D02 XE80, Ireland



Lay out and position your Side Posts on the floor, using the measurement provided.



Position and secure the Top Post to the Side Posts. Ensure it is flush when slotting together. If a mallet is not available, use a wide piece of wood to protect the product when hammering. Repeat the process for all 3 x arches.

HEALTH & SAFETY

THE ROOF OF THIS ARCH IS NOT A LOAD BEARING STRUCTURE

We strongly recommend that PPE (Personal Protective Equipment) is used throughout your build to ensure you are protected from any potential health and safety risks. **Do not exempt yourself from wearing PPE.**



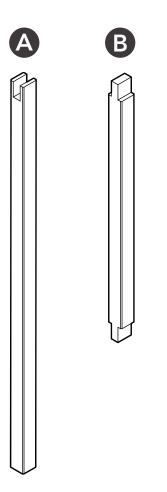
CHECK YOU HAVE ALL YOUR PARTS PRIOR TO ASSEMBLY. (The parts do not have codes on them. They are listed below should you need to order one.)

Timber is a natural material of which will shrink and swell as a result of varying moisture content. Assembly of damaged parts may be deemed to be acceptance and this may affect the remedies you are entitled to. If the product is not constructed in accordance with the instructions, or is altered in anyway (e.g. painted), the manufacturer cannot be held liable for any resulting damage.

The components provided may be heavy. Please lift with caution and with a minimum of 2 people.

Sleeper Arch Set Of 3 (SLEEPARCHSET)			
Label	Part Code	Description	No.
Α	USU84BI	Side Post 95x95x2400mm	6
В	95951600PPT	Top Post 95x95x1600mm	3

Use the labelled components to help identify the part code and description.





TREATED TIMBER CONTAINING A BIOCIDAL PRODUCT CONTROL OF WOOD DESTROYING ORGANISMS

Active Ingredients - Propiconazole, Tebuconazole, IPBC, Permethrine, Benzyl-C12-16-Alkyldimethyl Chlorides. (Dip Treated) Basic Copper Carbonate, DDA Carbonate, DDA Chloride. (Pressure Treated)

Wear gloves when handling. Avoid inhalation of sawdust. Do not use in contact with drinking water or food. Do not use for animal bedding or in fish ponds. Dispose of treated wood responsibly.