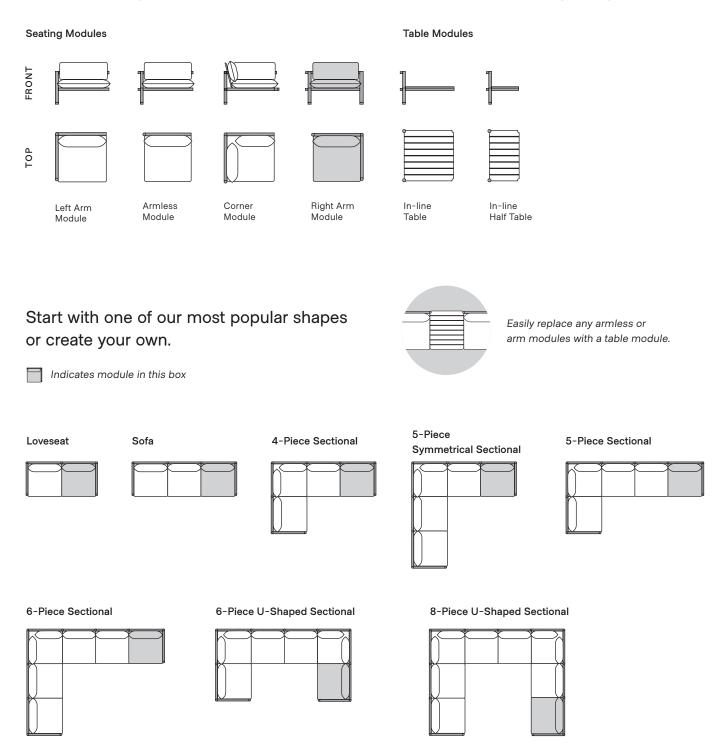




TERRA COLLECTION

Right Arm Module

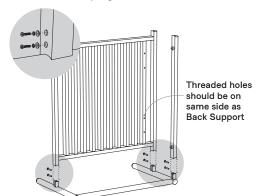
Terra's six modular components are designed to let you configure your own perfect outdoor seating. Easy to assemble and add to with a simple shared-leg design.



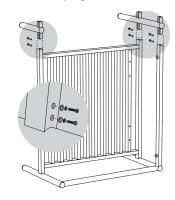




6x 20mm Bolt, Spring, and Flat Washer



- Fasten Short* and Long Leg to Seat Base and Back Support.
- 6x 20mm Bolt, Spring, and Flat Washer



*if attaching to right side of Corner Module do not attach Short Leg

Attach Backrest to Seat Base.

• Do NOT use a drill while assembling • Assemble all parts on a soft surface

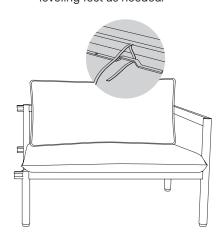
- DO NOT fully tighten screws.
- 4x 20mm Bolt, Spring, and Flat Washer



- Slide Backrest Sleeve onto Backrest, then attach to Back Support. Tighten all screws.
- 2x 35mm Bolt, Spring, and Flat Washer



Add cushions. Secure Seat Cushion to Backrest and adjust leveling feet as needed.



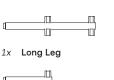




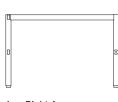
1x Back Support



1x Backrest




Short Leg *not needed if attaching to right side of Corner Module



Right Arm

1x Seat Base

Cushions



Back Cushion



1x Backrest Sleeve

Hardware



16x 20mm Hex Bolt



2x 35mm Hex Bolt



18x Spring Washer



18x Flat Washer



1x Hex Ratchet

1x Seat Cushion