neighbor

• Do NOT use a drill while assembling Assemble all parts on a soft surface



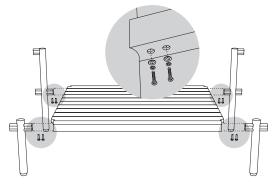
If attaching to Armless or Arm Modules:



1

Attach two Long Table Legs and two Short Table Legs to Table Top.

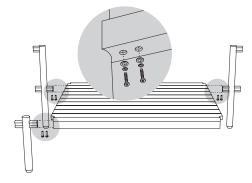
8x 20mm Bolt, Spring, and Flat Washer



If attaching to Corner Module:

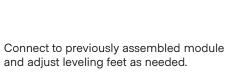
Attach two Long Table Legs and one Short Table Leg to Table Top.

6x 20mm Bolt, Spring, and Flat Washer

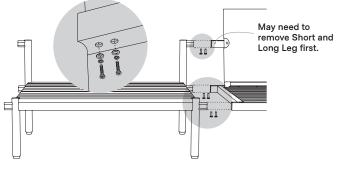


Ð

2



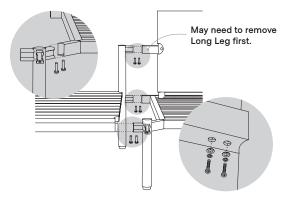
6x 20mm Bolt, Spring, and Flat Washer from adjacent module





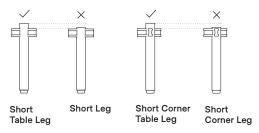
Attach Short Corner Table Leg to Corner Module first, then connect modules. Adjust leveling feet.

6x 20mm Bolt, Spring, and Flat Washer from Corner Module



Important

Replace any seating module legs with the included table legs to match the height of the table.



Note: there will be additional Table Legs in your box that may or may not be needed for this configuration.

See other configuration option on opposite side.

Parts

	1x Short Table		ort Corner Ile Leg
			eded if attaching er Module
1x In-line Table Top	2x Long Table	Leg	
Hardware			
() <i>1111111111</i>	\bigcirc	\bigcirc	, and the second
8x 20mm Hex Bolt	8x Spring Washer	8x Flat Washer	1x Allen Wrench

Have questions, comments, or feedback? Reach out at support@hineighbor.com

neighbor



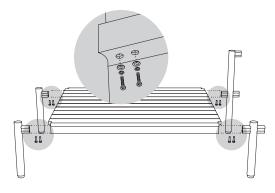
If attaching to Armless or Arm Modules:



1

Attach a Long Table Leg, one Short Table Leg, and two Short "L" Table Legs to Table Top.

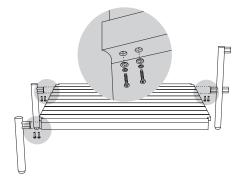
8x 20mm Bolt, Spring, and Flat Washer



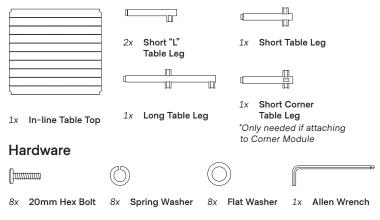
If attaching to Corner Module:

Attach one Long Table Leg and two Short "L" Table Legs to Table Top.

6x 20mm Bolt, Spring, and Flat Washer



Parts



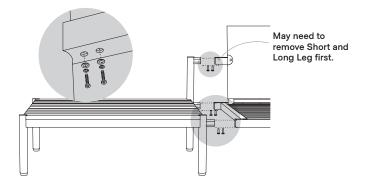


Do NOT use a drill while assembling
Assemble all parts on a soft surface



Connect to previously assembled module and adjust leveling feet as needed.

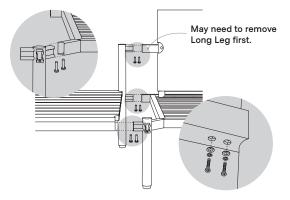
6x 20mm Bolt, Spring, and Flat Washer from adjacent module





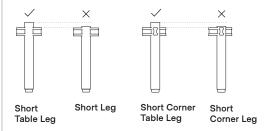
Attach Short Corner Table Leg to Corner Module first, then connect modules. Adjust leveling feet.

6x 20mm Bolt, Spring, and Flat Washer from Corner Module



Important

Replace any seating module legs with the included table legs to match the height of the table.



Note: there will be additional Table Legs in your box that may or may not be needed for this configuration.

See other configuration option on opposite side.

Have questions, comments, or feedback? Reach out at support@hineighbor.com