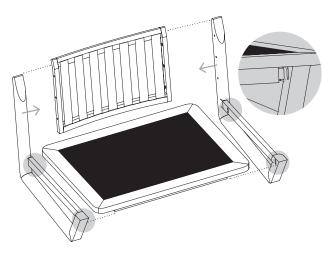
Assembly Guide

neighbor





· Do NOT use a drill while assembling Assemble all parts on a soft surface



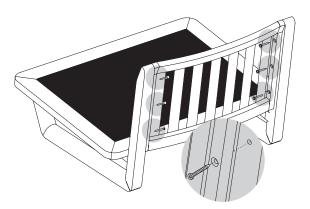
3 Secure base to legs with six 40mm Bolts.

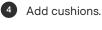
6x 40mm Bolt

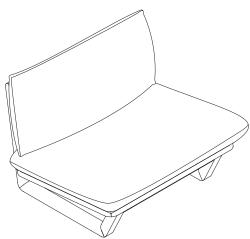
Connect Left and Right Legs to Seat Base and Backrest.

2 Fasten Backrest to legs with six 40mm Hex Bolts.

6x 40mm Bolt







Cushions Parts 1x Seat Base 1x Backrest

 1x	Seat Cushion	

Hardware

12x 40mm Hex Bolt

1x Allen Wrench

1x Left Arm 1x Right Arm

Have questions, comments, or feedback? Reach out at support@hineighbor.com