

Industrial IP67-rated 6-Port 10/100/1000T M12 Managed Ethernet Switch (-40~75 degrees C, X-coded M12)



Suitable for Industrial Environment

Matlog MTL-5227I6P-6MT-X, an Industrial Layer 2+ Managed Ethernet Switch, comes with an IP67-rated industrial case, 6-port 10/100/1000T and static Layer 3 routing, providing a high level of immunity against electromagnetic interference and heavy electrical surges which are usually found on plant floors or in curb-side traffic control cabinets. The MTL-5227I6P-6MT-X can be easily mounted on a DIN-rail or wall taking up less space.



Waterproof and Dustproof M12 Ethernet Connector

The MTL-5227I6P-6MT-X is equipped with a 6-port 10/100/1000BASE-T, auto-negotiation, waterproof and dustproof M12 connector. The M12 connector provides tight and strong connection, and guarantees stable Ethernet operation performance under high vibration and shock environment. It comes with the industrial protection rating of IP67 capable of withstanding humidity, dirt, dust, shock, vibrations, heat and cold.

Physical Port

6-port 10/100/1000BASE-T, waterproof and dustproof
 M12 X-coded female connectors

Hardware Conformance

- IP67-rated aluminum case
- Redundant power design
 - 9 to 48V DC, redundant power with polarity reverse protect function
 - Active-active redundant power failure protection
 - Backup of catastrophic power failure on one supply
- Fault tolerance and resilience
- · DIN-rail and wall-mount design
- · Supports 6000V DC Ethernet ESD protection
- · -40 to 75 degrees C operating temperature

Layer 3 IP Routing Features

 Supports maximum 32 static routes and route summarization

Layer 2 Features

- Prevents packet loss with back pressure (half-duplex) and IEEE 802.3x pause frame flow control (full-duplex)
- High performance of Store-and-Forward architecture, and runt/CRC filtering that eliminates erroneous packets to optimize the network bandwidth
- · Storm control support
 - Broadcast/Multicast/Unicast
- Supports VLAN
 - IEEE 802.1Q tagged VLAN
 - Up to 255 VLANs groups, out of 4095 VLAN IDs
 - Provides Bridging (VLAN Q-in-Q) support (IEEE 802.1ad)
 - Private VLAN Edge (PVE)
 - Protocol-based VLAN
 - MAC-based VLAN
 - IP subnet-based VLAN
 - Voice VLAN

MATLOG NEATECH Group.

MTL-5227I6P-6MT-X

Environmentally Hardened Design

The MTL-5227I6P-6MT-X is able to protect itself from dust and water ingress, and to operate under the temperature range from **-40 to 75 degrees C**. All these features ensure the highest level of reliability for mission-critical applications in any difficult environment.



Dual Power Input for High Availability Network System

The MTL-5227I6P-6MT-X features a strong dual power input system (**Dual 9V~48V DC**) incorporated into customer's automation network to enhance system reliability and uptime. For example, when DC Power 1 fails to work, the hardware failover function will be activated automatically to keep powering the MTL-5227I6P-6MT-X via DC Power 2 alternatively without any loss of operation.

Redundant Ring, Fast Recovery for Critical Network Applications

The MTL-5227I6P-6MT-X supports redundant ring technology and features strong, rapid self-recovery capability to prevent interruptions and external intrusions. It incorporates advanced **ITU-T G.8032 ERPS (Ethernet Ring Protection Switching)** technology, Spanning Tree Protocol (802.1s MSTP), and **redundant power** input system into customer's industrial automation network to enhance system reliability and uptime in harsh factory environments. In a certain simple Ring network, the recovery time of data link can be as fast as 20ms.



Supports Spanning Tree Protocol

- IEEE 802.1D Spanning Tree Protocol (STP)
- IEEE 802.1w Rapid Spanning Tree Protocol (RSTP)
- IEEE 802.1s Multiple Spanning Tree Protocol (MSTP), spanning tree by VLAN
- BPDU Guard
- Supports Link Aggregation
 - 802.3ad Link Aggregation Control Protocol (LACP)
 - Cisco ether-channel (static trunk)
 - Maximum 3 trunk groups, with 6 ports for each trunk
- Up to 12Gbps bandwidth (full duplex mode)
- Provides port mirror (many-to-1)
- Port mirroring monitors the incoming or outgoing traffic on
 a particular port
- · Loop protection to avoid broadcast loops
- Supports ITU-T G.8032 ERPS (Ethernet Ring Protection Switching)

Quality of Service

- Ingress shaper and egress rate limit per port bandwidth control
- · 8 priority queues on all switch ports
- Traffic classification
 - IEEE 802.1p CoS
 - ToS/DSCP/IP precedence of IPv4/IPv6 packets
 - IP TCP/UDP port number
 - Typical network application
- Strict priority and Weighted Round Robin (WRR) CoS policies
- · Traffic-policing policies on the switch port
- DSCP remarking

Multicast

- Supports IGMP snooping v1, v2 and v3
- Supports MLD snooping v1 and v2
- · Querier mode support
- · IGMP snooping port filtering
- · MLD snooping port filtering
- MVR (Multicast VLAN Registration)

Security

- · Authentication
 - IEEE 802.1x port-based/MAC-based network access authentication



SMTP/SNMP Trap Event Alert

Though most NVR or camera management software offers SMTP email alert function, the MTL-5227I6P-6MT-X further provides event alert function to help to diagnose the abnormal device owing to whether or not there is a break of the network connection.

SMTP/SNMP Trap Event Alert



IPv6/IPv4 Dual Stack

Supporting both IPv6 and IPv4 protocols, the MTL-5227I6P-6MT-X helps data centers, campuses, telecoms, and more to experience the IPv6 era with the lowest investment as its network facilities need not be replaced or overhauled if the IPv6 FTTx edge network is set up.

Layer 3 IPv4 and IPv6 VLAN Routing for Secure and Flexible Management

The MTL-5227I6P-6MT-X not only provides ultra high transmission performance, and excellent Layer 2 and Layer 4 technologies, but also Layer 3 IPv4/IPv6 VLAN routing feature which allows to cross over different VLANs and different IP addresses for the purpose of having a highly-secure, flexibly-managed and simple networking application.

Robust Layer 2 Features

The MTL-5227I6P-6MT-X can be programmed for advanced switch management functions such as dynamic port link aggregation, **Q-in-Q VLAN**, private VLAN, **Multiple Spanning Tree Protocol (MSTP)**, Layer 2 to Layer 4 QoS, bandwidth control and **IGMP/MLD Snooping**. Via the link aggregation of supporting ports, the MTL-5227I6P-6MT-X allows the operation of a high-speed trunk to combine with multiple fiber ports and supports fail-over as well.



- IEEE 802.1x authentication with guest VLAN
- Built-in RADIUS client to cooperate with the RADIUS servers
- RADIUS/TACACS+ users access authentication
- Access Control List
 - IP-based Access Control List (ACL)
 - MAC-based Access Control List (ACL)
- · Source MAC/IP address binding
- · DHCP Snooping to filter distrusted DHCP messages
- Dynamic ARP Inspection discards ARP packets with invalid MAC address to IP address binding
- · IP Source Guard prevents IP spoofing attacks
- IP address access management to prevent unauthorized intruder

Management

- · IPv4 and IPv6 dual stack management
- · Switch Management Interfaces
 - Telnet command line interface
 - Web switch management
 - SNMP v1, v2c, and v3 switch management
 - SSH/SSL secure access
- IPv6 address/NTP management
- Built-in Trivial File Transfer Protocol (TFTP) client
- BOOTP and DHCP for IP address assignment
- System Maintenance
 - Firmware upload/download via HTTP/TFTP
 - Dual images
- DHCP relay and option 82
- · User privilege levels control
- NTP (Network Time Protocol)
- · Link Layer Discovery Protocol (LLDP) and LLDP-MED
- Network diagnostic
 - Cable diagnostic technology provides the mechanism to detect and report potential cabling issues
 - ICMPv6/ICMPv4 remote ping
- · SMTP/Syslog remote alarm
- · Four RMON groups (history, statistics, alarms and events)
- · SNMP trap for interface link up and link down notification
- · System Log



Powerful Security

The MTL-5227I6P-6MT-X offers a comprehensive Layer 2 to Layer 4 Access Control List (ACL) for enforcing security to the edge. It can be used to restrict network access by denying packets based on source and destination IP address, TCP/UDP ports or defined typical network applications. Its protection mechanism also comprises 802.1X port-based and MAC-based user, and device authentication. With the private VLAN function, communication between edge ports can be prevented to ensure user privacy. The MTL-5227I6P-6MT-X also provides DHCP Snooping, IP Source Guard and Dynamic ARP Inspection functions to prevent IP snooping from attack and discard ARP packets with invalid MAC address. The network administrators can now construct highly-secure corporate networks with considerably less time and effort than before.

Excellent Traffic Control

The MTL-5227I6P-6MT-X is loaded with powerful traffic management and QoS features to enhance connection services by telecoms and ISPs. The QoS features include wire-speed Layer 4 traffic classifiers and bandwidth limit that are particularly useful for multi-tenant units, multi-business units, Telco and network service providers' applications. It also empowers the industrial environment to take full advantage of the limited network resources and guarantees the best performance in VoIP and video conferencing transmission.

Efficient and Secure Management

With built-in Web-based management interface, the MTL-5227I6P-6MT-X L2+ Managed Switch offers an easy-to-use, platform-independent management and configuration facility which includes Web and SNMP management interfaces. The SNMP can be managed via any management software based on the standard of SNMP Protocol. For reducing product learning time, it offers Cisco-like command via Telnet and customer does not need to learn new console command. Moreover, it also offers secure remote management by supporting **SSH**, **SSL** and **SNMP v3** connections which encrypt the packet content at each session.



1588 Time Protocol for Industrial Computing Networks

The MTL-5227I6P-6MT-X is ideal for telecom and Carrier Ethernet applications, supporting MEF service delivery and timing over packet solutions for IEEE 1588 and synchronous Ethernet.

Modbus TCP provides Flexible Network Connectivity for Factory Automation

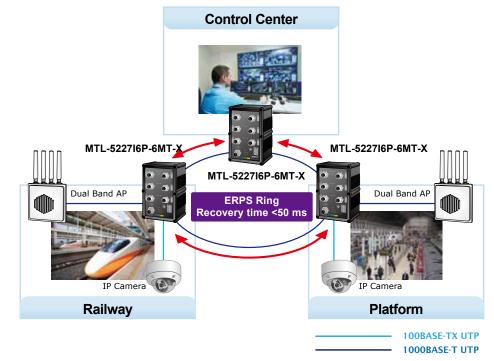
With the supported Modbus TCP/IP protocol, the MTL-5227I6P-6MT-X can easily integrate with SCADA systems, HMI systems and other data acquisition systems in factory floors. It enables administrators to remotely monitor the industrial Ethernet switch's operating information, port information and communication status, thus easily achieving enhanced monitoring and maintenance of the entire factory.



Applications

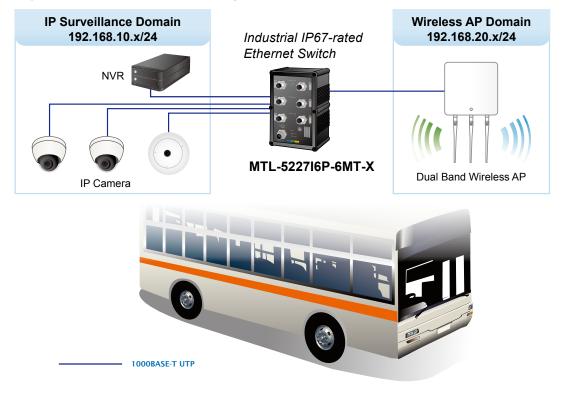
High Availability Networking Solution for Surveillance System

The MTL-5227I6P-6MT-X features strong, rapid, self-recovery capability to prevent interruptions and external intrusions. It incorporates **ITU-T G.8032 ERPS (Ethernet Ring Protection Switching)** into customer's automation network to enhance system reliability and uptime. The MTL-5227I6P-6MT-X is the ideal solution for surveillance system to build redundant connection and establish high bandwidth for public transmission system and railway transmission.



Layer 2+ VLAN Static Routing

With the built-in robust Layer 3 routing protocols, the MTL-5227I6P-6MT-X ensures reliable routing between VLANs and network segments. The routing protocols can be applied by VLAN interface with up to 32 routing entries. The MTL-5227I6P-6MT-X, certainly an ideal solution for industries, offers greater security, control and bandwidth conservation, and high-speed uplink.





Specifications

•	
Product	MTL-5227I6P-6MT-X
Hardware Specifications	
Copper Ports	6 x M12, 8-pin X-coded female connector, 10/100/1000BASE-T auto-MDI/MDI-X ports
Power Connector	1 x M12, 5-pin A-coded male connector
Switch Architecture	Store-and-Forward
Switch Fabric	12Gbps/non-blocking
Throughput	8.9Mpps@64bytes
Address Table	8K entries, automatic source address learning and aging
Shared Data Buffer	4M bits
Flow Control	IEEE 802.3x pause frame for full-duplex Back pressure for half-duplex
Jumbo Frame	9K bytes
Dimensions (W x D x H)	103 x 68.2 x 163 mm
Weight	1037g
Enclosure	IP67 aluminum case
Installation	Wall-mount kit and DIN-rail kit
LED	System: PWR1 (Green), PWR2 (Green), Fault (Red) Ring (Green), R.O. (Green) 10/100/1000T RJ45 Interfaces : LNK/ACT (Green)
Power Consumption	Max. 6.68 watts/23.41 BTU
Power Requirements	Dual 9~48V DC
ESD Protection	6KV DC
Layer 2 Management Functions	
Port Configuration	Port disable/enable Auto-negotiation 10/100/1000Mbps full and half duplex mode selection Flow control disable/enable
Port Status	Display each port's speed duplex mode, link status, flow control status, auto-negotiation status, trunk status
Port Mirroring	TX/RX/Both
Port Mirroring	Many-to-1 monitor
VLAN	 802.1Q tagged based VLAN Q-in-Q tunneling Private VLAN Edge (PVE) MAC-based VLAN Protocol-based VLAN Voice VLAN IP Subnet-based VLAN MVR (Multicast VLAN registration) Up to 255 VLAN groups, out of 4095 VLAN IDs
Link Aggregation	IEEE 802.3ad LACP/static trunk 3 groups with 6 ports per trunk
Spanning Tree Protocol	IEEE 802.1D Spanning Tree Protocol (STP) IEEE 802.1w Rapid Spanning Tree Protocol (RSTP) IEEE 802.1s Multiple Spanning Tree Protocol (MSTP)
QoS	Traffic classification based strict priority and WRR 8-level priority for switching: - Port number - 802.1p priority - 802.1Q VLAN tagging - DSCP/ToS field in IP packet
IGMP Snooping	IGMP (v1/v2/v3) snooping, up to 255 multicast groups IGMP querier mode support
MLD Snooping	MLD (v1/v2) snooping, up to 255 multicast groups MLD querier mode support
Access Control List	IP-based ACL/MAC-based ACL Up to 256 entries
Bandwidth Control	Per port bandwidth control Ingress: 100Kbps~1000Mbps Egress: 100Kbps~1000Mbps



Pintersesi Max 32 vulue interfaces Routing Trabic Max 32 vulue genties Routing Trabic Pines dottware state routing Management Interfaces Saturbares state routing Saturbare state routing Saturbare state routing Bate Management Interfaces Saturbare state routing Saturbare Management Interfaces Saturbare state routing Rec 1213 Mil-1 Rec 1213 Mil-1 Rec 2015 Rec 1213 Mil-1 Rec 1213 Mil-1 Rec 2026 Enter-Like Mile Rec 2027 Entity Mile Rec 2027 Entity Mile Rec 2028 Provide Mil	Laver 3 Eurotione	
Rouding Table Max 32 rouding entries Rouding Table IP-4 software static rouding Management Tender, Web browser, SNMP v1, v2c Back Management Interfaces SH5455L, SNMP v3 Secure Management Interfaces SH5455L, SNMP v3 Secure Management Interfaces SH5455L, SNMP v3 Secure Management Interfaces SH5455L, SNMP v3 SRVMP Miles RFC 1918 Miles RFC 2018 Interface MIB RFC 2020 Interface MIB RFC 2020 SINF MID RFC 2020 Interface MIB RFC 2021 SINF MID RFC 2021 SINF MIB RFC 2021 SINF MIB RFC 2021 SINF MIB <td< td=""><td>Layer 3 Functions</td><td>Max 8 V/ AN interfaces</td></td<>	Layer 3 Functions	Max 8 V/ AN interfaces
Routing Protocolis IP-4 solware satic routing IP-6 solware satic routing IP-6 solware satic routing IP-6 solware satic routing Source Management Interfaces Satic SSL, SSL, SSL, SSL, SSL, SSL, SSL, SSL		
Nature Itelesting Basic Management Interfaces Server Management Interfaces Server Management Interfaces SHISSL, SMM Pr 3 Server Management Interfaces RPC 1215 Min-1 RPC 1225 Min-1 RPC 1235 Min-1 RPC 1235 Min-1 RPC 1235 Min-1 RPC 2325 Print Min RPC 2325 Print Min RPC 2325 Print Min RPC 2325 Pri	Routing Table	
Basic Management Interfaces Text: Web proveers SNAP v1, v2c Secure Management Interfaces SSHSUS, SNAP v3 RFC 1213 IMB-II RFC 1213 IMB-II RFC 1213 IMB-II RFC 1213 IMB-II RFC 1213 IMB-II RFC 1213 IMB-II RFC 1220 IMB RC 1043 Bridge MB RFC 1221 IMB-II RFC 1220 IMB RC 1043 Bridge MB RFC 1223 IMB-II RFC 2205 Imeria IMB RFC 2219 RMON MB (Coups 1, 2, 3 and 9) RFC 2221 IS RADON MB (Coups 1, 2, 2 and 9) RFC 2221 IS RADON MB (Coups 1, 2, 2 and 9) RFC 2223 ISINP-ST D-MIB RFC 2223 ISINP-ST D-MIB RFC 2233 ISINP-Family MB RFC 2233 ISINP-Family MB RFC 2232 ISINP-Family MB RFC 2232 ISINP-Family MB RFC 2233 ISINP-Family MB RFC 2232 ISINP RFC 2233 ISINP-Family MB RFC 2233 ISINP-Family MB RFC 2233 ISINP-Family MB RFC 2233 IS	Routing Protocols	
Secure Management Interfaces SH/SSL_SMMP v3 SMP V4 FFC 1218 MB-H1 FFC 1218 MB-H1 FFC 1248 Bridge MB FFC 1228 Demote MB FFC 2285 Interface MB FFC 2285 Demote MB FFC 2285 Demote MB FFC 2285 DEMON MB (FC 2895 DEMON MB (FC 2895 DEMOTE MB FFC 2420 DE Power MBB FFC 2420 DE Power MBB FFC 2420 DE Power MBB FFC 2420 DE Power MBB FFC 2420 DE Power MBB FFC 2420 DE Power MBB FFC 2420 DE Power MBB FFC 2420 DE Power MBB FFC 2420 DE Power MBB FFC 2420 DE Power MBB FFC 2420 DE Power MBB FFC 2420 DE Power MBB FFC 2420 DE Power MBB FFC 2420 DE Power MBB FFC 2420 DE Power MBB FFC 2420 DE Power MBB FFC 2420 DE Power MBB FFC 2420 DE Power MBB FFC 2420 DE Power MBB FFC 2420 DE Power MBB FFC 2420 DE Power MBB FFC 2420 DE Power MBB FFC 2420 DE Power MBB FFC 2420 DE Power MBB FFC 2420 DE Power MBB FFC 2420 DE Power MBB FFC 2420 DE Power MBB FFC 2420 DE Power MBB FFC 2420 DE Power MBB FFC 2420 DE Power MBB		
SNMP MBs RC 1213 MIP-II RC 1213 Energet MIB RC 1213 Energet MIB RC 2203 Energet MIB RC 2203 ENOVM MIB (Coups 1, 2, 3 and 9) RC 2203 ENOVM MIB RC 2203 ENOVM MIB RC 2203 ENOVM MIB RC 2203 ENOVM MIB RC 2203 ENOVM MIB RC 2203 ENOVM MIB RC 2203 IP MIB RC 2203 IP MIB RC 2203 IP MIB IEEE 6000B-223 (Incode) IEEE 6000B-223 IP MIB IEEE 6000B-223 (Incode) IEEE 6000B-223 IP MIB IEEE 6000B-221 (Incode) IEEE 6000B-223 IP MIB Serie IEEE 6000B-221 (Incode) IEEE 6000B-221 (Incode) IEEE 6000B-221 (Incode) IEEE 6000B-221 (Incode) </td <td>-</td> <td></td>	-	
Regulatory Compliance FCC Part 15 Class A, CE Stability Testing IEC 6008-2-32 (free fail) IEC 6008-2-32 (free fail) IEC 6008-2-32 (free fail) IEC 6008-2-32 (free fail) IEC 6008-2-32 (free fail) Railway Traffic FMS0155 Railway Traffic IEEE 802.3 100ASE-T I IEEE 802.3 t00ASE-T X IEEE 802.3 u00ASE-T X IEEE 802.3 ab Gigabit 10001 IEEE 802.3 u00ASE-T V IEEE 802.1 Not Not Not al aback pressure IEEE 802.3 u10ASE-T V IEEE 802.3 u10ASE ontrol and back pressure Standards Compliance IEEE 802.3 u10ASE-T Per Protocol IEEE 802.1 V NAVI Nagaing IEEE 802.1 v NAVI NAVI NAVI NAVI NAVI NAVI NAVI NAVI	SNMP MIBs	RFC 1213 MIB-IIRFC 1213 MIB-IIRFC 1493 Bridge MIBRFC 1643 Ethernet MIBRFC 2863 Interface MIBRFC 2665 Ether-Like MIBRFC 2819 RMON MIB (Groups 1, 2, 3 and 9)RFC 2737 Entity MIBRFC 2618 RADIUS Client MIBRFC 2618 RADIUS Client MIBRFC 2863 IF-MIBRFC 2933 IGMP-STD-MIBRFC 4292 IP Forward MIBRFC 4293 IP MIBRFC 4293 IP MIBRFC 4386 MAU-MIBIEEE 802.1X PAE
Regulatory Compliance FCC Part 15 Class A, CE Stability Testing IEC 6008-2-32 (free fail) IEC 6008-2-32 (free fail) IEC 6008-2-32 (free fail) IEC 6008-2-32 (free fail) IEC 6008-2-32 (free fail) Railway Traffic FMS0155 Railway Traffic IEEE 802.3 100ASE-T I IEEE 802.3 t00ASE-T X IEEE 802.3 u00ASE-T X IEEE 802.3 ab Gigabit 10001 IEEE 802.3 u00ASE-T V IEEE 802.1 Not Not Not al aback pressure IEEE 802.3 u10ASE-T V IEEE 802.3 u10ASE ontrol and back pressure Standards Compliance IEEE 802.3 u10ASE-T Per Protocol IEEE 802.1 V NAVI Nagaing IEEE 802.1 v NAVI NAVI NAVI NAVI NAVI NAVI NAVI NAVI	Standards Conformance	
Stability Testing IEC 60088-2-23 (free fail) IEC 60088-2-27 (shock) IEC 60088-2-27 (shock) IEC 60088-2-36 (vibration) Railway Traffic EN50155 IEEE 802.3 10BASE-T IEEE 802.3 0 GlashE-TX IEEE 802.3 0 GlashE-TX IEEE 802.3 n GlashI (1000T) IEEE 802.3 n GlashI (1000T) IEEE 802.1 w Rapid Spanning Tree Protocol IEEE 802.1 w Rapid		FCC Part 15 Class A, CE
Image: Standards Compliance IEEE 802.3 10BASE-T IEEE 802.3 10BASE-T IEEE 802.3 10BASE-TX IEEE 802.3 ab Gigabit 1000T IEEE 802.3 ab Gigabit 1000T IEEE 802.3 sk flow control and back pressure IEEE 802.3 sk flow control and back pressure IEEE 802.1 Sk Multiple Spanning Tree Protocol IEEE 802.1 sk Multiple Spanning Tree Protocol IEEE 802.1 sk Multiple Spanning Tree Protocol IEEE 802.1 sk Multiple Spanning Tree Protocol IEEE 802.1 sk Multiple Spanning Tree Protocol IEEE 802.1 sk Multiple Spanning Tree Protocol IEEE 802.1 sk Multiple Spanning Tree Protocol IEEE 802.1 sk Multiple Spanning Tree Protocol IEEE 802.1 sk Multiple Spanning Tree Protocol IEEE 802.1 sk Multiple Spanning Tree Protocol IEEE 802.1 sk Multiple Spanning Tree Protocol IEEE 802.1 sk Multiple Spanning Tree Protocol IEEE 802.1 sk Multiple Spanning Tree Protocol IEEE 802.1 sk Multiple Spanning Tree Protocol IEEE 802.1 sk Multiple Spanning Tree Protocol IEEE 802.1 sk Multiple Spanning Tree Protocol REC 701 DP RFC 793 IFIP RFC 792 ICMP RFC 792 ICMP RFC 2710 MUL v1 RFC 2336 IGMP v2 RFC 2310 MLD v2 ITU-T G.8032 ERPS (Ethernet Ring Protection Switching) Environment Torgerature: 40 ~ 75 degrees C Relative Humid	Stability Testing	IEC 60068-2-32 (free fall) IEC 60068-2-27 (shock)
IEEE 802.3u 100BASE-TXIEEE 802.3ab Gigabi 1000TIEEE 802.3ab Gigabi 1000TIEEE 802.3ab Gigabi 1000TIEEE 802.3a four tunk with LACPIEEE 802.1b Spanning Tree ProtocolIEEE 802.1b Spanning Tree ProtocolIEEE 802.1s Multiple Spanning Tree ProtocolIEEE 802.1s Port Automatication Network ControlIEEE 802.1s Port Automatication Network ControlIEEE 802.1s Multiple Spanning Tree ProtocolIEEE 802.1s Multiple Spanning Tree ProtocolRC 780 IDPRC 780 IDPRC 780 IDPRC 770 IIPRC 7210 MLD v1RC 2336 IGMP v2RC 3310 MLD v2ITU-T G.8032 ERPS (Ethernet Ring Protection Switching)ITU-T G.8032 ERPS (Ethernet Ring Protection Switching)Itune TotocolRelative Humidity: 5 ~ 95% (non-condensing)StrateStrateItune TotocolIEEIEEIEEIEE </td <td>Railway Traffic</td> <td>EN50155</td>	Railway Traffic	EN50155
Environment Operating Temperature: -40 ~ 75 degrees C Relative Humidity: 5 ~ 95% (non-condensing) Storage Temperature: -40 ~ 80 degrees C	Standards Compliance	IEEE 802.3u 100BASE-TXIEEE 802.3ab Gigabit 1000TIEEE 802.3at flow control and back pressureIEEE 802.3ad port trunk with LACPIEEE 802.1D Spanning Tree ProtocolIEEE 802.1w Rapid Spanning Tree ProtocolIEEE 802.1w Rapid Spanning Tree ProtocolIEEE 802.1w Class of ServiceIEEE 802.1p Class of ServiceIEEE 802.1x Port Authentication Network ControlIEEE 802.1ab LLDPRFC 768 UDPRFC 793 TFTPRFC 791 IPRFC 792 ICMPRFC 2068 HTTPRFC 2088 HTTPRFC 2088 INTPRFC 2112 IGMP v1RFC 3376 IGMP v3RFC 2710 MLD v1RFC 3810 MLD v2
Operating Temperature: -40 ~ 75 degrees C Relative Humidity: 5 ~ 95% (non-condensing) Storage Temperature: -40 ~ 80 degrees C	Environment	110-1 0.0002 LINES (Linemet Ning Flotection Switching)
Storage Temperature: -40 ~ 80 degrees C	Operating	
	Storage	Temperature: -40 ~ 80 degrees C



Standard Accessories

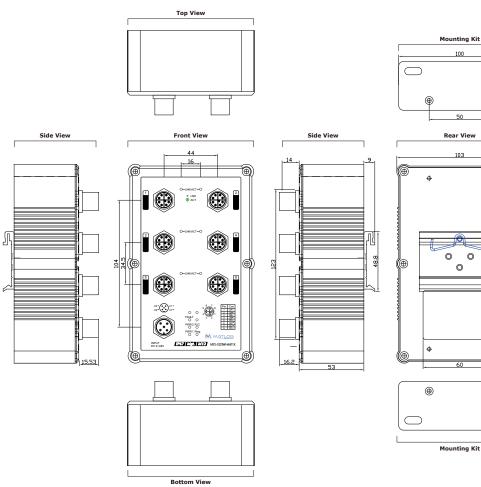
- 1 x 8-pin X-coded M12-to-RJ45 UTP cable (2m)
- 1 x M12 5-pin A-coded female connector power cable (1.2m)

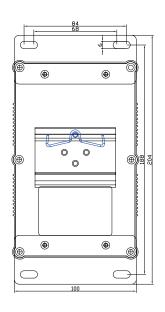
Packet Contents

- 1 x Wall-mount Kit 1 x DIN-rail Kit
- 1 x Quick Installation Guide
- 6 x M12 Female Dust Cap
- 1 x M12 Power Waterproof Cap

Diagram

6





⊕

Φ

⊕)3

40

ф

⊕

 \bigcirc

O

Dimensions (unit = mm)



Ordering Information

MTL-5227I6P-6MT-X

Industrial IP67-rated 6-Port 10/100/1000T M12 Managed Ethernet Switch (-40~75 degrees C, X-coded M12)