MORNSUN® MATLOG

ROHS

FEATURES

- Universal 85 305VAC or 180 430VDC input voltage
- Accepts AC or DC input (dual-use of same terminal)
- Semi-potted process, fanless design
- Operating ambient temperature range: -40 $^\circ$ C to +85 $^\circ$ C
- Low Ripple & Noise, efficiency up to 96%
- Active PFC
- High I/O isolation test voltage up to 4000VAC
- Output short circuit, over-current, over-voltage, over-temperature protection
- Operating altitude up to 5000m
- 5 years warranty
- Design refer to UL/EN/IEC/BS EN62368, EN61558, IEC/EN60335, GB4943

LMF1000-23BxxUH series is one of Mornsun's enclosed fanless semi-potted ultra narrow AC-DC switching power supply, it is suitable for industrial and outdoor occasions where the application environment is relatively harsh. It features 305VAC all operating conditions, universal AC input and at the same time accepts DC input voltage, cost-effective, high PF value, high efficiency, high reliability and operating altitude up to 5000m. These converters offer excellent EMC performance and design refer to UL/EN/IEC/BS EN62368, IEC/EN60335, EN61558, GB4943 standards and they are widely used in areas of industrial, lighting, electricity, security, telecommunications, smart home etc.

Selection Guide						
Certification	Part No.	Rated Output Power (W)*	Nominal Output Voltage and Current (Vo/Io)	Output Voltage Adjustable Range ADJ (V)	Efficiency at 230VAC (%) Typ.	Capacitive Load (µF) Max.
	LMF1000-23B12UH	960	12V/80A	12-14.4	94	40000
1	LMF1000-23B24UH		24V/42A	24-28.8	95	20000
/	LMF1000-23B36UH	1008	36V/28A	36-43.2	95.5	16000
	LMF1000-23B48UH		48V/21A	48-57.6	96	12000

Note: *Under any conditions, the total power of the product should not exceed the rated output power, and the output current should not exceed the rated output current.

1 10		
Innut S	pecifico	itions

Input Specifications						
Item	Operating Conditions	3	Min.	Тур.	Max.	Unit
Innut Voltago Dango	AC input		85		305	VAC
Input Voltage Range	DC input		180		430	VDC
Input Voltage Frequency			47		63	Hz
Input Current	115VAC			10.1		
	230VAC			5.3		
la sub Ourset	115VAC			15		A
Inrush Current	230VAC	Cold start		35		
Der ver Frieden	115VAC		0.99			
Power Factor	230VAC	25 ℃ , full load	0.95			
Leakage Current	240VAC	Contact leakage current	<0.75mA			
Hot Plug		Unavailable			ailable	

Output Specifications						
Item	Operating Conditions	Min.	Тур.	Max.	Unit	
Output Voltage Accuracy	Full load range		±1			
Line Regulation	Rated load		- ±0.5		%	
Load Regulation	230VAC		±0.5			

MORNSUN[®]

MORNSUN Guangzhou Science & Technology Co., Ltd.

2023.12.01-A/1 Page 1 of 15



		12V			120		
Ripple & Noise*	20MHz bandwidth (peak-to-peak value), 25°C	°C 24V/36V			200	mV	
		48V			240	_	
Temperature Coefficient				±0.03		%/ ℃	
Minimum Load						%	
Stand-by Power Consumption	25℃, 230VAC input				12	W	
Hold-up Time	25℃, full load, 115VAC/230VAC			15		ms	
Short Circuit Protection	Constant current limit			Turn off output after delay 3s, recover after restart.			
Over-current Protection	Room temperature			>110% lo, constant current protectic turn off output after delay 3s, recov after restart.			
	12V 24V 36V			14.5 - 16.5V		Output voltage turn off	
Over veltage Protection				29 - 33V			
Over-voltage Protection				43.5 - 49V tu			
	48V		59 - 66V				
Over-temperature	Full load	Over-temperature protection start	55			°C	
Protection**		Over-temperature protection release	50				

Note: *The "Tip and barrel method" is used for ripple and noise test, output parallel 47uF electrolytic capacitor and 0.1uF ceramic capacitor, please refer to enclosed Switching Power Supply Application Notes for specific information; **Output voltage turn off, self-recovery after fault conditions is removed.

Genera	Specificat	ons							
Item		Operating Co	nditions			Min.	Тур.	Max.	Unit
	Input - output	Electric streng	th test for 1min.	, leakage current <5m/	4	4000			
Isolation	Input - 🕀	Electric streng	Electric strength test for 1 min., leakage current < 10 mA			2000			VAC
	Output - 🕀	Electric streng	th test for 1min.	, leakage current <5m/	۹	1750			
	Input - output	Environment t	emperature: 25:	+5 ℃					
Insulation Resistance	Input - 🕀	Relative humi	dity: <95%RH, no			100			MΩ
Reduirance	Output - 🕀	Testing voltag	e: 500VDC						
Operating Te	emperature					-40		+85	°C
Storage Terr	perature					-40		+85	C
Operating H	lumidity				20		90		
Storage Hun	nidity	Non-condensi	Ŋ			10		95	%RH
			110VAC input, with aluminum plate or 23.5CFM fan*	12V/24V/36V/48V	+40 ℃ to +85℃	1.67			
			230VAC	12V	+45 ℃ to +85 ℃	2			
Output Power Derating		input, with aluminum plate or temperature derating 110VAC input,	24V/36V/48V	+50 ℃ to +85℃	2.5			%/ ℃	
			12V (60% start derating)	+40 ℃ to +85 ℃	1				
		without aluminum plate	24V/36V/48V (70% start derating)	+40℃ to +85 ℃	1.167				
		230VAC input,	12V (60% start derating)	+45 ℃ to +85 ℃	1.2				
			without aluminum plate	24V/36V/48V (70% start derating)	+50℃ to +85 ℃	1.75			
		Input voltage	derating		85VAC-180VAC	0.33			%/VAC

MORNSUN®

MORNSUN Guangzhou Science & Technology Co., Ltd.

2023.12.01-A/1 Page 2 of 15



Safety Standard		Design refer to UL/EN/IEC/ BS EN62368-1, EN61558-1, IEC/EN60335-1, GB4943.1			
Safety Class		CLASS I			
MTBF	MIL-HDBK-217F@25°C	≥300,000 h			
Note: "In order to optimize the heat dissipation performance, when the aluminum plate is used for auxiliary heat dissipation, please note: 1. The size of the					

Note: "In order to optimize the heat assignation performance, when the aluminum plate is used for auxiliary heat assignation, please note: 1. The size of the aluminum plate is 450mm x 450mm x 3mm; 2. The surface of the aluminum plate must be coated with thermal grease; 3. The product must be tightly attached to the aluminum plate.

Mechanical Specifications				
Case Material	Metal (AL5052, SGCC)			
Dimensions	240.00 x 115.00 x 41.00mm			
Weight	1625g (Тур.)			
Cooling Method	Free air convection			

Electromagnetic Compatibility (EMC)					
	CE	CISPR32/EN55032	CLASS B		
Emissions	RE	CISPR32/EN55032	2 CLASS B		
	Harmonic current	IEC/EN61000-3-2	CLASS A		
	Voltage flicker	IEC/EN61000-3-3			
	ESD	IEC/EN61000-4-2	Contact ±8KV/Air ±15KV	Perf. Criteria A	
	RS	IEC/EN61000-4-3	10V/m	Perf. Criteria A	
	EFT	IEC/EN61000-4-4	±2KV	Perf. Criteria A	
Immunity	Surge	IEC/EN61000-4-5	Line to line ± 2 KV/line to PE ± 4 KV	Perf. Criteria A	
	CS	IEC/EN61000-4-6	10Vr.m.s	Perf. Criteria A	
	PFMF	IEC/EN61000-4-8	30A/m	Perf. Criteria A	
	Voltage dips, short interruptions and voltage variations immunity	IEC/EN61000-4-11 periods, >95% inte	95% dip 0.5 periods, 30% dip 25 rruptions 250 periods	Perf. Criteria B	

Functional Specific	ations						
Item	Operating Conditions		Min.	Тур.	Max.	Unit	
Output Voltage Regulation			Output voltag	Output voltage adjustable to 50-120% of rated voltage			
Output Current Regulation			Output curre	nt adjustable to	o 20-100% of r	ated current	
	Power on: short circuit		0		0.5		
Remote Control Switch	Power off: or open circuit		2		5	N	
	Sending TTL signal	Power on	4.5		5.5	V	
DC OK Signal		Power off	-0.1		0.5		
Auxiliary Power*	101//0 5 4	Voltage accuracy	±10% (With sh	±10% (With short-circuit protection function)			
	12V/0.5A	Ripple	150mVp-p (W	150mVp-p (With short-circuit protection function)			
Note: *The auxiliary power supply	/ needs to be derated whe		•••				

MORNSUN[®]

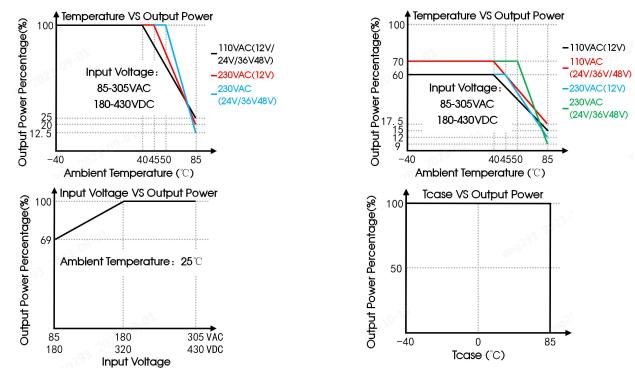
MORNSUN Guangzhou Science & Technology Co., Ltd.



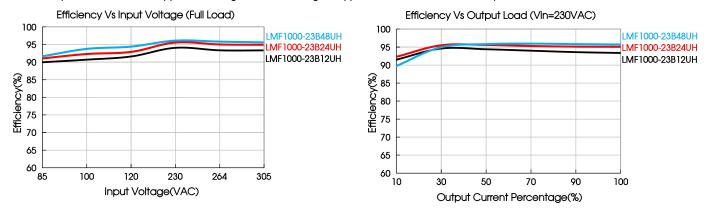
No aluminum plate for heat dissipation

Product Characteristic Curve

With aluminum plate for heat dissipation or 23.5CFM



Note: 1. With an AC input voltage between 85-180VAC/180-320VDC, the output power must be derated as per the temperature derating curves; 2. This product is suitable for applications using natural air cooling; for applications in closed environment please consult Mornsun FAE.

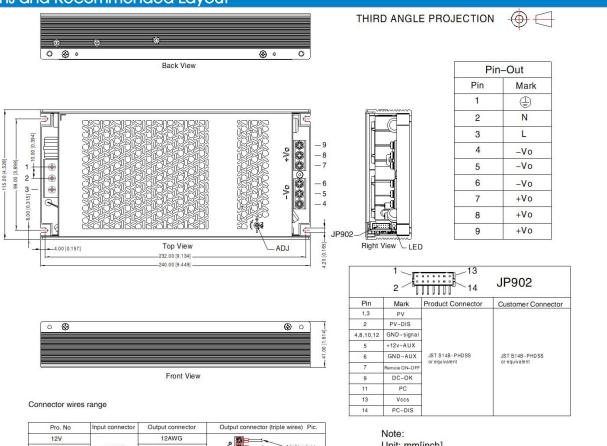




MORNSUN Guangzhou Science & Technology Co., Ltd.







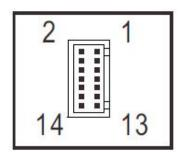
Pro. No	Input connector	Output connector	Output connector (triple wires) Pic.
12V		12AWG	
24V	14AWG	14-12AWG	triple wires
36V/48V		16–12AWG	
Screw/torque	M4.0, Max 0.9N • m	M4.0, Max 0.9N • m	triple wires

Unit: mm[inch] LED: Output status indicator LED ADJ: Output adjustable resistor General tolerances: ±1.00[±0.039]

Client Terminal (JP902)					
Pin	Function	Description			
1,3	PV	Output voltage adjustable pin			
2	PV-DIS	If the output voltage programming function is not active, please short PV (pin1) and PV-DIS (pin2)			
4, 8, 10, 12	GND (Signal)	Negative output voltage signal			
5	+12V-AUX	The auxiliary output voltage to GND-AUX (pin6) is 10.8-13.2V, and the maximum load current is 0.5A. This output is not controlled by the "remote control ON/OFF" signal			
6	GND-AUX	Auxiliary output voltage GND, this signal loop is isolated from the main output (+V&-V)			
7	Remote ON-OFF	The output can be turned on/off by electrical signal or dry contact between remote on/off; Short circuit (0-0.5V): power on; open circuit (2-5V): power off; the maximum output voltage is 5.5V			
9	DC OK	Low level signal (-0.1-0.5V): When the output voltage is \leq 80%±5% High level signal (4.5-5.5V): When the output voltage is \geq 80%±5% The maximum sink current is 10mA			
11	PC	Constant current value adjustable pin			
13	Vccs	Positive output voltage signal			
14	PC-DIS	If the output current programming function is not active, please short Vccs (pin13) and PC-DIS (pin14)			

MORNSUN®





Note:

- 1. For additional information on Product Packaging please refer to www.mornsun-power.com, Packaging bag number: 58220641;
- 2. Unless otherwise specified, parameters in this datasheet were measured under the conditions of Ta=25°C, humidity <75%RH with nominal input voltage and rated output load;
- 3. The room temperature derating of 5° /1000m is needed for operating altitude greater than 2000m;
- 4. All index testing methods in this datasheet are based on our company corporate standards;
- 5. In order to improve the efficiency at high input voltage, there will be audible noise generated, but it does not affect product performance and reliability;
- 6. We can provide product customization service, please contact our technicians directly for specific information;
- 7. Products are related to laws and regulations: see "Features" and "EMC";
- 8. The out case needs to be connected to PE (D) of system when the terminal equipment in operating;
- 9. The output voltage can be adjusted by the ADJ, clockwise to increase;
- 10. Our products shall be classified according to ISO14001 and related environmental laws and regulations, and shall be handled by qualified units;
- 11. The power supply is considered a component which will be installed into a terminal equipment. All EMC tests should be confirmed with the final equipment. Please consult our FAE for EMC test operation instructions.

Mornsun Guangzhou Science & Technology Co., Ltd.

Address: No. 5, Kehui St. 1, Kehui Development Center, Science Ave., Guangzhou Science City, Huangpu District, Guangzhou, P. R. China

Tel: 86-20-38601850 Fax: 86-20-38601272

E-mail: info@mornsun.cn

www.mornsun-power.com

MORNSUN®

MORNSUN Guangzhou Science & Technology Co., Ltd.

2023.12.01-A/1 Page 6 of 15



LMF1000-23BxxUH Series Power Supply Application Note

Content

1. Overview	
1. 1. Dimensions Drawing	
2. Function Manual	8
2.1 Input Requirements	8
2.2 Output Requirements	8
2.3 Start-up timing	9
2.4 Output over-voltage protection(OVP)	9
2.5 Output over-current protection(OCP), peak power	9
2.6 Output short circuit protection(SCP)	10
2.7 Over temperature protection(OTP)	
2.8 Output power derating	11
2.9 Output voltage adjustable	11
2.10 Constant current value adjustable	
2.11 Remote control	13
2.12 DC OK Signal	13
3. Installation requirements	14
3.1 Safety introduction	14
3.2 Installation method	14



MORNSUN Guangzhou Science & Technology Co., Ltd.


2023.12.01-A/1

Page 7 of 15

MORNSUN® MATLOG

1. Overview

1.1 Dimensions drawing



2. Function Manual

2.1 Input requirements

The AC input voltage and DC input voltage must be within the defined voltage range (refer to data-sheet), otherwise the power supply may not work properly or even malfunction.

2.2 Output requirements

Main output

At any voltage value, the maximum output current and power must not exceed the rated/specified value. The output current must not exceed the maximum output current value. (Refer to the output Feature and Common Feature table for details)

MORNSUN[®]

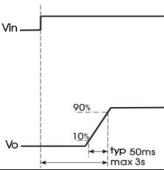
MORNSUN Guangzhou Science & Technology Co., Ltd.

MORNSUN® MATLO

Auxiliary output

The auxiliary circuit supports a maximum current of 0.5A.

2.3 Start-up timing

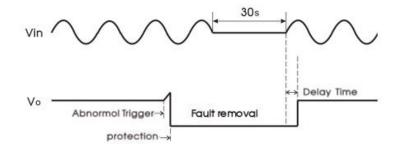


ltem	Operating Conditions		Min.	Тур.	Max.	Unit
Dower off Hold Time	Room temperature,	115VAC		15		
Power-off Hold Time	full load	230VAC		15		ms
Start Delay Time	230VAC, full load				3	S

2.4 Output over-voltage protection (OVP)

Main output

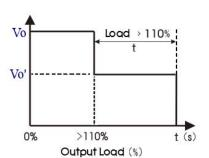
The over-voltage protection function is to close the main output when the output voltage reaches the protection voltage value. When the main circuit over-voltage protection occurs, the main circuit output voltage of the module will be shut off, and the auxiliary circuit output will not be affected. The main circuit output can be restored after disconnecting the input power for at least 30 seconds.



2.5 Output Over-Current (OCP), peak power

Over-current (OCP)

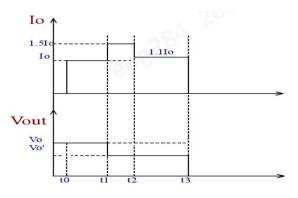
MORNSUN®



MORNSUN[®] M

When the main output current exceeds 110% (min.) of the rated current, the output is closed after the constant current output is 3s (typ.), recover after restart, does not affect the output voltage of the auxiliary circuit.

Peak power:



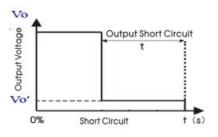
t0--t1 time: output current nominal Io, output voltage nominal Vo;

t1--t2 time: output current lo 'is 150%lo output voltage Vo' <Vo, maintenance time is 10ms;

t2--t3 time: 110% lo constant current output 3s (typ.) after the output is turned off, recover after restart.

2.6 Output short circuit protection (SCP)

When the main circuit output is short-circuited, turn off output after delay 3s, recover after restart.



2.7 Over-temperature protection (OTP)

When the ambient temperature of the power supply exceeds 55°C for a period of time at full load

MORNSUN[®]

MORNSUN Guangzhou Science & Technology Co., Ltd.

operation, the power supply will be shut down and the power supply will return to normal operation after the ambient temperature is reduced to 50° C.

MORNSUN[®] M

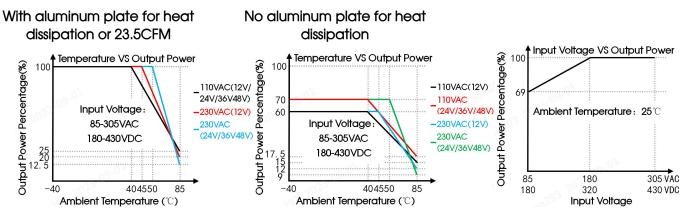
NEATECH (

2.8 Output power derating

When the input voltage is greater than 180VAC (or 320VDC), only need to derate according to the temperature derating curve.

When the input voltage is lower than 180VAC (or 320VDC), the output power will be derated

according to the following input voltage derating curve after temperature derating.



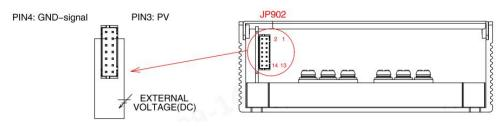
2.9 Output voltage adjustable

Output voltage adjustable (or PV/ Remote voltage adjustment/Remote adjustment/margin

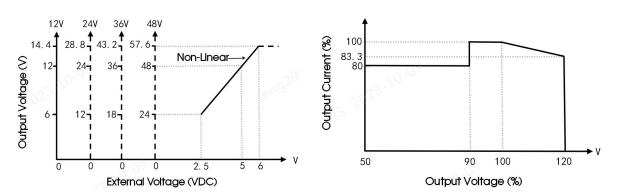
adjustment/dynamic voltage adjustment)

Note: In addition to adjustment by internal potentiometer, the output voltage can also be adjusted by

external voltage



MORNSUN[®]



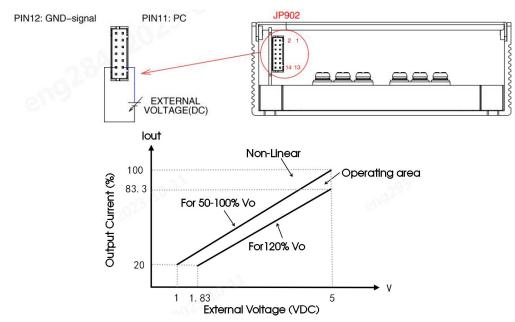
MORNSUN®

*Note 1: By factory default, the output voltage adjustment function is not activated, and PV (Pin1) and PV-DIS (Pin2) are shorted. When this function is not required, keep the PV (pin1) and PV-DIS (Pin2) short-circuited. Otherwise, the power supply will have no output

*Note 2: Keep PV (pin1) and PV-DIS (Pin2) open when this function is required

2.10 Constant current value adjustment

Constant current value adjustment (or PC/ remote current adjustment/Dynamic current adjustment) Note: The output current can be adjusted to 20-110% of the rated current by external voltage



*Note 1: By factory default, the output current adjustment function is not activated, and the Vccs (Pin13) and PC-DIS (Pin14) are shorted. When this function is not required, short-circuit the Vccs (Pin13) and PC-DIS (Pin14). Otherwise, the power supply has no output

*Note 2: Keep Vccs (Pin13) and PC-DIS (Pin14) on when you need to activate this feature

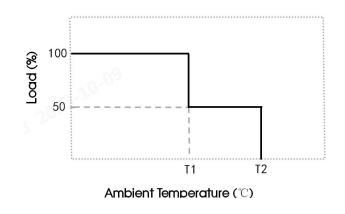
*Note 3: In the overtemperature protection range, the automatic load reduction function works in PC

MORNSUN® MATLC

mode.

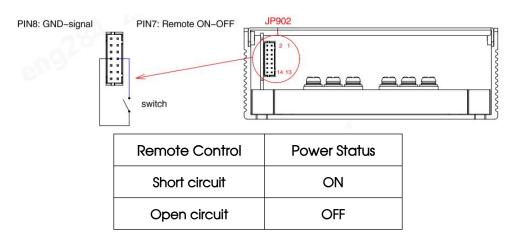
T1(typ.): Maximum ambient temperature at full load

T2(typ.): T1+5°C



2.11 Remote control

Through the "remote control on/off" function, you can control the power supply on/off alone or with other units

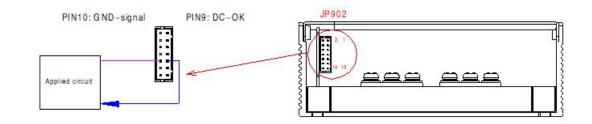


2.12 DC OK signal

MORNSUN®

The DC OK signal is a TTL level signal. The maximum sink current is 10mA, maximum external voltage

5.6V.





DC OK Signal	Power Status	
"High">4.5-5.5V	ON	
"Low"<-0.1-0.5V	OFF	

3. Installation requirements

3.1 Safety introduction

During high voltage operating

- The power supply module is disconnected from the input DC or the AC power and placed for at least one minute before starting to operate it.
- When installing the input wire to the power module, please connect the ground terminal first, and then connect the L line and the N line.
- When removing the input wire, please remove the L wire and the N wire first, and then remove the ground wire.
- When disassembling, make sure that no objects fall into the power module.
- Pay attention to high temperature.
- After the power module is working in a high temperature environment, wait for its shell to cool down before operating.
- This product needs to be installed by professionals and needs to be used with other equipment.

3.2 Installation method

Add aluminum plates and fans as follows

In order to comply with the "derating curve" and "static characteristic curve", the LMF1000-23BxxUH

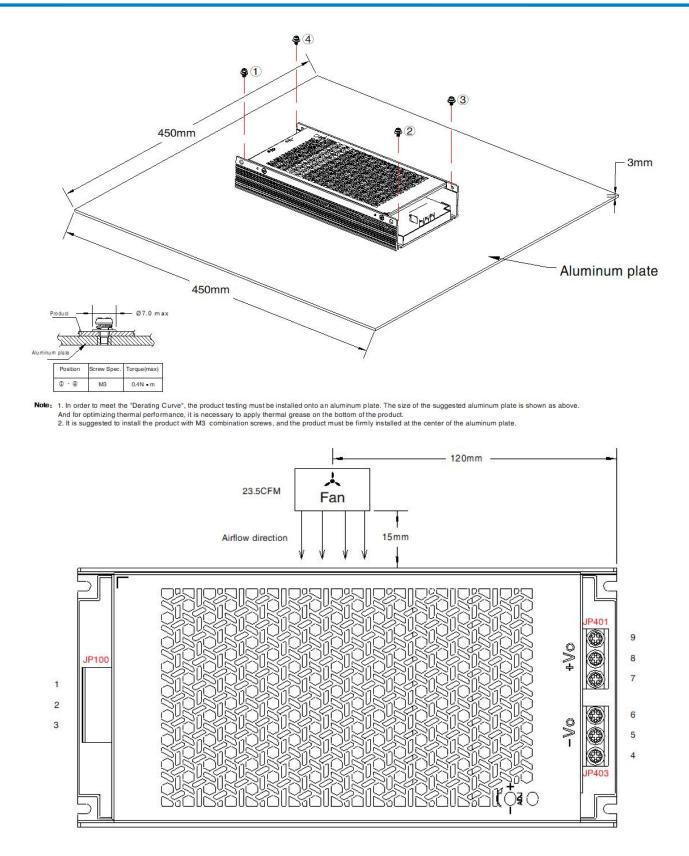
series must be mounted on an aluminum plate (or a case of the same size), the size of the aluminum plate

is 450mm*450mm*3mm, Installation is shown below:

Note in order to optimize the heat dissipation performance, The surface of the aluminum plate must be smooth (or evenly coated with thermal grease), and the power module must be installed in the center of the aluminum plate.



MORNSUN® MATLOG



MORNSUN[®]

MORNSUN Guangzhou Science & Technology Co., Ltd.

2023.12.01-A/1 Page 15 of 15