

November Language Arts word mats

Proud to Be Primary

20 ELA
Worksheets

4 Activities
on Each
Page

26 Skills
Covered

Printable &
Digital

No-Prep &
Versatile

Name: Alex

Date: Nov. 15

Printing
Trace and print the animal words on the lines.

bird bird bird
cat cat cat

Rhyming Words
Spell and draw 2 words that rhyme with acorn.

acorn 1. horn 2. thorn

Capitalization
Rewrite the names of the fall characters starting with a capital letter.

leafy Scaredy
sally Gobble

Phonics
Write the initial sound of the pictures.

b r w

Proud to be PRIMARY • 2015

November Language Arts

word mats

20 Word Mats for each month. Every mat is different.

Each mat covers 4 different language skills and standards.

Seasonal clip art and graphics used to illustrate.

Name: _____ Date: _____

Printing
Trace and print the animal words on the lines.

bird 

cat 

Phonics
Write the initial sound of the pictures.

Rhyming Words
Spell and draw 2 words that rhyme with acorn.

acorn 

1. _____ 2. _____

Capitalization
Rewrite the names of the Fall characters starting with a capital letter.

 leafy  scaredy

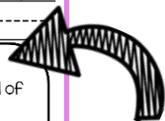
 sally  gobble

Proud to be PRIMARY © 2015

Each section is clearly explained and represented.



A large variety of language arts activities.



Bolded instructions helps kids focus on important information.



Quick review activities to help build fluency with ELA standards.

Name: Ametia

Date: Nov. 28

Syllables

Circle the correct number of syllables for each picture.



turkey
1 2 3



scarecrow
1 2 3



leaf
1 2 3



acorn
1 2 3

Vowels

Write the correct medial short vowel sound for the pictures. The vowels are a, e, i, o, u.



cat



fox



leg



six



rug



top

Blends

Write the correct initial blend at the beginning of each word. Choose from FR, PL, SL, SK, SP, ST blends.



skunk



spider



stick



planet



slippers



fruit

Sentences

Complete the sentences with words that make sense. Remember to use ending punctuation.

1. My mom cooks a
yummy turkey!

2. In the fall, I love to
play in the leaves.

Skills covered in word mats

- ♥ rhyming words
- ♥ sentence structure
- ♥ vocabulary
- ♥ printing
- ♥ punctuation
- ♥ sight words
- ♥ spelling
- ♥ capitalization
- ♥ vowels (short & long)
- ♥ phonics
- ♥ blends & digraphs
- ♥ vowel teams
- ♥ grammar
- ♥ compound words
- ♥ letter sounds

Name: -----

Date: -----

Printing


Trace and print the animal words on the lines.

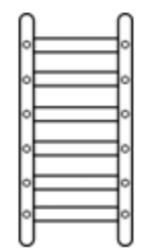
bird

cat

Phonics

Write the initial sound of the pictures.







Rhyming Words

Spell and draw 2 words that rhyme with acorn.

acorn



1. _____

2. _____

Application

Rewrite the names of the characters starting with a capital letter.



leafy



scaredy



sally



gobble

Name: -----

Date: -----

Syllables

Circle the correct number of syllables for each picture.

 turkey
1 2 3

 scarecrow
1 2 3

 leaf
1 2 3

 acorn
1 2 3


Blends

Write the correct initial blend at the beginning of each word. Choose from FR, F, SK, SP, ST blends.


__unk


__id


__ick


__net


__ippers


__uit

Vowels

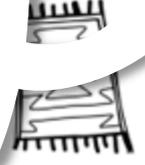
Write the correct medial short vowels for the pictures. The vowels are e, i, o, u.


c_ t


_ x


_ g


s_ x


r_ g


t_ p

Sentences

Complete the sentences with words that make sense. Remember to use ending punctuation.

1. My mom cooks a _____
yummy

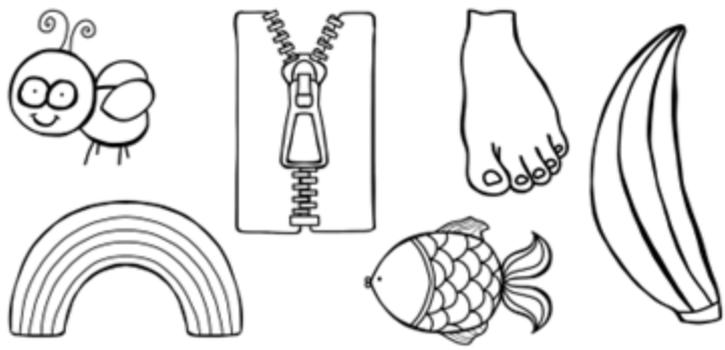
2. In the fall, I love to _____

Name: -----

Date: -----

Phonics

Color words that start with 'f'

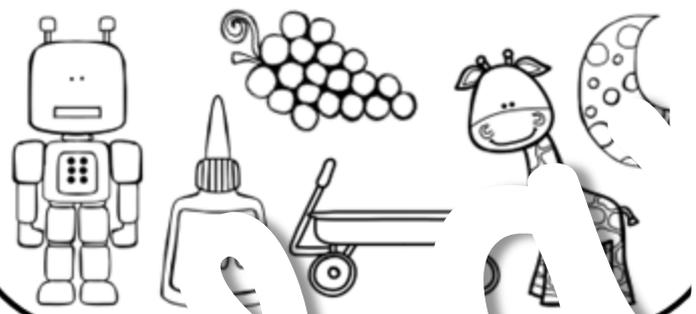


Sight Words

Read, trace, fill letter boxes, and spell sight words.

not not
what what
all all

Color words that start with 'g'



Pronouns

Use the pronoun to replace the noun.

- Mr. L... is a music teacher.
He
- Sally and Tina went for a walk.
They We She



Verbs

Write the correct verb next to the pictures. Use the words from the word list.



WORD LIST: eat, stand, deliver, open

Name: -----

Date: -----

Verbs

Color things that are big.



Sight Words

Find the hidden sight words and use the key to color.

COLOR KEY

- had = orange
- by = red
- what = green
- all = blue
- row = yellow



Sentences

Read each sentence and draw what the picture shows.



Color and draw a fall tree with its leaves changing color.

- Draw a big pile of leaves.
- Draw a flock of birds flying in the sky.
- Draw yourself raking some leaves.
- Color and add your own details!

Digital word mats

Name: _____ Date: _____

Printing

Trace and print the animal words on the lines.

bird _____

cat _____



Rhyming Words

Spell and insert images of 2 words that rhyme with acorn.

acorn

1. _____ 2. _____



Capitalization

Rewrite the names of the Fall characters starting with a capital letter.

leafy _____

sally _____



scaredy _____

gobble _____



Phonics

Write the initial sound of the pictures.







Proud to Be Primary

© 2015 to Present - Eliza Ryan/L, Proud to be Primary

Images to Use in Seesaw word mats

Image files for each sheet are included for use with Seesaw or another secure, password-protected platform for your classroom of students.



Slide1



Slide2



Slide3



Slide4



Slide5



Slide6



Slide7



Slide8



Slide9



Slide10



Slide11



Slide12



Slide13



Slide14



Slide15



Slide16



Slide17



Slide18



Slide19



Slide20



Slide21



Slide22



Slide23



Slide24



Slide25



Slide26



Slide27



Slide28

There is also an interactive PowerPoint file included that you can upload and use in Microsoft Teams.


Name: Kyle

Nouns

Trace the names of the common nouns.



dog



candy



lamp



guitar

Vocabulary

Read, trace, and draw a picture to illustrate the meaning of the word.

turkey



Date: Nov. 2

Opposites

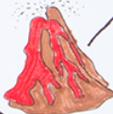
Draw a line to match the pictures to its opposite and trace the words.



closed



cold



slow

Punctuation

Read the sentences and circle the correct ending punctuation. Choose either period (.), exclamation mark (!), or question mark (?).



1. We love pumpkin pie
2. The leaves crunch when we walk on them
3. What are you thankful for

. ! ?
! ? ?
. ! ?

Proud to be PRIMARY © 2015

Proud to be Primary

Use word mats for...

- ♥ Independent reading
- ♥ Reader's Workshop
- ♥ Small group instruction
- ♥ Morning work
- ♥ Literacy centers
- ♥ Fast finishers
- ♥ Assessments
- ♥ Sub-plans
- ♥ Home practice

Why You Need

word mats

- Word Mats are aligned to the **Common Core Standards** and covers **26 skills each month (4 on each page)**.
- Word Mats help **build English Language Arts skills** and provide daily **review and practice in 1st grade** (challenge for K & review in 2nd grade).
- Create a booklet of morning work activities that students can work on independently each morning and build important skills at the same time!
- **20 simple and no-prep worksheets** to engage students with each day.



- **Save time** as your word work activities are ready for you! Great in sub-plans or for your fast finishers!
- This **versatile resource** is great for small group instruction, morning work, literacy centers, home practice, online practice, and more!

"I love these. Such a nice review of essential skills. Can be used in a variety of ways within your classroom."

Date: Nov. 2

Common Nouns
 candy guitar

Vocabulary
 Draw a picture to illustrate the meaning of the word.
 turkey 

Opposites
 Draw a line to match the pictures to its opposite and trace the words.
 closed
 cold
 slow
 

Punctuation
 Sentences and circle the correct ending punctuation (period (.), exclamation mark (!), or question mark (?)).
 pumpkin pie . (.) ?
 crunch when we walk on them . (!) ?
 I am thankful for . (!) ?

Name: Alex

Printing
 Trace and print the animal words on the lines.
 bird bird bird
 cat cat cat

Rhyming Words
 Spell and draw 2 words that rhyme with acorn.
 acorn  1. horn 2. thorn

Capitalization
 Rewrite the names of the fall characters starting with a capital letter.
 leafy  Leafy
 sally  Sally
 scaredy  Scaredy
 gobble  gobble

Name: Ametia

Syllables
 Circle the correct number of syllables for each picture.
 turkey 1 2 3
 scarecrow 1 2 3
 leaf 1 2 3


Blends
 Write the correct initial blend at the beginning of each word. Choose from FR, PL, SL, SK, SP, ST blends.
  

Write the correct word for the picture.
 cat
 six
 rug

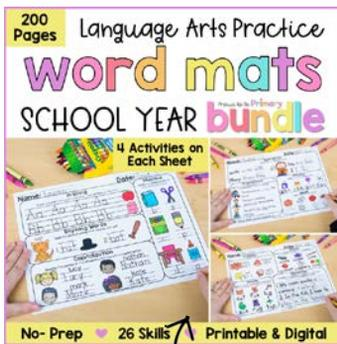
"Great resource for spiral review and filling the gaps for different skills with my ESL students."

Want more word work?

Gain more fun word work activities to use in K-2!



Literacy resources for K-2



Click the images to see literacy resources with
EVERYTHING you need for the whole year!

Want a FREE Sample of word mats?



Click below to GET A FREE SET OF
Word MATS FOR FREE!



I'd love for you to try this
resource with your
students to see if they
are a perfect fit for your
students!

[CLICK HERE TO
GRAB YOUR
FREE SAMPLE!](#)