




Social-Emotional Learning

40 WEEK 3-5 CURRICULUM






















Social-Emotional Learning 3-5

What is Included in this School-Year Bundle:

- 8 differentiated social-emotional learning units (40+ lessons)
- 8 months+ worth of instruction
- Aligns to SEL standards & CASEL's framework
- Detailed lesson plans
- Book lists for each topic













- Follow-up activities & games
- Posters & tools
- Anchor charts
- Writing activities
- Reflection Journals
- Discussion & Challenge cards
- Community building activities










Social-Emotional Curriculum for Grades 3-5 covers


- Self-Awareness
- Selfmanagement
- Growth mindset
- Relationships & Friendship
- Social awareness & empathy
- Kindness
- Respect
- Responsibility
- Proud to Be **Primary**

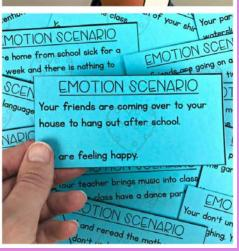














See What's Included

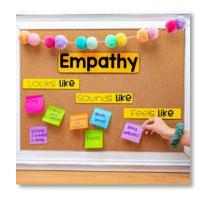
5 Detailed Lesson Plans



Discussion Starters & Challenges



Anchor Charts



Mentor Text List



Reflection Journals



Posters



Proud to be Primary



See What's Included

Writing Activities



Tools



Role Play Cards



Games



Activities



Family Guides



Proud to be Primary

HAS WHAT TEACHERS LOVE!

- This ONE SEL curriculum is all you need to teach older kids in grades 3-5 foundational and important social and emotional skills!
- Use each lesson and follow-up activities to cover a week of SEL instruction anytime of year.
- The curriculum easily extends to an entire year of SEL instruction.
- Facilitate meaningful discussions and keep kids engaged in important activities that build social and emotional skills and grow your classroom community.
- You will save time as the planning is done for you.
- Aligns to CASEL & other SEL standards and covers the most important lessons kids need!
- You will have ALL the materials you need to successfully teach (no need to supplement) SEL!



Teachers Love mind the art





Community building activities get older kids warmed-up and ready for the lesson.

Interactive. detailed lessons for the whole group to complete together.

Use the lesson goal, to guide the lesson.

Teach important SEL vocabulary.

mind+heart - SELF-AWARENESS **Lesson 2 : Communicating Emotions**

Building Activity

Community Bring children into a circle to play "Act It Out". Give a short scenario of a situation causing a certain emotion. Ask one or more children to act it out. Discuss how they expressed that emotion. Encourage children to share appropriate ways to act when feeling a certain way.

Starters

Discussion Use the discussion starters to have conversations with kids. Ask that questions, read the scenarios, and show photos and encourage kids to respond and share their thoughts.

Whole Group Lesson Discussion, Brainstorm, & Anchor Chart Dircus var of handling and communicating emotions rainstum and DON'TS talk respectfully to ad its on't push some nm ni ving Feelings: Tea onding in a soch by stating th

e kid act out the scenarios on task cards. Ask what on is being traved. Ask if someone else wants to act it out differently. hem also practice expressing the emotion using the appropriate language

W-up Reflection Journal: Reflect on the lesson through writing and drawing of

Activities page 2. Complete the prompt or record personal thoughts and ideas Daily Emotions Check-In: Create a ring of mini-emotion cards for epoc child. They can use these as a daily self-awareness check-in. *Express Yourself* Board Game: See the board game instructions.

Lesson Goal

to handle and express emotions appropriately. Use socially acceptable language to communicate feelings.

Vocabulary

ernolon, feeling, communicate, handle,

Lesson Materials

Discussion Starters Anchor chart pieces and chart paper Communicating Feelings poster Emotions scenario cards Reflection Journal

Emotion cards from lesson #1 & ring clips Board game pieces

Discussion starters and lesson challenges to encourage a group discussion and challenge students to take action.

Hands-on activities. reflection journal, games, and tools that build social emotional skills.

All of the materials needed to complete lessons in a list.



Discussion Cards & Challenges

Discussions are a great warm-up to your SEL block or morning meeting. The included discussion cards (questions and scenarios) provide a valuable way to engage kids and have them reflect and respond. Lesson challenges encourage kids to take action. No more coming up with engaging prompts and challenges; these are done for you!



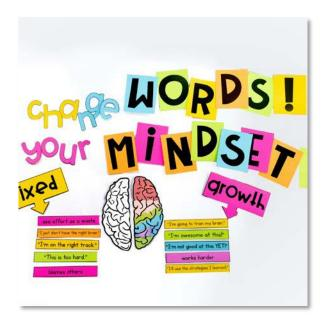




Anchor Chart & Posters

Anchor chart materials are included for every lesson in this curriculum. The lesson plan clearly explains how to use it to support the main lesson. They are helpful to organize your lesson and as a visual for students. Simply print the anchor chart pieces and attach to your poster to get started!







Support Materials

Support materials, such as bulletin boards and student tools, are included in this curriculum. They help children grasp the lesson and build important social-emotional skills. Create and use the tools as needed during your lessons and after to support your students.






Teachers Love mind the art





Writing Activities & Journal

Writing activities and a reflection journal are included to emphasize the lesson topics. Kids will enjoy reflecting on the lessons and books read, and writing about the important topics. You will have differentiated writing templates and journal pages to use and meet your students needs. Just print and go to implement the writing activities quickly and easily!








Activities & Games

There are a variety of follow-up activities included for every lesson. These fun and engaging activities encourage students to build the important social-emotional skills taught in the lesson. There are independent, small group, and partner activities included, such as games, sorting activities, and role play scenario cards.





BONUS: Samily Partnership Guide

Connect with and encourage families to take part in the socialemotional learning development of their child and the concepts you are teaching at school. Each unit includes a printable guide with a letter to families, strategies and activities they can try at home, and a book guide with video links. Send it home before your unit begins. They will thank you!



Use mind heart lessons for

- ♥ SEL block
- Morning meetings
- Whole-class discussions
- Small groups
- Partner activities
- work

Independent

- Early finishers
- Counselor lessons
- Sub-plans
- And much more!

Proud to Be Primary



Teachers Love mind the art



Teachers Love mind the erimary

*** * * Extremely satisfied

This curriculum is so valuable! My students are so excited for our SEL lesson each day. They are engaged and connecting with the content. Everyone should use this!

** * * Extremely satisfied

My students enjoy the lessons and I am thankful that I no longer have to dream up things to do for SEL lessons. This is a must-have!

*** * * Extremely satisfied

Our district gave us an SEL curriculum to use. This is SO MUCH BETTER. Don't tell, but I think I'm going to stop using the "required" materials and start using these which are much more student friendly!

**** 5.0

BUY IT! Don't think about it. Just buy it!

Awesome! Perfectly planned, amazing resouces and everything ready to use. I love it! So do my little ones! :)

**** 5.0


My students love when we have our mind and heart time! This is a superb resource, and if you are thinking twice, just do it!! You won't be disappointed!!

This SEL curriculum is used in over 10 thousand classrooms worldwide!

Learn More About Proud to Be Primary Innind the Control of the Primary Innind the Primary Inni

Learn more about this social-emotional learning curriculum!





Watch the bundle video and check out the individual unit previews to see the photos in action!

self-awareness PRINTABLE UNITED


What is Included in this Resource

- ♥ 5 lessons that include detailed lesson plans
- Each lesson includes community builders, discussion starters, anchor chart, lesson and follow-up activities
- Make an impact in your classroom with lessons and activities that teach important social-emotional skills




LESSON I - Identifying Emotions

Lesson I teaches kids to identify different emotions and what situations cause them. They will learn to recognize that feelings can be felt differently and that they are linked to our thoughts and behaviors.




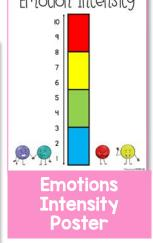







& Challenges











LESSON 2 - Communicating Emotions

Lesson 2 teaches kids to handle and express emotions appropriately. They will practice using socially acceptable language to communicate feelings.



LESSON 3 - Personality Traits

Lesson 3 teaches kids what personality traits are and give personal examples. They will reflect on their own strengths and positive qualities, and describe what makes them successful at school.




LESSON 4 - Confidence & Self-Esteem

Lesson 4 teaches kids about confidence and self-esteem. They will describe why they are important and understand the varying degrees of each. They will learn to use positive self-talk and name things that they are good at.








LESSON 5 - Role Models

Lesson 5 teaches kids to understand what a role model is, the positive qualities they have, and can identify role models in their lives. They will think of ways that they are and can be positive role models to others.



SELF-AWARENESS Unit - mind-heart SOCIAL EMOTION LEARNING 3-5 Curriculum by Proud to be PRIMARY

Reflection Journal

Banner & Pennant Writing


Mentor Text &

Writing Activity

self-management PRINTABLE UNIT Primary

What is Included in this Resource


- ◆ 5 lessons that include detailed lesson plans
- Each lesson includes community builders, discussion starters, anchor chart, lesson and follow-up activities
- Make an impact in your classroom with lessons and activities that teach important social-emotional skills



LESSON I - Self-Regulation & Calming

Lesson I teaches kids to recognize their own personal cues and triggers for certain emotions. Kids will learn to

identify and use self-regulation and calming strategies when necessary.
















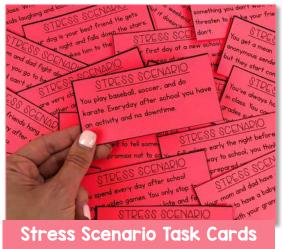


LESSON 2 - Handling Stress

Lesson 2 teaches what stress is, the positive and negative types of stress, and its impact. Kids will learn ways to manage stress and create and implement a plan to handle stress.









LESSON 3 - Mindfulness

Lesson 3 teaches kids about mindfulness and different ways they can be mindful. Kids will practice and learn to use mindfulness strategies daily.





& Challenges



What is Mindfulness?





"I am Mindful" Writing

Lesson Plan


entify ways they can be mindful. Use

Mindful Bingo: Select mindfulness choices from the bingo 'menu' card.

"Mindful Me" Cards: Use the cards to promote mindful minutes daily.

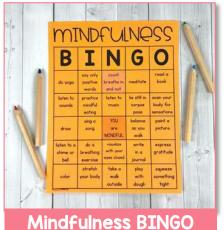
Lesson Materials

Anchor chart pieces and chart paper 'I am Mindful' template Mindful Bing:









Self-Management Unit - mind+heart SOCIAL EMOTION LEARNING 3-5 Curriculum by Proud to be PRIMARY

LESSON 4 - Impulse Control

Lesson 4 teaches kids to understand what impulses are and identify why it's important to have self-control. Kids will strive to control their own impulses and have self-control daily.



Board Game

Impulse Control Scenario Task Cards

Kite Craftivity


'If Everybody Did That'

Book & Comic Activity

LESSON 5 - Personal Safety

Lesson 5 teaches kids to understand what personal safety means and identify ways to keep oneself safe. Kids will

learn to identify and use a safety network.





Lesson Plan













Safety Network Chart & Pledge



Self-Management Unit - mind-heart SOCIAL EMOTION LEARNING 3-5 Curriculum by Proud to be PRIMARY

growth mindset PRINTABLE UNIT


What is Included in this Resource

- ◆ 5 lessons that include detailed lesson plans
- Each lesson includes community builders, discussion starters, anchor chart, lesson and follow-up activities
- Make an impact in your classroom with lessons and activities that teach important social-emotional skills



LESSON I - Fixed Versus Growth Mindsets


Lesson I teaches kids to understand what a fixed and growth mindset is and identify ways to change their mindset (statements, behaviors, etc.). Kids will be encouraged to show a growth mindset in discussions and activities.









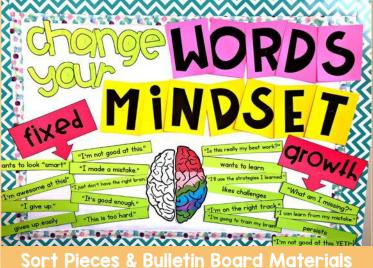











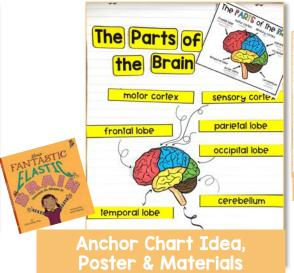


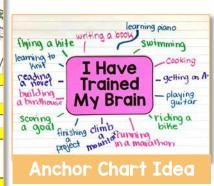
LESSON 2 - The Brain

Lesson 2 teaches kids to identify the different parts of the brain, what they are called and what each part does. Kids will understand that the brain changes and grows as they learn new things and work through challenges.





















Growth Mindset Unit - mind+heart SOCIAL EMOTION LEARNING 3-5 Curriculum by Proud to be PRIMARY


LESSON 3 - Mistakes & Challenges

Lesson 3 teaches kids to identify and describe how mistakes, failures, and challenges are positive and help them learn new things.



















LESSON 4 - Grit & The Power of YET

Lesson 4 teaches kids to understand what grit and related words mean. They will understand and connect to the concept of the power of YET. They will learn strategies that can help them show grit when things are difficult.











Power of YET Lesson Materials











LESSON 5 - S.M.A.R.T. Goal Setting


Lesson 5 teaches kids to describe what a SMART goal is and why goal setting is important. They will learn to set goals, create a strategy, stick to a plan, and reflect.






Discussion Starters & Challenges







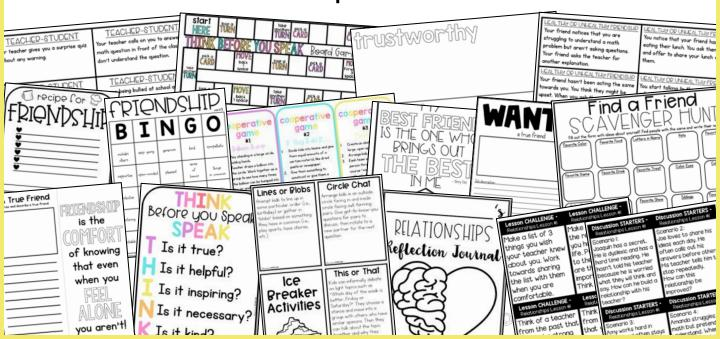




relationships PRINTABLE UNIT Primary


What is Included in this Resource


- ◆ 5 lessons that include detailed lesson plans
- Each lesson includes community builders, discussion starters, anchor chart, lesson and follow-up activities
- Make an impact in your classroom with lessons and activities that teach important social-emotional skills




LESSON I - Teacher-Student Relationships


Lesson I teaches kids to understand what a relationship is and why the teacher-student one is important. They will work on this relationship together through get to know you activities and open discussions.














& Survey





Relationships Unit - mind+heart SOCIAL EMOTION LEARNING 3-5 Curriculum by Proud to be PRIMARY

LESSON 2 - Communication Skills

Lesson 2 teaches kids to understand the importance of effective communication skills in building relationships. They

will practice and demonstrate these skills with others.







Anchor Chart Idea

Lesson Plan





& Practice Activity



Relationships Unit - mind+heart SOCIAL EMOTION LEARNING 3-5 Curriculum by Proud to be PRIMARY

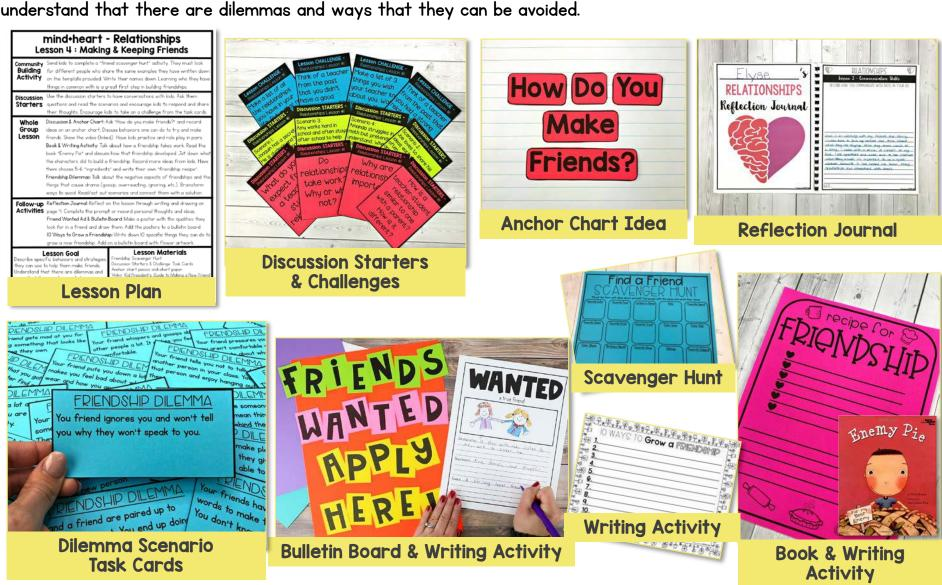
LESSON 3 - What is a Friend?

Lesson 3 teaches kids to describe what a friend is and they qualities they posses. They will identify ways that they can be a good friend and work towards that goal.




LESSON 4 - Making & Keeping Friends


Lesson 4 teaches kids to describe specific behaviors and strategies they can use to help them make friends. They will understand that there are dilemmas and ways that they can be avoided.



LESSON 5 - Collaboration & Teamwork

Lesson 5 teaches kids to understand the importance of collaboration and teamwork in the classroom. They will work cooperatively with others for a common goal.








Lesson Plan








Relationships Unit - mind+heart SOCIAL EMOTION LEARNING 3-5 Curriculum by Proud to be PRIMARY

Social awareness PRINTABLE UNITED The second secon


What is Included in this Resource

- 5 lessons that include detailed lesson plans
- Each lesson includes community builders, discussion starters, anchor chart, lesson and follow-up activities
- Make an impact in your classroom with lessons and activities that teach important social-emotional skills




LESSON I - Social Cues & Expectations

Lesson I teaches kids to understand what social expectations are and attempt to follow them. They will learn and understand what social cues are and how they are used to communicate messages differently.








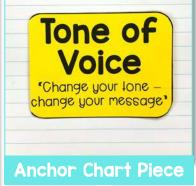




Lists



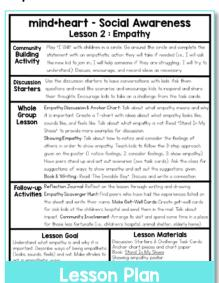





Tone of Voice Game


LESSON 2 - Empathy

Lesson 2 teaches kids to understand what empathy is and why it is important. They will describe ways of being empathetic (looks, sounds, feels) and ways that are not. They will be encouraged to act in empathetic ways.




















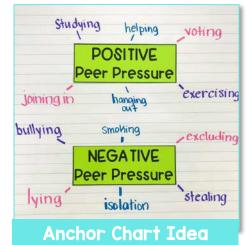


LESSON 3 - Peer Pressure

Lesson 3 teaches kids to understand what peer pressure is and share good and bad examples from their knowledge and experience. They will learn strategies of how to avoid and respond to negative peer pressure.

















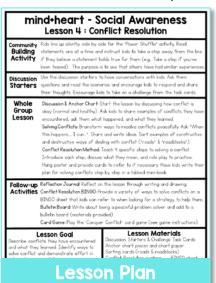




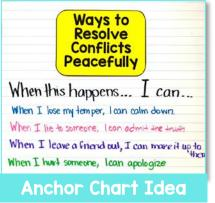
Social Awareness Unit - mind+heart SOCIAL EMOTION LEARNING 3-5 Curriculum by Proud to be PRIMARY

LESSON 4 - Conflict Resolution

Lesson 4 teaches kids to identify ways to solve conflict and demonstrate effort in solving them peacefully. They will describe conflicts they have encountered and what they learned.









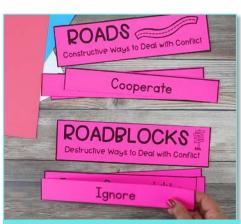


Tabbed

Booklet







Ways to Deal with **Conflict Sort**



Writing Activity

Card Game

Solving Conflict BINGO

LESSON 5 - Anti-Bullying

Lesson 5 teaches kids to understand what bullying is and what it is not. They will learn to demonstrate ways to stand up to and stop bullying behavior. They will be encouraged to actively attempt to stop bullying when they encounter it.








Bullying Scenario & Photos





bullying scenarios together (photo and description cards). Kids help the victir sing the strategies taught. Use response strategies when acting out sce

Follow-up Reflection Journal Reflect on the lesson through writing and drawing Activities Erased Meanness Try this pawarful whiteboard activity, with the group Anti-Bullying Pledge: Fill out a pledge to stand up to bulles with details ab


Lesson Plan








Poster



RINGHESS PRINTABLE UNIT Primary

What is Included in this Resource

- ♥ 5 lessons that include detailed lesson plans
- Each lesson includes community builders, discussion starters, anchor chart, lesson and follow-up activities
- Make an impact in your classroom with lessons and activities that teach important social-emotional skills




LESSON I - What is Kindness?

Lesson I teaches kids to understand what kindness is and what it means to be a kind person. They will describe and demonstrate ways of being kind to others and make an effort to show kindness to others each day.



Discussion Starters

& Challenges






Lesson Goal

ons to be a kind person. Describe and

Kids notate around to each other's spot and write a kind note about that pers Kindness Bulletin Board: Add writing and posters on a board (materials provide






Anchor Chart Idea



LESSON 2 - Gratitude


Lesson 2 teaches kids to describe what gratitude means and the importance of giving thanks. They will be encouraged to give thanks and appreciate what they have. They will practice giving gratitude daily.



Lesson Plan









Scavenger Hunt








YOU

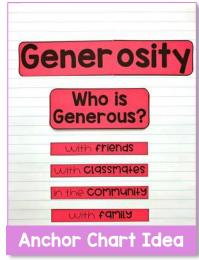


LESSON 3 - Generosity


Lesson 3 teaches kids to describe what it means to be generous and identify different ways one can be generous. They will make intentions to be more generous and giving through actions and projects.













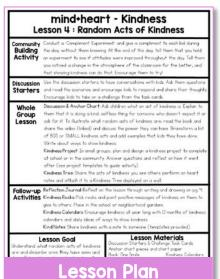




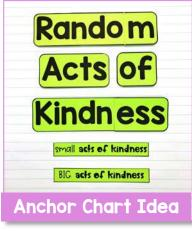


LESSON 4 - Random Acts of Kindness

Lesson 4 teaches kids to understand what random acts of kindness are and to describe ones they have seen and done. They will be encouraged to take action in being kind and perform different acts of kindness everyday.



















Kindness Notes

LESSON 5 - Bucket Filler Classroom

Lesson 5 teaches kids to understand the differences between a bucket filler and bucket dipper, as well as what's needed to be a bucket filler. They will be encouraged to make an effort to be a bucket filler each day.







Task Cards














PRINTABLE UNIT Printing

What is Included in this Resource

- ◆ 5 lessons that include detailed lesson plans
- Each lesson includes community builders, discussion starters, anchor chart, lesson and follow-up activities
- Make an impact in your classroom with lessons and activities that teach important social-emotional skills



LESSON I - What is Respect?

Lesson I teaches kids to describe what respect is and explain it in terms of the 'Golden Rule'. Video links are provided




Activity

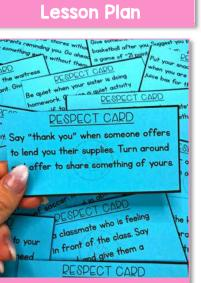
Respect Bulletin Board

Mantra Posters and Cards

LESSON 2 - Showing Respect

Lesson 2 teaches kids to describe and demonstrate ways to show respect. They will learn to understand and describe the differences between disrespect and respect.




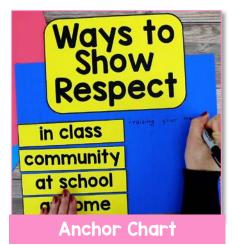


Scenario Cards



Discussion Starters & Challenges













Respect Oath Contract & Parent Letter



LESSON 3 - Integrity & Honesty

Lesson 3 teaches kids to describe what honesty means and how that relates to integrity. They will be encouraged to

demonstrate honesty and integrity in their actions and words.




Lesson Plan



& Challenges

What is Honesty? What is Integrity? Ways to Be Honest **Anchor Chart Idea**







Poster & Pamphlet **Templates**



LESSON 4 - Appreciating Differences

Lesson 4 teaches kids to understand and show appreciation of the differences and similarities they each possess. They will define related terms and make connections during discussions.


mind*heart - Respect Lesson 4: Appreciating Differences mmunity | Nove kids look through registers of elegate fulfidling children processed to their as offerent ways and of different londs of people working and playing together. Use these images to create a class collage colled "Vide Respect Differences". ICLUSTION. Use the discussion starters to have open conversations with children. Ask the apactions, read the sciencies, and show the photos one at a time and encourage children to respond and share their thoughts. Whole Discussion. Another Chent. IL Writing Tisk doubt how veryon deserves.

Group

respect and equal treatment despite how they are different (gender ethnicity, culture, language, abilities, etc.). Emphasize that things that make them different, make them special. Brainsform ways they are unique on Vocabulary: Give pairs of students one of the important terms on a sheet paper. Have them define, illustrate, include an example, and teach the class the meaning of their word. Post the words and use during future discussion Book & Discussion: Read a few of the books or show videos of the readings (linked). Have discussions about the experiences of the characters and encourage kids to make connections to their own lives. Write about one or more of the stories using the specific template for a particular book. Share a Story: Ask kids to bring in something from home that represents a part of their culture and/or background. Send the provided letter home to explain. Have them share that item with the group. Encourage kids to ask questions in order to appreciate and learn more about their peers. "A Day in the Life" Interview: Kids interview a peer to get to know the similarities and differences that they possess with each other. Complete a Venn Diagram together: Using those ideas, write a story about a day in the

Lesson Plan





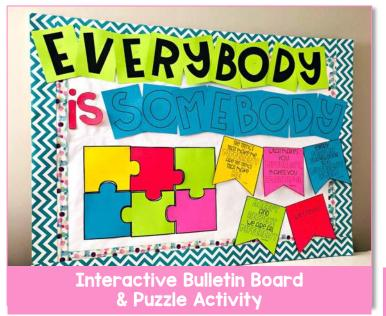







LESSON 4 - Appreciating Differences

Lesson 4 teaches kids to understand and show appreciation of the differences and similarities they each possess. They will define related terms and make connections during discussions.













LESSON 5 - Stereotyping

Lesson 5 teaches kids to define stereotypes and describe different types of stereotypes. They will explain how they can influence attitudes and how they can lead to problems.

















PRINTABLE UNIT PRIMARY


What is Included in this Resource

- ◆ 5 lessons that include detailed lesson plans
- Each lesson includes community builders, discussion starters, anchor chart, lesson and follow-up activities
- Make an impact in your classroom with lessons and activities that teach important social-emotional skills




LESSON I - What is Responsibility?

Lesson I teaches kids to understand what responsibility means by them lots of giving examples. They will learn to describe a responsible person and the behaviors they possess.

















LESSON 2 - Being Responsible

Lesson 2 teaches kids to describe ways to be responsible and ways that they are responsible in their own lives. They will understand what it means to take responsibility for their actions. Make a plan to be responsible in the future.







Lesson Plan


Bucket List Writing

Buickel List










Responsibility Unit - mind+heart SOCIAL EMOTION LEARNING 3-5 Curriculum by Proud to be PRIMARY


LESSON 3 - What is Leadership?

Lesson 3 teaches kids to understand what leadership is and describe what makes a good leader. They will define a leader in terms of positive traits.











to Color & Hang



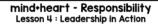




LESSON 4 - Leadership in Action

Lesson 4 teaches kids to describe and demonstrate ways that they can be a leader. They will take action to be a

leader and show leadership skills daily.



Group

at they can be a kid leader on the template provided. Video Creation: To small arouns using an available device, kids

president" style videos. They will take the list that they wrote and plan how or any other way they come up with Planning templates provided Leadership Oath & Plan Kids write a "Leader Oath" that includes so


Leadership Role: Kids apply for a leadership role in the classroom. Create a lis as a class of the "jobs" or roles that need to be done regularly. Kids apply for

Lesson Plan


Discussion Starters & Challenges








Writing Idea



Leadership Role **Application & Hired** Cards









Responsibility Unit - mind+heart SOCIAL EMOTION LEARNING 3-5 Curriculum by Proud to be PRIMARY

LESSON 5 - Decision-Making

Lesson 5 teaches kids to describe what decision making is and how to make thoughtful decisions (with a clear understanding of choices and consequences). They will describe and use the STAR decision making model.

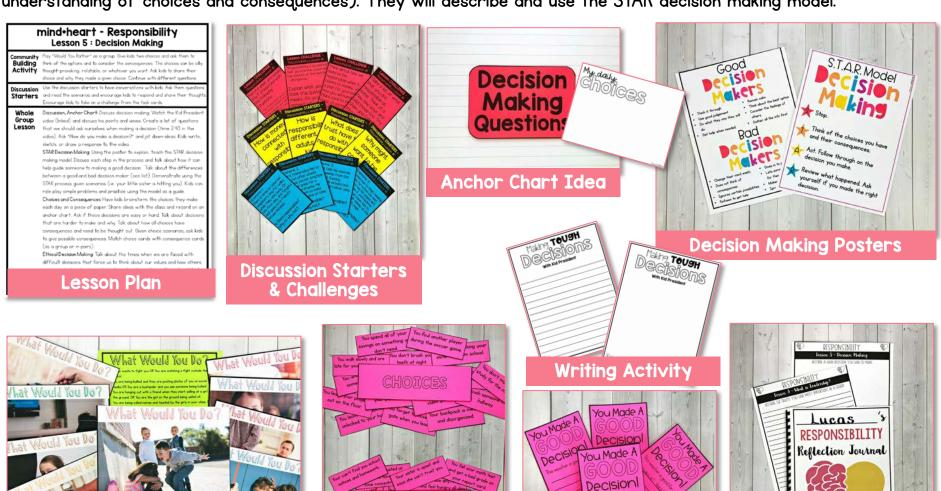


Photo Scenario Cards

Sorting Activity

Good Decision

Vouchers

Reflection Journal



The mind+heart social and emotional learning curriculum was designed to help teachers instruct young children to develop emotional literacy, self-control, and social competence. The ultimate goal is for primary aged children to develop a healthy sense of self and positive peer relations, that will continue throughout their lives. Children will learn to express their emotions appropriately, solve problems, develop a "growth mindset", build relationships, and be thoughtful citizens who take responsibility and show respect.

mind+heart includes a variety of thought provoking lessons and discussions, community building ideas, and engaging activities to help build important social and emotional skills. Children will have many opportunities to learn, practice, and develop SEL through a variety of lessons and activities. Teachers are provided with all lesson materials, instructions, and a layout that is simple and easy to implement. mind+heart is a flexible SEL curriculum that can be taught when teachers have time, while the recommendation is to teach a lesson once to twice or more a week.

mind+heart is research based and loosely aligns to the CASEL framework of the 5 core competences for SEL. It provides educators with an affordable option that is comprehensive and appropriate for the K-2 classroom.



RELATED RESOURCES

Click on any teacher resource to see more details in store!






Use both together to enhance learning and provide a meaningful SEL program.



BEST SELLING teacher resources

Click on any teacher resource to see more details in store!

































Head to www.shopproudtobeprimary.com for a complete listing of resources.