

#### Discussion Cards

### Games

Journal

Posters

Proud to Be Primary

# Kindness Unit See What's Included

- 5 detailed, research-based lessons and plans
  - Lesson Topics: What is Kindness?; Gratitude; Generosity & Giving; Random Acts of Kindness; Bucket Filler Classroom
- Discussion/Challenge cards
- Community building activities
- Anchor charts
- Activities & games
- Tools & posters
- Refection journal





### 5 Detailed Lesson Plans

mind+heart - Kindness Lesson I : What is Kindness?				
Communit Building Activity	with each otherts name in it. V	ractice a tworelt handshake and a greeting then ready, have all lists do their handshakes is and teach each other your handshakes.		
Discussion Starters Challenge	questions and read the scenar	have convertations with kids. Ask them ion and encourage kids to respond and share s to take on a challenge from the task cards.		
Whole Group Lesson	the idea and words that lade a Kochana' and show the visite (1 vide) "that makes shoulp prove Share and discuss. Bals write at Kondess Dath (rephases that workglose that you go theractions the community. Take those idea class. How lade copy the anthe Kondews Samatris. Art and all land or unlend actions. Share idl	hard A in Visit as a colours? and insensitive have on an outvort out A flash the look 'Sash- ideal' Decaus such and their memory and a look is the new flash and a part here load and they first reduce starting parson- theory limits as a maperized energity and in . Strags Bray can do aday at about Namo, and a of any in A flash at aday at about Namo, and and any in A flash and a starting and a flash of the starting and document flasher the system of the start of the start flasher at a second document and the limit and in the lastem Stragge at attrage in g (1).		
	Mantra Poeters & Bookmarks: R Color and hang the poeters, an Kind Heart Actuaty: Oue each is Kids rotate around to each other	The teams triviage anting and aroung on pp. 1 load and reflect on the aptive should induce d use the bookmarks as a daily reminder. It is pay heart out out to put on their deal. I've spot and are the skind network should that person- ting and posters on a board (inducing provide).		
means to be demonstrate Make an effo each day	Lesson Goal wat knows is and what it sind person. Describe and ways of being kind to others, of to show kindwas to others Vocabulary Lucked, wath, wathro	Lesson Adherids Dimanue Cher Schlaber Las Carde Ander der Egnerstad frei der Geste Kole <u>Ent-Vinlen</u> Soner inte orde Viele <u>20. Thene Willend Son Mere Offen</u> Bahr bard enderstä Colesse eth Inspilot Kolesse eth Inspilot		

### Mentor Text List



Discussion Starters & Challenges



#### Anchor Charts



### **Reflection Journal**



Posters





#### Writing Activities



#### Tools



#### Role Play Cards



#### Calendars



#### Activities



### Family Guide



## This kindness unit covers IMPORTANT topics

- What is Kindness?
- Gratitude
- Generosity& Giving
- Random
  Acts of
  Kindness
- Bucket Filler
  Classroom



# This kindness Unit HAS WHAT TEACHERS LOVE!

- This ONE SEL unit is all you need to encourage gratitude, generosity, and random acts of kindness with kids!
- Use each lesson and follow-up activities to cover a week of SEL instruction anytime of year.
- The unit easily extends to an entire month of SEL instruction.
- Facilitate meaningful discussions and keep kids engaged in important activities that build social and emotional skills and grow your classroom community.
- You will save time as the planning is done for you.
- Aligns to important SEL standards and covers the most important lessons kids need!
- You will have ALL the materials you need to successfully teach (no need to supplement)!



# Teachers Love mind heart

### Amy P. 💣

## $\star\star\star\star\star$

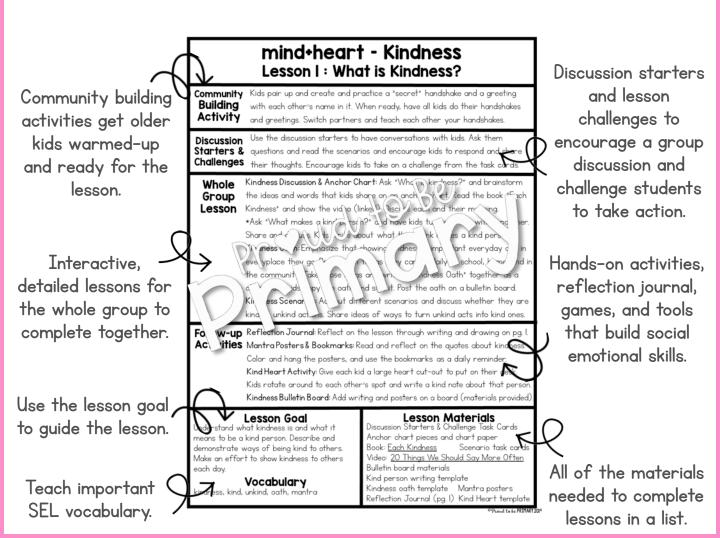
"This was a great resource to use in a self-contained classroom that was really struggling with kindness, respect and getting along. This had a great framework and was easy to implement. Students were able to reference previous lessons throughout the year and were really thoughtful during the activities. "

# KINDNESS SCENARIO

Your teacher is teaching a science lesson and asks for ideas from the class. A classmate shares and you make a face behind their back.

Our SEL units are enjoyed in thousands of classrooms worldwide! KINDNESS SCENARIO You notice a few kids sitting by themselves in the lunchroom. You laugh and tell them they have no friends.

# **Kindness Unit** See a Lesson Plan Up-Close





# **Discussion Cards & Challenges**

Discussions are a great warm-up to your SEL block or morning meeting. The included discussion cards (questions and scenarios) provide a valuable way to engage kids and have them reflect and respond. Lesson challenges encourage kids to take action. No more coming up with engaging prompts and challenges; these are done for you!







# **Anchor Chart & Posters**

Anchor chart materials are included for every lesson in this unit. The lesson plan clearly explains how to use it to support the main lesson. They are helpful to organize your lesson and as a visual for students. Simply print the anchor chart pieces and attach to your poster to get started!







# **Support Materials**

Support materials, such as bulletin boards and student tools, are included in this unit. They help children grasp the lesson and build important social-emotional skills. Create and use the tools as needed during your lessons and after to support your students.






kindness Unit

# Writing Activities & Journal

Writing activities and a reflection journal are included to emphasize the lesson topics. Kids will enjoy reflecting on the lessons and books read, and writing about the important topics. You will have differentiated writing templates and journal pages to use and meet your students needs. Just print and go to implement the writing activities quickly and easily!



kindness Unit

# **Activities & Games**

There are a variety of follow-up activities included for every lesson. These fun and engaging activities encourage students to build the important social-emotional skills taught in the lesson. There are independent, small group, and partner activities included, such as games, sorting activities, and role play scenario cards.





**Kindness Unit** BONUS: Family Partnership Guide

Connect with and encourage families to take part in the socialemotional learning development of their child and the concepts you are teaching at school. This unit includes a printable guide with a letter to families, strategies and activities they can try at home, and a book guide with video links. Send it home before your unit begins. They will thank you!

<section-header><section-header><section-header><section-header><section-header><section-header><section-header><section-header><section-header><section-header><section-header></section-header></section-header></section-header></section-header></section-header></section-header></section-header></section-header></section-header></section-header></section-header>	Social-Emotional Learning FAMILY PARTNERSHIP GUIDE	<text><text><text><text><text><image/><image/><image/><image/><text></text></text></text></text></text></text>	ind a licensing and like diverse is and when it means to be a kind. protocol means and the importance of giving protocol means and the importance of giving ways one can be generous. in at it means to be a kind. there undenstanding and space of <i>architudes</i> <sup>2</sup> <i>be generous</i> <sup>2</sup> <i>be there yeare of the sing</i> <i>in at the year of the sing</i> <i>be there year</i> <sup>2</sup> <i>be there year<sup>2</sup> <i>be there year</i><sup>2</sup> <i>be there year</i><sup>2</sup> <i>be the year </i></i>
---	---	--	---

kindness Unit for your

Use the

- SEL block
- Morning meetings
- Whole-class discussions
- Small groups
- Partner activities
- Independent work
- Early finishers
- Counselor lessons
- Sub-plans
- And much more!



## Proud to Be Primary Teachers Love mind heart

Andrea B. 🧭

 $\star \star \star \star \star$ 

that you are grateful for?

Why?

"These units are AMAZING!!! My 4th graders really like them and they have helped my students a lot this year! Thank you so much for making them!"

Our SEL units are enjoyed in thousands of classrooms worldwide!

# Learn More About

Learn about teaching socialemotional learning effectively in K-2 with our SEL curriculum.

CLICK to learn more!








Click the image to see the SEL 3-5 curriculum BUNDLE with EVERYTHING you need for a year of SEL!

# Want a FREE Sample of mind heart?

SIGN UP TO GET AN SEL LESSON & MATERIALS FOR FREE!





I'd love for you to try a sample of the MIND+HEART SEL Curriculum with your students to see if it is a perfect fit for you and your students!

> CLICK HERE TO GRAB YOUR FREE SAMPLE!

# BACKGROUND

The mind+heart social and emotional learning curriculum was designed to help teachers instruct young children to develop emotional literacy, self-control, and social competence. The ultimate goal is for primary aged children to develop a healthy sense of self and positive peer relations, that will continue throughout their lives. Children will learn to express their emotions appropriately, solve problems, develop a "growth mindset", build relationships, and be thoughtful citizens who take responsibility and show respect.

mind+heart includes a variety of thought provoking lessons and discussions, community building ideas, and engaging activities to help build important social and emotional skills. Children will have many opportunities to learn, practice, and develop SEL through a variety of lessons and activities. Teachers are provided with all lesson materials, instructions, and a layout that is simple and easy to implement. mind+heart is a flexible SEL curriculum that can be taught when teachers have time, while the recommendation is to teach a lesson once to twice or more a week.

mind+heart is research based and loosely aligns to the CASEL framework of the 5 core competences for SEL. It provides educators with an affordable option that is comprehensive and appropriate for the K-2 classroom.