
Daily Listening Practice Istening Incots for February



20 Fun Listening Activities

3 Types of Activities

Relatable Topics

Checklists to Stay on Track

No-Prep & Versatile


Type I: Listen & Color Stening mary Proud to Be Primary

Students listen to each step given or read it themselves.

They color the picture and complete the tasks as described.

Children need listening ears, a pencil, and crayons to complete.

Backgrounds, topics, and tasks are relatable to children.



Each Mat is labeled to keep track.
Instructions are provided on each page.

Use as an assessment tool to check listening skills and ability to follow directions.


Clear and specific steps to complete in the picture provided.

Name:----

Date:

Listen & Color #6 - Valentine's Day Party

Read and listen to each step below. Color the picture and complete the tasks c ribert



- Write 'Happy alentine's Day' on the whiteboard and color the frame.
- Color 2 hearts on the wall red.
- Color the girl sitting on the carpet.

- OColor the 1 le and the treats on top.
- Color the boy at the pink mailbox.
- Color the bag on the ground purple.
- Color the carpet 3 different colors.

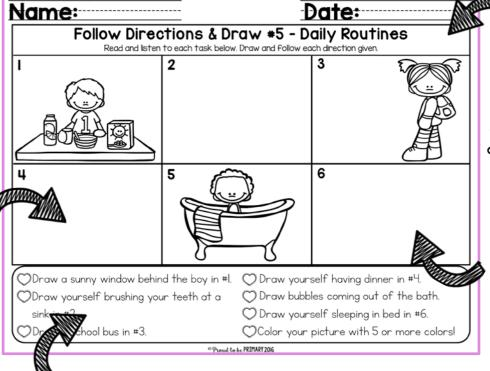
Type 2: Follow Directions & Draw Directions & Dr

Students listen to each task given or read it themselves.

They draw the picture by following the directions given.

Children need listening ears, a pencil, and crayons to complete.

Backgrounds, topics, and tasks are relatable to children.



keep track.
Instructions
are provided
on each page.

Each Mat is


labeled to

Use as an assessment tool to check listening skills and ability to follow directions.

Clear and specific items to draw to complete in the picture provided.

Name:

Date:



- ODraw a sunn, indow behind the boy in #1.
- Onaw yourself brushing your teeth at a sink in #2.
- ODraw a school bus in #3.

- O Draw y having dinner in #4.
- ODraw busples coming out of the bath.
- ODraw yourself sleeping in bed in #6.
- Color your picture with 5 or more colors!


Type 3: Visualize & Draw Stening mots

Students read, listen to, and visualize the story given.

They draw and color a detailed picture of the story.

Children need listening ears, a pencil, and crayons to complete.

2 variations of backgrounds are provided: One blank and one with an image to help.




The 100th day of school is my favorite day! I bought a collection of 100 stickers. I counted them in groups of 10. We made towers with 100 blocks and 100 steps. We also dressed up like we were 100 years old.

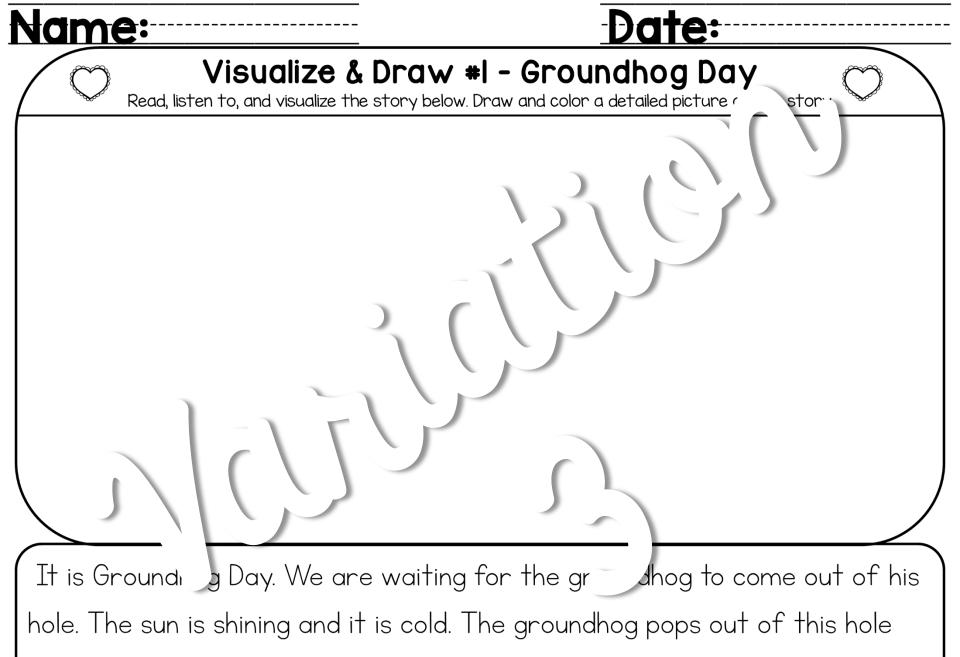
@ Daniel to Le PRIMARY 2016

Visualize the story as it is being read or read it independently.


Each Mat is labeled to keep track.
Instructions are provided on each page.

Use as an assessment tool to check listening skills and ability to follow directions.





and looks around. He sees his shadow. We will have 6 more weeks of winter.



Use listening mats for...

- Independent work
- Whole group activities
- ♥ Small group
 - instruction
- Literacy centers

Morning work

- Fast finishers
- Assessments
- ♥ Sub-plans
- Home practice


Why You Need Istening mats

- This ONE ELA resource is all you need to build listening skills through repeated following directions activities all school year.
- Help students build reading comprehension skills by following the instructions on each page.
- 20 engaging listening activities provide variety and keep interest high!
- Save time as your listening activities are ready for you!
- This no-prep, versatile resource is great for independent work, whole group activities, small groups, subplans, morning work, literacy centers, home practice, and more!





Learn More About istening mats





Love this resource?

Get 3 months for FREE with the Listening Mats BUNDLE with listening activities for the whole year.

Learn more about using Listening Mats to help your students follow directions!






Want a FREE Sample of listening mats



SIGN UP TO GET A FREE SET OF LISTENING MATS FOR FREE!





I'd love for you to try this resource with your students to see if they are a perfect fit for your students!

CLICK HERE TO GRAB YOUR FREE SAMPLE!

Proud to Be Primary