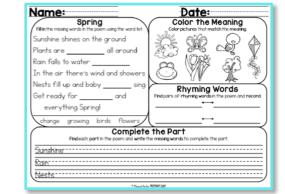
April Poem Activities DOCTRY MOTS

	5 Original, Themed Poems
Name: Martezy Name: Name: Name: Name:	20 Engaging Activities
Un every 2 We get together and say, Let's clean up the ground outside! We plant flowers and trees, Enjoy the fresh air breeze. Hydright 4 blends and write below. Hydright 4 blends and write below.	Covers Important ELA Skills
Turn off lights and ready But it's also important to say, "Everyday is Earth Day!" <u>Everyday is Earth Day!</u> <u>Answer the Questions</u> Dard the guestions and answer them using complete sentences.	Build Fluency & Comprehension
1. What is Earth Day? Earthday-is-when we clean - ap-ourlside	4 Types of Pages


Printable & Google Slides by Proud to Be Primary

The 4	Types of
Proud to Be Primary	y mors
Name: Date: April Fools Illustrate the Poem Read the poen 2 times and complete the activities Vexulae and drew a picture to show meaning On April Fools' day - bewarel There's a prankster out there. Ready to give you a little poke With a silly story, trick, or joke. So get in the spirit and have some fun Complete the Activity Only a few hours before it's donel Higher's here system and write back	Name: Date: Earth Day Everyday File the thatback is the poon way the world bit. Make a Connection File the thatback is the poon way the world bit. On every Earth Day. We get together and say. Lets Composition Enjoy the fresh air breeze. Answer the Question Turn off lights and reade. Bed the question and thatk off the correct answers But this doe incortant to say. Lets
Answer the Questions Read the questron and areaser them using complete sentences. What happens on April Fools' Day? 2 How long is April Fools' Day? ***********************************	But If's diso important to say. O clean O wash O mess "Everyday is Dayl" O clean O mess 2 We turn off lights and O reuse O reuse Order the Events Draver write3 events from the poen it order

Student reads the poem and completes 4 activities, including answering questions and illustrating the poem.



Student reads the poem and completes 4 activities, including filling in missing words and completing parts. Student reads the poem and completes 4 activities, including letterboxes, connecting, and sequencing.



Student reads the poem and completes 3 activities, including rewriting the poem and completing a series of tasks.



- I. April Fools
- 2. Spring
- 3. Earth Day Everyday
- 4. Easter Bunny
- 5. Feelings

ELA Skills Covered

- I. Reading
- 2. Connecting
- 3. Sequencing
- 4. Comprehension
- 5. Rhyming Words
- 6. Writing

- 7. Illustrating
- 8. Grammar
- 9. Using context clues
- 10. Sentence structure
 - Phonics
- 12. So much MORE!

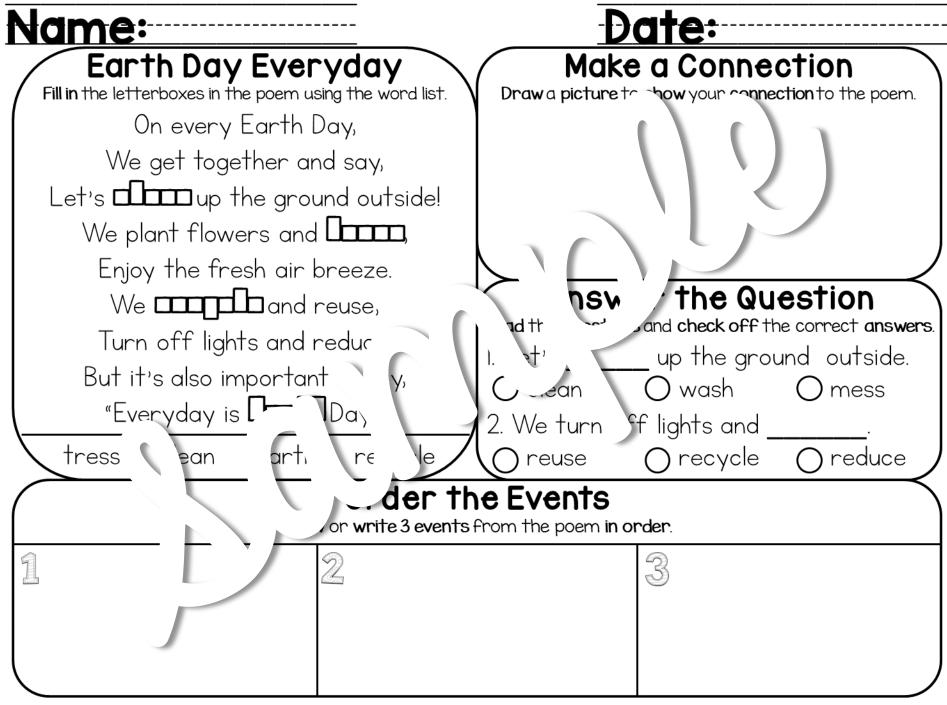


Name	Date:
April Fools Read the poem 2 times and complete the activities.	Illustrate the Poem Visualize and 'wa pict' to show meaning.
On April Fools' day – beware! There's a prankster out there. Ready to give you a little poke With a silly story, trick, or joke. So get in the spirit and have some Only a few hours before it'	mr te the Activity t wo-syllable words and write below. t -3 2 -4
	e Questions them using complete sentences.

© Proud to be PRIMARY 2017

Name:	Date:	
Spring Fill in the missing words in the poem using the word list.	Color pictors that match the meaning.	
Sunshine shines on the ground		
Plants are all around		
Rain falls to water		
In the air there's wind and showers		
Nests fill up and babys g	ming Words	
Get ready for qr	tp rhyming words in the poem and record.	
everything Springl		
change owing bire fl rs)	
nplete the Part		
	e missing words to complete the part.	
<u>Sunshine</u>		
Rain		
Nests		

© Proud to be PRIMARY 2017



© Proud to be PRIMARY 2017

Name:



Read the poem and rewrite it on the lines

When I'm in trouble for being bad, I feel really, really mad. When I win and get first prize, I feel happy and so surprised. When my pants get soaking wet, I feel very, very upset. When I get hugs from mom and de I fill with joy and feel so JC. I express myselt, T' at's whe' see. 0, My of gs are pa **ete** Con. Draw a Part for each task. Read and foll str Underline one line in the poem and draw it below. ord with GREEN. Circle 4 noti vords with RED. 2. Circle 3 З. Find 2 v as that repeat and circle with BLJE. Ч. Challenge: Read as slow as you can!

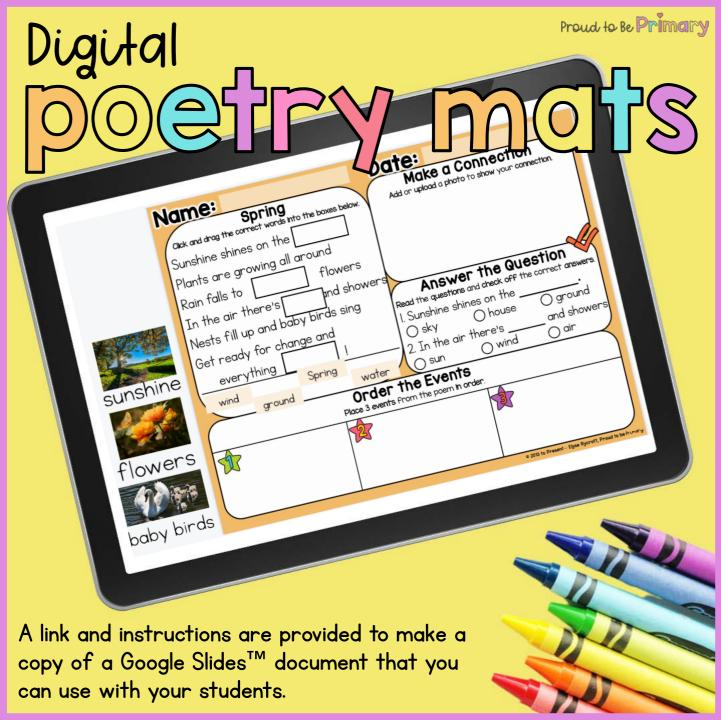





Image files for each sheet are included for use with Seesaw or another secure, password-protected platform for your classroom of students.





Use poetry mats for ...

- Whole group reading
 - Independent practice
- Small group instruction
- Morning work
 - Literacy centers

- Fast finishers
- Assessments
- Sub-plans
 - Home practice



- This ONE poetry resource is all you need to build reading fluency through repeated reading for a month.
- Help students build reading comprehension skills with follow-up questions and activities for each poem.
- 5 original themed poems provide variety and keep interest high!
- Save time as your non-prep poetry activities are ready for you!
- This differentiated, versatile resource is great for whole group reading, independent reading, small groups, subplans, morning work, literacy centers, home practice, and more!
- They build reading confidence and kids love them!



These were fantastic to use with my students throughout National Poetry Month! They really enjoyed using them to practice their fluency and reading skills."

Grayola

Osurprised

Proud to Be Primary

when I am wet.

Ohoppy

Presid to be PRIMITION

"Our class loved these poem mats for the month of April! They were very engaging, and took little time Perfore to show your connection to the poen to prepare. I plan to purchase other months, and make this a weekly activity!" Read the questions and deat of the correct answers

n I'm in trouble to being bad, I feel really really **man** hen I win and not a company

L Teel noppy and su www.towww.

When I get hugs from mom and dad.

mad

upset

I fill with Joy and feel so glad.

I BARFREED myself.

That's what you see.

My feelings are a part of me.

When I win and get first prize I feel hoppy and so that price

ame:

Film the letterboxes nt

When I'm in trouble I

Feelings

When I'm in trouble for being bad, I feel really, really mad when I win and get first prize, I feel happy and so surprised.

When my pants get soaking wet,

I feel very, very upset When I get hugs from mom and c

fill with joy and feel so glod

ou see

t of me

Ifeel

Obad

Order the Events

surprised,

Draw 3 ports of the poen horder

2.I feel Jupset


Learn More About poetry mots



Love this resource? Get 4 months for FREE with the Poetry Mats BUNDLE with poems and activities for the whole year.

Learn more about using Poetry Mats to help you teach poetry in K-2!





Proud to Be Primary

Want a FREE Sample of poetry mots GET A FREE POEM & ACTIVITIES FOR FREE!

I'd love for you to try this resource with your students to see if they are a perfect fit for your students!



Proud to Beproud to be Primary

