



#### Alphabet Make & Print


#### How-to use

Print out the make and print pages on cardstock and laminate for durability. Put them in your literacy center with Play-Doh for students to practice their letter formation and handwriting skills. This would also be a fun activity in your small groups.











#### Alphabet Playdough Mats



© 2015 Proud to be Primary

<u>Name:</u>


### Alphabet Playdough Mats



© 2015 Proud to be Primary

<u>Name:</u>

### Alphabet Playdough Mats



© 2015 Proud to be Primary

<u>Name:</u>



# RELATED RESOURCES

Click on any teacher resource to see more details in store!









## BEST SELLING teacher resources

#### Click on any teacher resource to see more details in store!































Head to www.shopproudtobeprimary.com for a complete listing of resources.