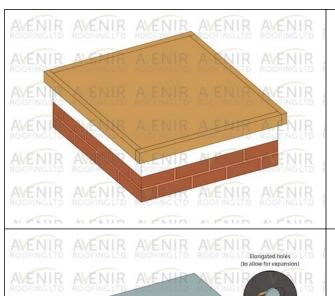
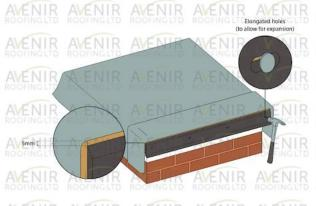
Gutter Trim

A how-to guide to installing gutter trims to a Firestone RubberCover EPDM flat roof.



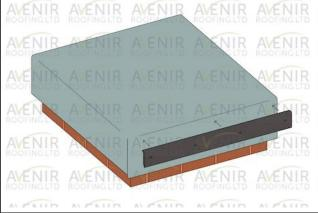
Step 1

Install a 2" x 1" batten to the roof perimeter, level with roof deck.



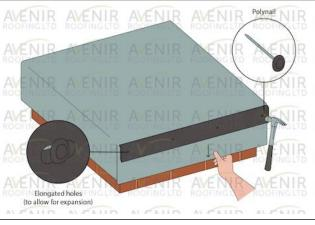
Step 2

Install the base plate as shown, 5mm below the deck using plain nails.



Step 3

Adhere membrane and dress over the base plate.



Step 4

Pull rubber taut and install top plate as shown, secured with polynails. Please allow a 5mm gap between trims for expansion and contraction.



Step 5

Trim any excess rubber with a sharp blade.