Rooflights



RANGE OF POLYCARBONATE AND FLAT GLASS ROOFLIGHTS





Inspired by natural daylight

The power of natural daylight has inspired our range of contemporary Mardome and Flat Glass rooflights for your home.









Designed for the flat roofs of modern buildings and extensions, our range of Mardome polycarbonate and Flat Glass rooflights transform open plan living areas, kitchens, bathrooms and hallways by creating wonderfully light, bright and airy spaces where windows simply are not possible.

Combining sleek styling, quality engineering, and innovative thinking, Ariel rooflights deliver the most inspiring rooflight solution all round.

Maximum Daylight

A generous glazing area affords more daylight for the lightest, brightest rooms imaginable.

Contemporary Styling

The most attractive rooflight internally and externally. The compact low-rise polycarbonate and flat glass glazing profiles blend discreetly with the roofline.

Quality Guaranteed

Ariel rooflights come with a 10 year product warranty for complete peace of mind.

Energy Efficient

The performance of the complete Mardome rooflight has been developed to deliver an exceptionally energy efficient rooflight choice. Flat glass and triple glazed polycarbonate options meet the requirements of Part L of the Building Regulations.

High Security

Tamper proof security fixings and impact resistant polycarbonate and glass glazing options combine to deliver a highly secure rooflight.













This elegant glass rooflight is perfect for the modern home extension or to add safe and stylish daylighting to all other types of buildings.

With Ariel's reliable Hi-Lights Service you can satisfy your customers' rooflight needs in as little as 48 hours from order. An extensive range caters for a wide variety of fixed and opening options.

Flat Glass

Engineered to perform

Featuring a ultra-modern flat glass design, Brett Martin's Flat Glass is a thermally efficient double glazed rooflight featuring a grey anodized aluminium frame, which combines to deliver high end design and the very best stand ards in security and safety.

- Desirable flat glass design.
- Double glazed thermally efficient rooflight.
- pitched roofs 20 150
- powered opening options.
- Can be supplied with a PVC kerb or to fix directly to a builders upstand.
- fragile to CWCT TN-67 for Class 1 roofs.
- Ultra secure with up to a P4A class resistance to burglary and vandalism, in its fixed, non opening option.

Safe & Secure Glazing

Glass specification is non-fragile to CWTC TN-67 for Class 1 roofs.



Double Glazed

Flat Glass

6mm toughened outer, argon filled cavity, 7.5mm laminated inner.



- Suitable for flat and low
- Choice of non-opening and
- Glass specification is non
- Range of fixing, ventilation and opening options.



PVC Kerb

Thermally efficient robust PVC kerb. Direct fix glazing unit also available.

PLEASE NOTE

A manual handling guide for Flat Glass rooflights is available from the Ariel website.





A 10 year product warranty guarantees Flat Glass rooflights for complete peace of mind.

48hr Delivery:

Orders must be received by 12.30pm for 48 hr delivery. Only available to mainland GB (excluding postcode areas beginning KW, IV, AB and PH).



Flat Glass

Double glazed thermally efficient flat glass rooflights



Available for 48 hour delivery.

Flat Glass on Builders Upstand

(Unvented, non-opening)



	Rooflight Size = external upstand distance ize 600 x 750 x 900 x 900 x 1000 x 1200 x 1200 x 1200 x 1000 mm 1000mm									
Size										
Code	MGT001	MGT002	MGT003	MGT004	MGT005	MGT006	MGT007	MGT008	MGT009	

Flat Glass on 150mm PVC Kerb

(Unvented, non-opening)



	Rooflight Size = finished roof opening size												
Size	600 x 600mm	750 x 750mm	900 x 600mm	900 x 900mm	1000 x 1000mm	1200 x 600mm	1200 x 900mm	1200 x 1200mm	1500 x 1000mm				
Code	MGT010	MGT011	MGT012	MGT013	MGT014	MGT015	MGT016	MGT017	MGT018				

Flat Glass on Builders Upstand including Trickle Vent


(Vented, non-opening)



	Rooflight Size = external upstand distance											
Size	600 x 600mm		900 x 600mm	900 x 900mm	1000 x 1000mm		1200 x 900mm	1200 x 1200mm	1500 x 1000mm			
Code	MGTV001	MGTV002	MGTV003	MGTV004	MGTV005	MGTV006	MGTV007	MGTV008	MGTV009			

Flat Glass on 150mm PVC Kerb including Trickle Vent

(Vented, non-opening)



	Rooflight Size = finished roof opening size												
Size	600 x 600mm	750 x 750mm	900 x 600mm	1000 x 1000mm	1200 x 600mm	1200 x 900mm	1200 x 1200mm	1500 x 1000mm					
Code	MGTV010	MGTV011	MGTV012	MGTV013	MGTV014	MGTV015	MGTV016	MGTV017	MGTV018				

Flat Glass

MADE TO ORDER RANGE



Extended lead times apply. Not available for 48 hour delivery.

Flat Glass on Builders Upstand with Manual Opening

(Unvented, opening)

	Rooflight Size = external upstand distance											
Size	600 x 600mm	750 x 750mm	900 x 600mm	900 x 900mm	1000 x 1000mm	1200 x 600mm	1200 x 900mm	1200 x 1200mm				
Code	MGT019	MGT020	MGT021	MGT022	MGT023	MGT024	MGT025	MGT026				

Flat Glass on 150mm PVC Kerb with Manual Opening

(Unvented, opening)

	Rooflight Size = finished roof opening size											
Size	600 x 600mm	750 x 750mm	900 x 600mm	900 x 900mm	1000 x 1000mm	1200 x 600mm	1200 x 900mm	1200 x 1200mm				
Code	MGT027	MGT028	MGT029	MGT030	MGT031	MGT032	MGT033	MGT034				

Flat Glass on Builders Upstand with Manual Opening including Trickle Vent (Vented, opening)

	Rooflight Size = external upstand distance												
Size	600 x 600mm	750 x 750mm	900 x 600mm	900 x 900mm	1000 x 1000mm	1200 x 600mm	1200 x 900mm	1200 x 1200mm					
Code	MGTV019	MGTV020	MGTV021	MGTV022	MGTV023	MGTV024	MGTV025	MGTV026					

Flat Glass on 150mm PVC Kerb with Manual Opening including Trickle Vent (Vented, opening)

Rooflight Size = finished roof opening size												
Size	600 x 600mm	750 x 750mm	900 x 600mm	900 x 900mm	1000 x 1000mm	1200 x 600mm	1200 x 900mm	1200 x 1200mm				
Code	MGTV027	MGTV028	MGTV029	MGTV030	MGTV031	MGTV032	MGTV033	MGTV034				

6



Flat Glass

MADE TO ORDER RANGE



Extended lead times apply. Not available for 48 hour delivery.

Flat Glass on Builders Upstand with Powered Opening

(Unvented, opening)

	Rooflight Size = external upstand distance											
Size	600 x 600mm	750 x 750mm	900 x 600mm	900 x 900mm	1200 x 600mm	1200 x 900mm	1200 x 1200mm	1500 x 1000mm				
Code	MGT035	MGT036	MGT037	MGT038	MGT040	MGT041	MGT042	MGT043				

Flat Glass on 150mm PVC Kerb with Powered Opening

(Unvented, opening)

	Rooflight Size = finished roof opening size											
Size	600 x 600mm	750 x 750mm	900 x 600mm	900 x 900mm	1200 x 600mm	1200 x 900mm	1200 x 1200mm	1500 x 1000mm				
Code	MGT044	MGT045	MGT046	MGT047	MGT049	MGT050	MGT051	MGT052				

Flat Glass on Builders Upstand with Powered Opening including Trickle Vent (Vented, opening)


	Rooflight Size = external upstand distance											
Size	600 x 600mm	750 x 750mm	900 x 600mm	900 x 900mm	1200 x 600mm	1200 x 900mm	1200 x 1200mm	1500 x 1000mm				
Code	MGTV035	MGTV036	MGTV037	MGTV038	MGTV040	MGTV041	MGTV042	MGTV043				

Flat Glass on 150mm PVC Kerb with Powered Opening including Trickle Vent (Vented, opening)

	Rooflight Size = finished roof opening size											
Size	600 x 600mm	750 x 750mm	900 x 600mm	900 x 900mm	1200 x 600mm	1200 x 900mm	1200 x 1200mm	1500 x 1000mm				
Code	MGTV044	MGTV045	MGTV046	MGTV047	MGTV049	MGTV050	MGTV051	MGTV052				













Brett Mardome

The Brett Martin Mardome range is highly respected by roofing professionals throughout the UK and has been engineered to perform perfectly across a broad range of typical applications. You can confidently promote Mardome's 10 year warranty and excellent thermal performance for any dome rooflight project.

Available with a PVC kerb or as a glazing unit to fit a builder's upstand the Ariel range is complete and most options are available in as little as **48 hours** from order.

Mardome Trade

Designed to perform

- Sleek, low rise contemporary rooflight design.
- Glazed in polycarbonate which is very light in weight but 200 times stronger than glass.
- Maximised glazing area for more natural light.
- Triple glazed options for improved thermal efficiency to meet Part L of the Building Regulations.
- Choice of non-opening and opening options.
- Can be supplied with a PVC kerb or to fix directly to a builders upstand.
- Suitable for flat and low pitched roofs of 0° 15°









BBA approval and a 10 year product warranty guarantees Mardome rooflights for complete peace of mind.


48hr Delivery:

Orders must be received by 12.30pm for 48 hr delivery. Only available to mainland GB (excluding postcode areas beginning KW, IV, AB and PH).



Mardome Trade

Polycarbonate rooflights





Available for 48 hour delivery.

Double Glazed with PVC kerb providing 150mm waterproofing termination height



Measure		Rooflight Size = finished roof opening size						
		600 x 600mm	600 x 900mm	750 x 750mm	900 x 900mm	1050 x 1050mm	1200 x 1200mm	
Non opening with PVC Kerb	Code	M001	M002	M003	M004	M005	M006	
Opening with PVC Kerb	Code	M007	M008	M009	M010	M011	M012	

Part L Compliant Triple Glazed with PVC kerb providing 150mm waterproofing termination height



	Rooflight Size = finished roof opening size						
Measure Here		600 x 600mm	600 x 900mm	750 x 750mm	900 x 900mm	1050 x 1050mm	1200 x 1200mm
Non opening with PVC Kerb	Code	M013	M014	M015	M016	M017	M018
Opening with PVC Kerb	Code	M019	M020	M021	M022	M023	M024

Mardome Reflex



Mardome Reflex is a glazing only unit designed specifically for refurbishment projects where the glazing only needs to be replaced and can be easily fixed to existing kerbs or upstands.

The unit is supplied with a fixing kit including weathertight washers and cover plugs. Single, double and triple glazed options.

	Glazing Skir				
Size mm	х3	x2	x1		
450 x 450	•	•	•		
600 x 600	•	•	•		
600 x 900	•	•	•		
600 x 1200	•	•	•		
750 x 750	•	•	•		
750 x 900	•	•	•		
900 x 900	•	•	•		
900 x 1200	•	•	•		
1050 x 1050	•	•	•		
1200 x 1200	•	•	•		
1200 x 1800	•	•	•		
1200 x 2400	•	•	•		
1350 x 1350	•	•	•		

Mardome Trade





DIRECT FIX MARDOME single, double and triple glazed units.

Glazing only unit. Pre-drilled to fit builders upstand Fixing kit includes tamper proof security fixings. Tapes pre-applied

Direct Fix Single Glazed Mardome without kerb

Code	PG	Disc	Product Description	Size mm
M025	73	928	Direct Fix Mardome Single Glazed	600 x 600
M026	73	928	Direct Fix Mardome Single Glazed	600 x 900
M027	73	928	Direct Fix Mardome Single Glazed	750 x 750
M028	73	928	Direct Fix Mardome Single Glazed	900 x 900
M029	73	928	Direct Fix Mardome Single Glazed	1050 x 1050
M030	73	928	Direct Fix Mardome Single Glazed	1200 x 1200

Direct Fix Double Glazed Mardome without kerb

Code	PG	Disc	Product Description	Size mm
M031	73	928	Direct Fix Mardome Double Glazed	600 x 600
M032	73	928	Direct Fix Mardome Double Glazed	600 x 900
M033	73	928	Direct Fix Mardome Double Glazed	750 x 750
M034	73	928	Direct Fix Mardome Double Glazed	900 x 900
M035	73	928	Direct Fix Mardome Double Glazed	1050 x 1050
M036	73	928	Direct Fix Mardome Double Glazed	1200 x 1200

Part L Compliant Direct Fix Triple Glazed Mardome without kerb

Code	PG	Disc	Product Description	Size mm
M037	73	928	Direct Fix Mardome Triple Glazed	600 x 600
M038	73	928	Direct Fix Mardome Triple Glazed	600 x 900
M039	73	928	Direct Fix Mardome Triple Glazed	750 x 750
M040	73	928	Direct Fix Mardome Triple Glazed	900 x 900
M041	73	928	Direct Fix Mardome Triple Glazed	1050 x 1050
M042	73	928	Direct Fix Mardome Triple Glazed	1200 x 1200



2



Mardome Trade


NON OPENING MARDOME RANGE

single, double and triple glazed units.

	With PVC Kerb			To Fit Builders Upstand						
	Gla	azing S	kin	U	Unvented			Vented		
Size mm	х3	x2	x1	х3	x2	x1	х3	x2	x1	
600 x 600	•	•	•	•	•	•	•	•	•	
600 x 900	•	•	•	•	•	•	•	•	•	
600 x 1200	•	•	•	•	•	•	•	•	•	
750 x 750	•	•	•	•	•	•	•	•	•	
750 x 900	•	•	•	•	•	•	•	•	•	
900 x 900	•	•	•	•	•	•	•	•	•	
900 x 1200	•	•	•	•	•	•	•	•	•	
1050 x 1050	•	•	•	•	•	•	•	•	•	
1200 x 1200	•	•	•	•	•	•	•	•	•	
1200 x 1800	•	•	•	•	•	•	•	•	•	
Options	Options									
Manual Vent	•	•	•	-	-	-	Ver	nt includ	ded	

[•] Available for 48 hour delivery.

Mardome Trade is available in clear, opal or textured glazing in both dome and pyramid profiles.



Mardome Trade

Accessories and options

	Powered Opening	Powered Opening with Remote & Rain Sensor	Access Hatch
		1	
600 x 600	•	•	-
600 x 900	•	•	-
600 x 1200	•	•	-
750 x 750	•	•	-
750 x 900	•	•	•
900 x 900	•	•	•
900 x 1200	•	•	•
1050 x 1050	•	•	•
1200 x 1200	•	•	•
1200 x 1800	•	•	-

Manual Opening Poles

A range of opening poles for use with manual opening domes.



Security Grille

Steel security grille in white powder coated finish to suit dome size. Range of sizes available POA.



14

[•] Available on extended lead time.



Speedwell Industrial Estate Staveley Derbyshire S43 3JP

Tel: 01246 281111 Fax: 01246 561111

Email: info@arielplastics.com

Blairlinn Road Cumbernauld Glasgow G67 2TF

Tel: 01236 725536 Fax: 01236 725871

Email: scotland@arielplastics.com

Orderline email: sales@arielplastics.com



009125

All reasonable care has been taken in the compilation of the information contained within this brochure. Ariel Plastics reserves the right to amend specifications and prices without prior notice. All recommendations on the use of our products are made without guarantee as conditions of use are beyond the control of Ariel Plastics. It is the customer's responsibility to ensure that the product is fit for its intended purpose and that the actual conditions of use are suitable.

