

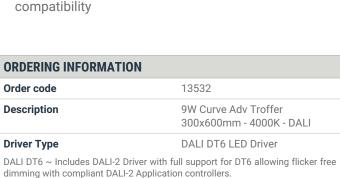


Curve Advanced Troffer, CRI >80

FEATURES

Item Code

- Low-glare curved reflector and even light distribution
- External LED driver for easy maintenance and installation
- Supplied with a choice of different softwiring and hardwiring options
- High efficiency design with >150Lm/W output
- Excellent L90B10 lifetime for energy efficient lighting designs
- Flicker free DALI-2 certified LED driver giving excellent compatibility



EV-CURVE-ADV-306-9W-DA

MECHANICAL	
Body Material	Cold rolled steel
Diffuser Material	PMMA
Product Finish	Powder coated
Fitting Colour	White
Installation Type	Recessed
IP Rating	IP40

ELECTRICAL	
Electrical Rating	Class II
Input Current	0.05 A
Input Frequency	50 Hz
Input voltage	230Vac

In Australia the Input voltage is defined as 230Vac -6%/+10%. This effectively means that the voltage range of these products are 216Vac - 253Vac or 240V +6%

Maximum Wattage	9 W
Power Factor	0.95
Switch Type	Via DALI



Working Temp Range	0 to 40 °C
--------------------	------------

LAMP	
Macadam Steps (SDCM)	4-step MacAdam Ellipse
CCT Configuration	Single
CRI	>80
Lamp/LED Current	250 mA
Lamp/LED voltage	36 V
System Efficiency	144 lm/W
UGR	<19

UGR (Unified Glare Rating) is reported as per AS/NZS 1680.2 using the following design parameters; room reflectance 0.7/0.5/0.2 (C/W/F), ceiling height 2.7m, LLF=0.8 (Nominal) from the corrected UGR table.

LED LIFETIME

4,000	hrs
)	4,000

This is the Reported LED Lifetime in Hours based on TM-21. Ektor does not list the projected or calculated LED lifetime, which is normally longer as TM-21 Addendum B explicitly states "The Calculated and Projected Lp(Dk) are not to be reported". This Lifetime refers to the life of a single LED however the system life is longer since the probability and binomial distribution of all LEDs in the system means that the average led is performing above the specification and compensates for the LEDs falling below.

Ambient Temp (°C)	25 °C	40 °C
L90B10	53,000 hrs	53,000 hrs
L80B10	>54,000 hrs	>54,000 hrs
L70B10	>54,000 hrs	>54,000 hrs

This rating defines the performance of the led within its lifetime. L relates to lumen depreciation, where the proceeding number gives the resultant lumen output at the end of it reported lifetime. L70, would mean 30% lumen depreciation which means 70% of its initial output and is tested accordingly to TM-21. The B part refers to failures, which can be define as the percentage of LEDs which fall below the L value in the projected lifetime. A value of B10 refers to 10% failure and a value of B50 refers to 50% failure. After the defined lifetime, the system will reach the defined lumen depreciation and the average led



failures is defined by the B rating. The B rating is defined in and tested to IEC62717.

TM-21 Test Hours	9000 hrs
------------------	----------

COLOUR TEMPERATURE	
ССТ	4000 K
Luminaire Lumens	1300 lm

All photometric data has a tolerance of $\pm 10\%$. Luminaire lumens refers to the exit lumens or delivered lumens from the luminaire.

DRIVER	
Dimmable	Yes
Driver Included	Yes
Integrated Driver	No
Driver Mode	Constant Current
Driver Type	DALI DT6 LED Driver

DALI DT6 \sim Includes DALI-2 Driver with full support for DT6 allowing flicker free dimming with compliant DALI-2 Application controllers.

Wiring Type	Re-wireable terminal block (4
	pin)

COMPLIANCE

Product Design Life

8 years

The product design life relates to the total product life which includes LEDs, drivers and the enclosure. This is different to the LED lifetime which only refers to the economical lifetime of the LEDs at which time the lumen output has dropped below the L Value. The product design life is calculated at the maximum ambient or working temperature of the product and takes into account the Daily Use.

Daily Use 16 hrs

The Daily Use is the recommended time required to meet the product's design life. Installations can exceed this time, however the product design life will be reduced proportionally.

Standards	AS/NZS 60598.1
	AS/NZS 60598.2.2
	AS/NZS 61347.1
	AS/NZS 61347.2.13
	IEC/TR 62778
	IEC 62031
	AS CISPR 15
	IEC 62386-102
	IEC 62386-207

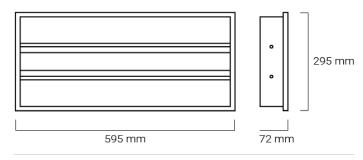
WARRANTY	
Commercial Use Warranty	5 RTB (Total 5 Years)
Warranty Operating Hours	30000 hrs

This product is provided with a warranty up until the stated warranty period or until the stated warranty operating hours has been reached (whichever occurs first).

DIMENSIONS	
Product Height	72 mm
Product Length	595 mm
Product Width	295 mm

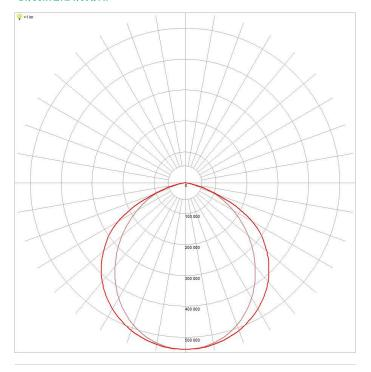
LINE DRAWINGS

EV/CURVE/ADV/306



PHOTOMETRICS

EV/CURVE/ADV/306/9W





Curve Advanced Troffer, CRI >80

FEATURES

- Low-glare curved reflector and even light distribution
- External LED driver for easy maintenance and installation
- Supplied with a choice of different softwiring and hardwiring options
- High efficiency design with >150Lm/W output
- Excellent L90B10 lifetime for energy efficient lighting designs
- Flicker free DALI-2 certified LED driver giving excellent compatibility



MECHANICAL	
Body Material	Cold rolled steel
Diffuser Material	PMMA
Product Finish	Powder coated
Fitting Colour	White
Installation Type	Recessed
IP Rating	IP40

ELECTRICAL	
Electrical Rating	Class II
Input Current	0.05 A
Input Frequency	50 Hz
Input voltage	230Vac
In Australia the Input voltage is defined as 230Vac -6%/+10%. This effectively means that the voltage range of these products are 216Vac - 253Vac or 240V +6%	
Maximum Wattage	9 W

0.95

Power Factor



Switch Type	Via DALI
Working Temp Range	0 to 40 °C

LAMP	
Macadam Steps (SDCM)	4-step MacAdam Ellipse
CCT Configuration	Single
CRI	>80
Lamp/LED Current	250 mA
Lamp/LED voltage	36 V
System Efficiency	144 lm/W
UGR	<19

UGR (Unified Glare Rating) is reported as per AS/NZS 1680.2 using the following design parameters; room reflectance 0.7/0.5/0.2 (C/W/F), ceiling height 2.7m, LLF=0.8 (Nominal) from the corrected UGR table.

LED LIFETIME

LED Lifetime >54,000 hrs

This is the Reported LED Lifetime in Hours based on TM-21. Ektor does not list the projected or calculated LED lifetime, which is normally longer as TM-21 Addendum B explicitly states "The Calculated and Projected Lp(Dk) are not to be reported". This Lifetime refers to the life of a single LED however the system life is longer since the probability and binomial distribution of all LEDs in the system means that the average led is performing above the specification and compensates for the LEDs falling below.

Ambient Temp (°C)	25 °C	40 °C
L90B10	53,000 hrs	53,000 hrs
L80B10	>54,000 hrs	>54,000 hrs
L70B10	>54,000 hrs	>54,000 hrs

This rating defines the performance of the led within its lifetime. L relates to lumen depreciation, where the proceeding number gives the resultant lumen output at the end of it reported lifetime. L70, would mean 30% lumen depreciation which means 70% of its initial output and is tested accordingly to TM-21. The B part refers to failures, which can be define as the percentage of LEDs which fall below the L value in the projected lifetime. A value of B10 refers



TM-21 Test Hours 9000 hrs

COLOUR TEMPERATURE	
ССТ	4000 K
Luminaire Lumens	1300 lm

All photometric data has a tolerance of $\pm 10\%$. Luminaire lumens refers to the exit lumens or delivered lumens from the luminaire.

DRIVER	
Dimmable	Yes
Driver Included	Yes
Integrated Driver	No
Driver Mode	Constant Current
Driver Type	DALI DT6 LED Driver
DALI DT6 \sim Includes DALI-2 Driver with full support for DT6 allowing flicker free dimming with compliant DALI-2 Application controllers.	
Flex & Plug or Lead Length	2400 mm
Wiring Type	CMS Plug (5 pin)

CMS ~ Supplied with a CMS Electracom- 5 pin plug to suit QF series wiring,

8 years

COMPLIANCE

model number QFP3AT

Product Design Life

The product design life relates to the total product life which includes LEDs, drivers and the enclosure. This is different to the LED lifetime which only refers to the economical lifetime of the LEDs at which time the lumen output has dropped below the L Value. The product design life is calculated at the

account the Daily Use.

Daily Use 16 hrs

The Daily Use is the recommended time required to meet the product's design life. Installations can exceed this time, however the product design life will be reduced proportionally.

maximum ambient or working temperature of the product and takes into

Standards	AS/NZS 60598.1
	AS/NZS 60598.2.2
	AS/NZS 61347.1
	AS/NZS 61347.2.13
	IEC/TR 62778
	IEC 62031
	AS/NZS 61535.1
	AS CISPR 15
	IEC 62386-102
	IEC 62386-207

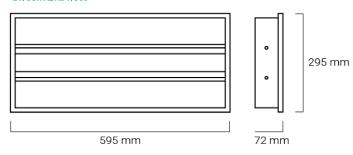
WARRANTY	
Commercial Use Warranty	5 RTB (Total 5 Years)
Warranty Operating Hours	30000 hrs

This product is provided with a warranty up until the stated warranty period or until the stated warranty operating hours has been reached (whichever occurs first).

DIMENSIONS	
Product Height	72 mm
Product Length	595 mm
Product Width	295 mm

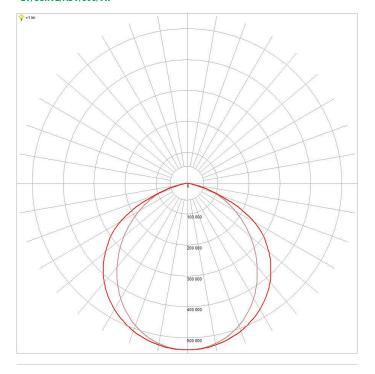
LINE DRAWINGS

EV/CURVE/ADV/306



PHOTOMETRICS

EV/CURVE/ADV/306/9W

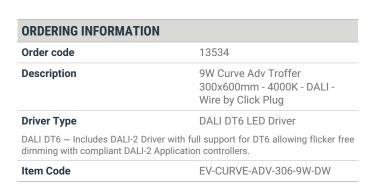




Curve Advanced Troffer, CRI >80

FEATURES

- Low-glare curved reflector and even light distribution
- External LED driver for easy maintenance and installation
- Supplied with a choice of different softwiring and hardwiring options
- High efficiency design with >150Lm/W output
- Excellent L90B10 lifetime for energy efficient lighting
- Flicker free DALI-2 certified LED driver giving excellent compatibility



MECHANICAL	
Body Material	Cold rolled steel
Diffuser Material	PMMA
Product Finish	Powder coated
Fitting Colour	White
Installation Type	Recessed
IP Rating	IP40

ELECTRICAL		
Electrical Rating	Class II	
Input Current	0.05 A	
Input Frequency	50 Hz	
Input voltage	230Vac	
In Australia the Input voltage is defined as 230Vac -6%/+10%. This effective means that the voltage range of these products are 216Vac - 253Vac or 240+6%		
Maximum Wattage	9 W	

0.95

Power Factor



Switch Type	Via DALI
Working Temp Range	0 to 40 °C

LAMP	
Macadam Steps (SDCM)	4-step MacAdam Ellipse
CCT Configuration	Single
CRI	>80
Lamp/LED Current	250 mA
Lamp/LED voltage	36 V
System Efficiency	144 lm/W
UGR	<19

UGR (Unified Glare Rating) is reported as per AS/NZS 1680.2 using the following design parameters; room reflectance 0.7/0.5/0.2 (C/W/F), ceiling height 2.7m, LLF=0.8 (Nominal) from the corrected UGR table.

LED LIFETIME

LED Lifetime >54,000 hrs

This is the Reported LED Lifetime in Hours based on TM-21. Ektor does not list the projected or calculated LED lifetime, which is normally longer as TM-21 Addendum B explicitly states "The Calculated and Projected Lp(Dk) are not to be reported". This Lifetime refers to the life of a single LED however the system life is longer since the probability and binomial distribution of all LEDs in the system means that the average led is performing above the specification and compensates for the LEDs falling below.

Ambient Temp (°C)	25 °C	40 °C
L90B10	53,000 hrs	53,000 hrs
L80B10	>54,000 hrs	>54,000 hrs
L70B10	>54,000 hrs	>54,000 hrs

This rating defines the performance of the led within its lifetime. L relates to lumen depreciation, where the proceeding number gives the resultant lumen output at the end of it reported lifetime. L70, would mean 30% lumen depreciation which means 70% of its initial output and is tested accordingly to TM-21. The B part refers to failures, which can be define as the percentage of LEDs which fall below the L value in the projected lifetime. A value of B10 refers

1300 438 658 © 2023 Evolt sales@evolt.com.au ektor.com.au



TM-21 Test Hours 9000 hrs

COLOUR TEMPERATURE	
CCT	4000 K
Luminaire Lumens	1300 lm

All photometric data has a tolerance of $\pm 10\%$. Luminaire lumens refers to the exit lumens or delivered lumens from the luminaire.

DRIVER		
Dimmable	Yes	
Driver Included	Yes	
Integrated Driver	No	
Driver Mode	Constant Current	
Driver Type	DALI DT6 LED Driver	
DALI DT6 \sim Includes DALI-2 Driver with full support for DT6 allowing flicker free dimming with compliant DALI-2 Application controllers.		
Flex & Plug or Lead Length	2400 mm	
Wiring Type	WBC Plug (5 pin)	
WBC ~ Supplied with a Wire by click- 5 pin plug, model number LA1025/5		

COMPLIANCE

Product Design Life

8 years

The product design life relates to the total product life which includes LEDs, drivers and the enclosure. This is different to the LED lifetime which only refers to the economical lifetime of the LEDs at which time the lumen output has dropped below the L Value. The product design life is calculated at the maximum ambient or working temperature of the product and takes into account the Daily Use.

Daily Use 16 hrs

The Daily Use is the recommended time required to meet the product's design life. Installations can exceed this time, however the product design life will be reduced proportionally.

Standards	AS/NZS 60598.1
	AS/NZS 60598.2.2
	AS/NZS 61347.1
	AS/NZS 61347.2.13
	IEC/TR 62778
	IEC 62031
	AS/NZS 61535.1
	AS CISPR 15
	IEC 62386-102
	IEC 62386-207

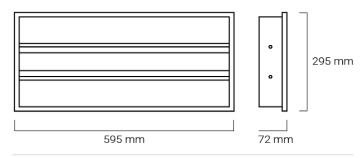
WARRANTY Commercial Use Warranty 5 RTB (Total 5 Years) Warranty Operating Hours 30000 hrs

This product is provided with a warranty up until the stated warranty period or until the stated warranty operating hours has been reached (whichever occurs first).

DIMENSIONS	
Product Height	72 mm
Product Length	595 mm
Product Width	295 mm

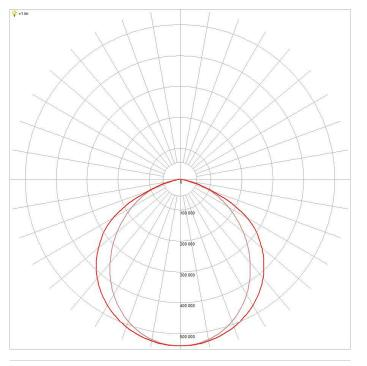
LINE DRAWINGS

EV/CURVE/ADV/306



PHOTOMETRICS

EV/CURVE/ADV/306/9W








Curve Advanced Troffer, CRI >80

FEATURES

- Low-glare curved reflector and even light distribution
- External LED driver for easy maintenance and installation
- Supplied with a choice of different softwiring and hardwiring options
- High efficiency design with >150Lm/W output
- Excellent L90B10 lifetime for energy efficient lighting designs
- Flicker free DALI-2 certified LED driver giving excellent compatibility



MECHANICAL	
Body Material	Cold rolled steel
Diffuser Material	PMMA
Product Finish	Powder coated
Fitting Colour	White
Installation Type	Recessed
IP Rating	IP40

ELECTRICAL	
Electrical Rating	Class II
Input Current	0.06 A
Input Frequency	50 Hz
Input voltage	230Vac
In Australia the Input voltage is defined as 230Vac -6%/+10%. This effectively means that the voltage range of these products are 216Vac - 253Vac or 240V +6%	

Maximum Wattage	11 W	
Power Factor	0.95	
Switch Type	Via DALI	



Working Temp Range	0 to 40 °C
--------------------	------------

LAMP	
Macadam Steps (SDCM)	4-step MacAdam Ellipse
CCT Configuration	Single
CRI	>80
Lamp/LED Current	300 mA
Lamp/LED voltage	36 V
System Efficiency	145 lm/W
UGR	<19

UGR (Unified Glare Rating) is reported as per AS/NZS 1680.2 using the following design parameters; room reflectance 0.7/0.5/0.2 (C/W/F), ceiling height 2.7m, LLF=0.8 (Nominal) from the corrected UGR table.

LED LIFETIME

LED Lifetime	>54,000 hrs
--------------	-------------

This is the Reported LED Lifetime in Hours based on TM-21. Ektor does not list the projected or calculated LED lifetime, which is normally longer as TM-21 Addendum B explicitly states "The Calculated and Projected Lp(Dk) are not to be reported". This Lifetime refers to the life of a single LED however the system life is longer since the probability and binomial distribution of all LEDs in the system means that the average led is performing above the specification and compensates for the LEDs falling below.

Ambient Temp (°C)	25 °C	40 °C
L90B10	53,000 hrs	53,000 hrs
L80B10	>54,000 hrs	>54,000 hrs
L70B10	>54,000 hrs	>54,000 hrs

This rating defines the performance of the led within its lifetime. L relates to lumen depreciation, where the proceeding number gives the resultant lumen output at the end of it reported lifetime. L70, would mean 30% lumen depreciation which means 70% of its initial output and is tested accordingly to TM-21. The B part refers to failures, which can be define as the percentage of LEDs which fall below the L value in the projected lifetime. A value of B10 refers to 10% failure and a value of B50 refers to 50% failure. After the defined lifetime, the system will reach the defined lumen depreciation and the average led



failures is defined by the B rating. The B rating is defined in and tested to IEC62717.

COLOUR TEMPERATURE	
ССТ	4000 K
Luminaire Lumens	1600 lm

All photometric data has a tolerance of $\pm 10\%$. Luminaire lumens refers to the exit lumens or delivered lumens from the luminaire.

DRIVER	
Dimmable	Yes
Driver Included	Yes
Integrated Driver	No
Driver Mode	Constant Current
Driver Type	DALI DT6 LED Driver

DALI DT6 \sim Includes DALI-2 Driver with full support for DT6 allowing flicker free dimming with compliant DALI-2 Application controllers.

Wiring Type	Re-wireable terminal block (4
	pin)

COMPLIANCE

Product Design Life

8 years

The product design life relates to the total product life which includes LEDs, drivers and the enclosure. This is different to the LED lifetime which only refers to the economical lifetime of the LEDs at which time the lumen output has dropped below the L Value. The product design life is calculated at the maximum ambient or working temperature of the product and takes into account the Daily Use.

Daily Use 16 hrs

The Daily Use is the recommended time required to meet the product's design life. Installations can exceed this time, however the product design life will be reduced proportionally.

Standards	AS/NZS 60598.1
	AS/NZS 60598.2.2
	AS/NZS 61347.1
	AS/NZS 61347.2.13
	IEC/TR 62778
	IEC 62031
	AS CISPR 15
	IEC 62386-102
	IEC 62386-207

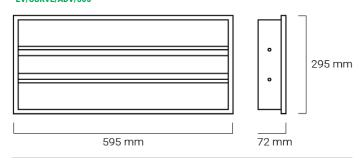
WARRANTY	
Commercial Use Warranty	5 RTB (Total 5 Years)
Warranty Operating Hours	30000 hrs

This product is provided with a warranty up until the stated warranty period or until the stated warranty operating hours has been reached (whichever occurs first).

DIMENSIONS	
Product Height	72 mm
Product Length	595 mm
Product Width	295 mm

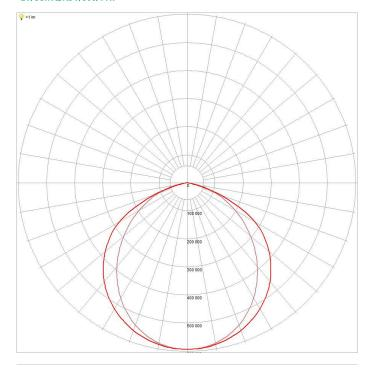
LINE DRAWINGS

EV/CURVE/ADV/306



PHOTOMETRICS

EV/CURVE/ADV/306/11W





Curve Advanced Troffer, CRI >80

FEATURES

- Low-glare curved reflector and even light distribution
- External LED driver for easy maintenance and installation
- Supplied with a choice of different softwiring and hardwiring options
- High efficiency design with >150Lm/W output
- Excellent L90B10 lifetime for energy efficient lighting designs
- Flicker free DALI-2 certified LED driver giving excellent compatibility



MECHANICAL	
Body Material	Cold rolled steel
Diffuser Material	PMMA
Product Finish	Powder coated
Fitting Colour	White
Installation Type	Recessed
IP Rating	IP40

ELECTRICAL	
Electrical Rating	Class II
Input Current	0.06 A
Input Frequency	50 Hz
Input voltage	230Vac
In Australia the Input voltage is defined as 230Vac -6%/+10%. This effectively means that the voltage range of these products are 216Vac - 253Vac or 240V	

Maximum Wattage	11 W	
Maximum Wattage	11 44	
Power Factor	0.95	

+6%



Switch Type	Via DALI
Working Temp Range	0 to 40 °C

LAMP	
Macadam Steps (SDCM)	4-step MacAdam Ellipse
CCT Configuration	Single
CRI	>80
Lamp/LED Current	300 mA
Lamp/LED voltage	36 V
System Efficiency	145 lm/W
UGR	<19

UGR (Unified Glare Rating) is reported as per AS/NZS 1680.2 using the following design parameters; room reflectance 0.7/0.5/0.2 (C/W/F), ceiling height 2.7m, LLF=0.8 (Nominal) from the corrected UGR table.

LED LIFETIME

This is the Reported LED Lifetime in Hours based on TM-21. Ektor does not list the projected or calculated LED lifetime, which is normally longer as TM-21 Addendum B explicitly states "The Calculated and Projected Lp(Dk) are not to be reported". This Lifetime refers to the life of a single LED however the system life is longer since the probability and binomial distribution of all LEDs in the system means that the average led is performing above the specification and compensates for the LEDs falling below.

Ambient Temp (°C)	25 °C	40 °C
L90B10	53,000 hrs	53,000 hrs
L80B10	>54,000 hrs	>54,000 hrs
L70B10	>54,000 hrs	>54,000 hrs

This rating defines the performance of the led within its lifetime. L relates to lumen depreciation, where the proceeding number gives the resultant lumen output at the end of it reported lifetime. L70, would mean 30% lumen depreciation which means 70% of its initial output and is tested accordingly to TM-21. The B part refers to failures, which can be define as the percentage of LEDs which fall below the L value in the projected lifetime. A value of B10 refers



TM-21 Test Hours	9000 hrs
------------------	----------

COLOUR TEMPERATURE	
ССТ	4000 K
Luminaire Lumens	1600 lm
All I a second to the second	6 . 4 00

All photometric data has a tolerance of $\pm 10\%$. Luminaire lumens refers to the exit lumens or delivered lumens from the luminaire.

DRIVER	
Dimmable	Yes
Driver Included	Yes
Integrated Driver	No
Driver Mode	Constant Current
Driver Type	DALI DT6 LED Driver
DALI DT6 \sim Includes DALI-2 Driver with full support for DT6 allowing flicker free dimming with compliant DALI-2 Application controllers.	
Flex & Plug or Lead Length	2400 mm

Wiring Type	CMS Plug (5 pin)
CMS ~ Supplied with a CMS	Electracom- 5 pin plug to suit QF series wiring,

COMPLIANCE

model number QFP3AT

Product Design Life

The product design life relates to the total product life which includes LEDs, drivers and the enclosure. This is different to the LED lifetime which only refers to the economical lifetime of the LEDs at which time the lumen output has dropped below the L Value. The product design life is calculated at the maximum ambient or working temperature of the product and takes into account the Daily Use.

8 years

Daily Use 16 hrs

The Daily Use is the recommended time required to meet the product's design life. Installations can exceed this time, however the product design life will be reduced proportionally.

Standards	AS/NZS 60598.1
	AS/NZS 60598.2.2
	AS/NZS 61347.1
	AS/NZS 61347.2.13
	IEC/TR 62778
	IEC 62031
	AS/NZS 61535.1
	AS CISPR 15
	IEC 62386-102
	IEC 62386-207

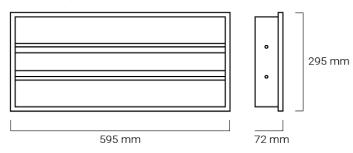
WARRANTY	
Commercial Use Warranty	5 RTB (Total 5 Years)
Warranty Operating Hours	30000 hrs

This product is provided with a warranty up until the stated warranty period or until the stated warranty operating hours has been reached (whichever occurs first).

DIMENSIONS	
Product Height	72 mm
Product Length	595 mm
Product Width	295 mm

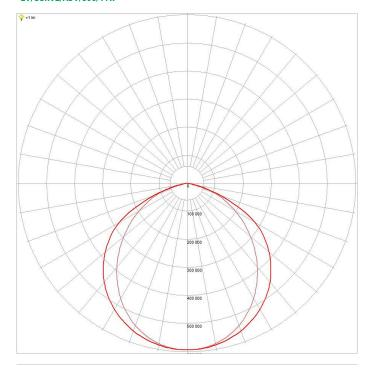
LINE DRAWINGS

EV/CURVE/ADV/306



PHOTOMETRICS

EV/CURVE/ADV/306/11W

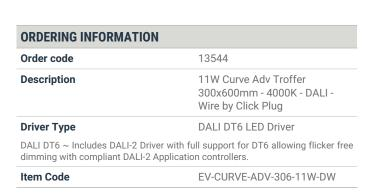




Curve Advanced Troffer, CRI >80

FEATURES

- Low-glare curved reflector and even light distribution
- External LED driver for easy maintenance and installation
- Supplied with a choice of different softwiring and hardwiring options
- High efficiency design with >150Lm/W output
- Excellent L90B10 lifetime for energy efficient lighting designs
- Flicker free DALI-2 certified LED driver giving excellent compatibility



MECHANICAL	
Body Material	Cold rolled steel
Diffuser Material	PMMA
Product Finish	Powder coated
Fitting Colour	White
Installation Type	Recessed
IP Rating	IP40

ELECTRICAL	
Electrical Rating	Class II
Input Current	0.06 A
Input Frequency	50 Hz
Input voltage	230Vac
In Australia the Input voltage is defined as 230Vac -6%/+10%. This effectively means that the voltage range of these products are 216Vac - 253Vac or 240V $_{\pm6\%}$	

Maximum Wattage	11 W
Power Factor	0.95



Switch Type	Via DALI
Working Temp Range	0 to 40 °C

LAMP	
Macadam Steps (SDCM)	4-step MacAdam Ellipse
CCT Configuration	Single
CRI	>80
Lamp/LED Current	300 mA
Lamp/LED voltage	36 V
System Efficiency	145 lm/W
UGR	<19

UGR (Unified Glare Rating) is reported as per AS/NZS 1680.2 using the following design parameters; room reflectance 0.7/0.5/0.2 (C/W/F), ceiling height 2.7m, LLF=0.8 (Nominal) from the corrected UGR table.

LED LIFETIME

This is the Reported LED Lifetime in Hours based on TM-21. Ektor does not list the projected or calculated LED lifetime, which is normally longer as TM-21 Addendum B explicitly states "The Calculated and Projected Lp(Dk) are not to be reported". This Lifetime refers to the life of a single LED however the system life is longer since the probability and binomial distribution of all LEDs in the system means that the average led is performing above the specification and compensates for the LEDs falling below.

Ambient Temp (°C)	25 °C	40 °C
L90B10	53,000 hrs	53,000 hrs
L80B10	>54,000 hrs	>54,000 hrs
L70B10	>54,000 hrs	>54,000 hrs

This rating defines the performance of the led within its lifetime. L relates to lumen depreciation, where the proceeding number gives the resultant lumen output at the end of it reported lifetime. L70, would mean 30% lumen depreciation which means 70% of its initial output and is tested accordingly to TM-21. The B part refers to failures, which can be define as the percentage of LEDs which fall below the L value in the projected lifetime. A value of B10 refers



COLOUR TEMPERATURE	
ССТ	4000 K
Luminaire Lumens	1600 lm
All photometric data has a tolerano	e of +10% Luminaire lumens refers to the

All photometric data has a tolerance of $\pm 10\%$. Luminaire lumens refers to the exit lumens or delivered lumens from the luminaire.

DRIVER	
Dimmable	Yes
Driver Included	Yes
Integrated Driver	No
Driver Mode	Constant Current
Driver Type	DALI DT6 LED Driver
DALI DT6 ~ Includes DALI-2 Driver with full support for DT6 allowing flicker free dimming with compliant DALI-2 Application controllers.	
Flex & Plug or Lead Length	2400 mm

WBC \sim Supplied with a Wire by click- 5 pin plug, model number LA1025/5

WBC Plug (5 pin)

COMPLIANCE	Ī

Wiring Type

Product Design Life 8 years

The product design life relates to the total product life which includes LEDs, drivers and the enclosure. This is different to the LED lifetime which only refers to the economical lifetime of the LEDs at which time the lumen output has dropped below the L Value. The product design life is calculated at the maximum ambient or working temperature of the product and takes into account the Daily Use.

Daily Use 16 hrs

The Daily Use is the recommended time required to meet the product's design life. Installations can exceed this time, however the product design life will be reduced proportionally.

Standards	AS/NZS 60598.1
	AS/NZS 60598.2.2
	AS/NZS 61347.1
	AS/NZS 61347.2.13
	IEC/TR 62778
	IEC 62031
	AS/NZS 61535.1
	AS CISPR 15
	IEC 62386-102
	IEC 62386-207


WARRANTY	
Commercial Use Warranty	5 RTB (Total 5 Years)
Warranty Operating Hours	30000 hrs

This product is provided with a warranty up until the stated warranty period or until the stated warranty operating hours has been reached (whichever occurs first).

DIMENSIONS	
Product Height	72 mm
Product Length	595 mm
Product Width	295 mm

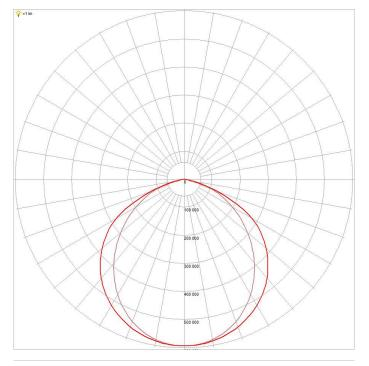
LINE DRAWINGS

EV/CURVE/ADV/306



PHOTOMETRICS

EV/CURVE/ADV/306/11W








Curve Advanced Troffer, CRI >80

FEATURES

- Low-glare curved reflector and even light distribution
- External LED driver for easy maintenance and installation
- Supplied with a choice of different softwiring and hardwiring options
- High efficiency design with >150Lm/W output
- Excellent L90B10 lifetime for energy efficient lighting designs
- Flicker free DALI-2 certified LED driver giving excellent compatibility



MECHANICAL	
Body Material	Cold rolled steel
Diffuser Material	PMMA
Product Finish	Powder coated
Fitting Colour	White
Installation Type	Recessed
IP Rating	IP40

ELECTRICAL	
Electrical Rating	Class II
Input Current	0.08 A
Input Frequency	50 Hz
Input voltage	230Vac
In Australia the Input voltage is defined as 230Vac -6%/+10%. This effectively means that the voltage range of these products are 216Vac - 253Vac or 240V +6%	

Maximum Wattage	15 W	
Power Factor	0.95	
Switch Type	Via DALI	



Working Temp Range	0 to 40 °C
--------------------	------------

LAMP	
Macadam Steps (SDCM)	4-step MacAdam Ellipse
CCT Configuration	Single
CRI	>80
Lamp/LED Current	400 mA
Lamp/LED voltage	36 V
System Efficiency	139 lm/W
UGR	<19

UGR (Unified Glare Rating) is reported as per AS/NZS 1680.2 using the following design parameters; room reflectance 0.7/0.5/0.2 (C/W/F), ceiling height 2.7m, LLF=0.8 (Nominal) from the corrected UGR table.

LED LIFETIME

LED Lifetime	>54,000 hrs
--------------	-------------

This is the Reported LED Lifetime in Hours based on TM-21. Ektor does not list the projected or calculated LED lifetime, which is normally longer as TM-21 Addendum B explicitly states "The Calculated and Projected Lp(Dk) are not to be reported". This Lifetime refers to the life of a single LED however the system life is longer since the probability and binomial distribution of all LEDs in the system means that the average led is performing above the specification and compensates for the LEDs falling below.

Ambient Temp (°C)	25 °C	40 °C
L90B10	53,000 hrs	53,000 hrs
L80B10	>54,000 hrs	>54,000 hrs
L70B10	>54,000 hrs	>54,000 hrs

This rating defines the performance of the led within its lifetime. L relates to lumen depreciation, where the proceeding number gives the resultant lumen output at the end of it reported lifetime. L70, would mean 30% lumen depreciation which means 70% of its initial output and is tested accordingly to TM-21. The B part refers to failures, which can be define as the percentage of LEDs which fall below the L value in the projected lifetime. A value of B10 refers to 10% failure and a value of B50 refers to 50% failure. After the defined lifetime, the system will reach the defined lumen depreciation and the average led



failures is defined by the B rating. The B rating is defined in and tested to IEC62717.

TM-21 Test Hours 9000 hrs	
---------------------------	--

COLOUR TEMPERATURE	
CCT	4000 K
Luminaire Lumens	2080 lm

All photometric data has a tolerance of $\pm 10\%$. Luminaire lumens refers to the exit lumens or delivered lumens from the luminaire.

DRIVER	
Dimmable	Yes
Driver Included	Yes
Integrated Driver	No
Driver Mode	Constant Current
Driver Type	DALI DT6 LED Driver

DALI DT6 \sim Includes DALI-2 Driver with full support for DT6 allowing flicker free dimming with compliant DALI-2 Application controllers.

Wiring Type	Re-wireable terminal block (4
	pin)

COMPLIANCE

Product Design Life

8 years

The product design life relates to the total product life which includes LEDs, drivers and the enclosure. This is different to the LED lifetime which only refers to the economical lifetime of the LEDs at which time the lumen output has dropped below the L Value. The product design life is calculated at the maximum ambient or working temperature of the product and takes into account the Daily Use.

Daily Use 16 hrs

The Daily Use is the recommended time required to meet the product's design life. Installations can exceed this time, however the product design life will be reduced proportionally.

Standards	AS/NZS 60598.1
	AS/NZS 60598.2.2
	AS/NZS 61347.1
	AS/NZS 61347.2.13
	IEC/TR 62778
	IEC 62031
	AS CISPR 15
	IEC 62386-102
	IEC 62386-207

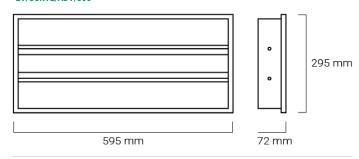
WARRANTY	
Commercial Use Warranty	5 RTB (Total 5 Years)
Warranty Operating Hours	30000 hrs

This product is provided with a warranty up until the stated warranty period or until the stated warranty operating hours has been reached (whichever occurs first).

DIMENSIONS	
Product Height	72 mm
Product Length	595 mm
Product Width	295 mm

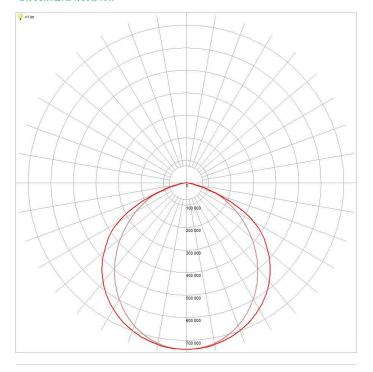
LINE DRAWINGS

EV/CURVE/ADV/306



PHOTOMETRICS

EV/CURVE/ADV/306/15W

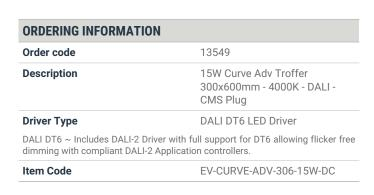




Curve Advanced Troffer, CRI >80

FEATURES

- Low-glare curved reflector and even light distribution
- External LED driver for easy maintenance and installation
- Supplied with a choice of different softwiring and hardwiring options
- High efficiency design with >150Lm/W output
- Excellent L90B10 lifetime for energy efficient lighting designs
- Flicker free DALI-2 certified LED driver giving excellent compatibility



MECHANICAL	
Body Material	Cold rolled steel
Diffuser Material	PMMA
Product Finish	Powder coated
Fitting Colour	White
Installation Type	Recessed
IP Rating	IP40

ELECTRICAL	
Electrical Rating	Class II
Input Current	0.08 A
Input Frequency	50 Hz
Input voltage	230Vac
In Australia the Input voltage is defined as 230Vac -6%/+10%. This effectively means that the voltage range of these products are 216Vac - 253Vac or 240V +6%	

Maximum Wattage	15 W
Power Factor	0.95



Switch Type	Via DALI
Working Temp Range	0 to 40 °C

LAMP	
Macadam Steps (SDCM)	4-step MacAdam Ellipse
CCT Configuration	Single
CRI	>80
Lamp/LED Current	400 mA
Lamp/LED voltage	36 V
System Efficiency	139 lm/W
UGR	<19

UGR (Unified Glare Rating) is reported as per AS/NZS 1680.2 using the following design parameters; room reflectance 0.7/0.5/0.2 (C/W/F), ceiling height 2.7m, LLF=0.8 (Nominal) from the corrected UGR table.

LED LIFETIME

LED Lifetime >54,000 hrs

This is the Reported LED Lifetime in Hours based on TM-21. Ektor does not list the projected or calculated LED lifetime, which is normally longer as TM-21 Addendum B explicitly states "The Calculated and Projected Lp(Dk) are not to be reported". This Lifetime refers to the life of a single LED however the system life is longer since the probability and binomial distribution of all LEDs in the system means that the average led is performing above the specification and compensates for the LEDs falling below.

Ambient Temp (°C)	25 °C	40 °C
L90B10	53,000 hrs	53,000 hrs
L80B10	>54,000 hrs	>54,000 hrs
L70B10	>54,000 hrs	>54,000 hrs

This rating defines the performance of the led within its lifetime. L relates to lumen depreciation, where the proceeding number gives the resultant lumen output at the end of it reported lifetime. L70, would mean 30% lumen depreciation which means 70% of its initial output and is tested accordingly to TM-21. The B part refers to failures, which can be define as the percentage of LEDs which fall below the L value in the projected lifetime. A value of B10 refers



TM-21 Test Hours	9000 hrs
Titl ET TOOLITOUTO	2000 1110

COLOUR TEMPERATURE	
ССТ	4000 K
Luminaire Lumens	2080 lm
All photometric data has a tolerance	of +10% Luminaire lumens refers to the

All photometric data has a tolerance of $\pm 10\%$. Luminaire lumens refers to the exit lumens or delivered lumens from the luminaire.

DRIVER	
Dimmable	Yes
Driver Included	Yes
Integrated Driver	No
Driver Mode	Constant Current
Driver Type	DALI DT6 LED Driver
DALI DT6 \sim Includes DALI-2 Driver with full support for DT6 allowing flicker free dimming with compliant DALI-2 Application controllers.	
Flex & Plug or Lead Length	2400 mm

Wiring Type	CMS Plug (5 pin)
CMS ~ Supplied with a CMS Electrad	com- 5 pin plug to suit QF series wiring,
model number QFP3AT	

WARRANTY

Commercial Use Warranty 5 RTB (Total 5 Years)

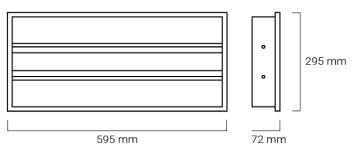
Warranty Operating Hours 30000 hrs

This product is provided with a warranty up until the stated warranty period or until the stated warranty operating hours has been reached (whichever occurs first).

DIMENSIONS	
Product Height	72 mm
Product Length	595 mm
Product Width	295 mm

LINE DRAWINGS

EV/CURVE/ADV/306



COMPLIANCE

Product Design Life

8 years

The product design life relates to the total product life which includes LEDs, drivers and the enclosure. This is different to the LED lifetime which only refers to the economical lifetime of the LEDs at which time the lumen output has dropped below the L Value. The product design life is calculated at the maximum ambient or working temperature of the product and takes into account the Daily Use.

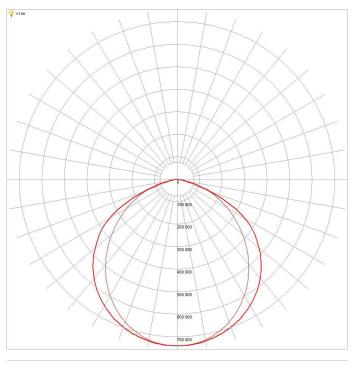
Daily Use 16 hrs

The Daily Use is the recommended time required to meet the product's design life. Installations can exceed this time, however the product design life will be reduced proportionally.

Standards	AS/NZS 60598.1
	AS/NZS 60598.2.2
	AS/NZS 61347.1
	AS/NZS 61347.2.13
	IEC/TR 62778
	IEC 62031
	AS/NZS 61535.1
	AS CISPR 15
	IEC 62386-102
	IEC 62386-207

PHOTOMETRICS

EV/CURVE/ADV/306/15W





Curve Advanced Troffer, CRI >80

FEATURES

- Low-glare curved reflector and even light distribution
- External LED driver for easy maintenance and installation
- Supplied with a choice of different softwiring and hardwiring options
- High efficiency design with >150Lm/W output
- Excellent L90B10 lifetime for energy efficient lighting designs
- Flicker free DALI-2 certified LED driver giving excellent compatibility



MECHANICAL	
Body Material	Cold rolled steel
Diffuser Material	PMMA
Product Finish	Powder coated
Fitting Colour	White
Installation Type	Recessed
IP Rating	IP40

ELECTRICAL	
Electrical Rating	Class II
Input Current	0.08 A
Input Frequency	50 Hz
Input voltage	230Vac
In Australia the Input voltage is defined as 230Vac -6%/+10%. This effectively means that the voltage range of these products are 216Vac - 253Vac or 240V +6%	

+6%	
Maximum Wattage	15 W
Power Factor	0.95



Switch Type	Via DALI
Working Temp Range	0 to 40 °C

LAMP	
Macadam Steps (SDCM)	4-step MacAdam Ellipse
CCT Configuration	Single
CRI	>80
Lamp/LED Current	400 mA
Lamp/LED voltage	36 V
System Efficiency	139 lm/W
UGR	<19

UGR (Unified Glare Rating) is reported as per AS/NZS 1680.2 using the following design parameters; room reflectance 0.7/0.5/0.2 (C/W/F), ceiling height 2.7m, LLF=0.8 (Nominal) from the corrected UGR table.

LED LIFETIME

LED Lifetime >54,000 hrs

This is the Reported LED Lifetime in Hours based on TM-21. Ektor does not list the projected or calculated LED lifetime, which is normally longer as TM-21 Addendum B explicitly states "The Calculated and Projected Lp(Dk) are not to be reported". This Lifetime refers to the life of a single LED however the system life is longer since the probability and binomial distribution of all LEDs in the system means that the average led is performing above the specification and compensates for the LEDs falling below.

Ambient Temp (°C)	25 °C	40 °C
L90B10	53,000 hrs	53,000 hrs
L80B10	>54,000 hrs	>54,000 hrs
L70B10	>54,000 hrs	>54,000 hrs

This rating defines the performance of the led within its lifetime. L relates to lumen depreciation, where the proceeding number gives the resultant lumen output at the end of it reported lifetime. L70, would mean 30% lumen depreciation which means 70% of its initial output and is tested accordingly to TM-21. The B part refers to failures, which can be define as the percentage of LEDs which fall below the L value in the projected lifetime. A value of B10 refers



TM-21 Test Hours 9000 hrs

COLOUR TEMPERATURE		
ССТ	4000 K	
Luminaire Lumens	2080 lm	

All photometric data has a tolerance of $\pm 10\%$. Luminaire lumens refers to the exit lumens or delivered lumens from the luminaire.

DRIVER		
Dimmable	Yes	
Driver Included	Yes	
Integrated Driver	No	
Driver Mode	Constant Current	
Driver Type	DALI DT6 LED Driver	
DALI DT6 \sim Includes DALI-2 Driver with full support for DT6 allowing flicker free dimming with compliant DALI-2 Application controllers.		
Flex & Plug or Lead Length	2400 mm	
Wiring Type	WBC Plug (5 pin)	
WBC ~ Supplied with a Wire by click- 5 p	in plug, model number LA1025/5	

COMPLIANCE

Product Design Life

8 years

The product design life relates to the total product life which includes LEDs, drivers and the enclosure. This is different to the LED lifetime which only refers to the economical lifetime of the LEDs at which time the lumen output has dropped below the L Value. The product design life is calculated at the maximum ambient or working temperature of the product and takes into account the Daily Use.

Daily Use 16 hrs

The Daily Use is the recommended time required to meet the product's design life. Installations can exceed this time, however the product design life will be reduced proportionally.

Standards	AS/NZS 60598.1	
	AS/NZS 60598.2.2	
	AS/NZS 61347.1	
	AS/NZS 61347.2.13	
	IEC/TR 62778	
	IEC 62031	
	AS/NZS 61535.1	
	AS CISPR 15	
	IEC 62386-102	
	IEC 62386-207	

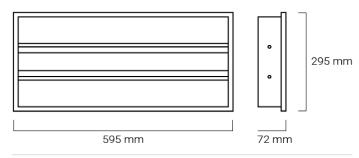
WARRANTY	
Commercial Use Warranty	5 RTB (Total 5 Years)
Warranty Operating Hours	30000 hrs

This product is provided with a warranty up until the stated warranty period or until the stated warranty operating hours has been reached (whichever occurs first).

DIMENSIONS	
Product Height	72 mm
Product Length	595 mm
Product Width	295 mm

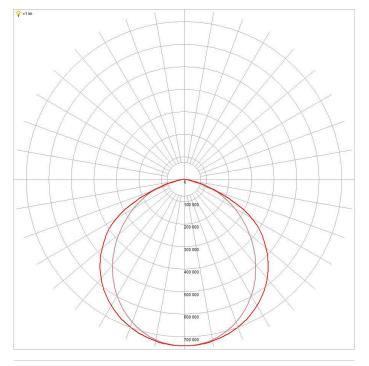
LINE DRAWINGS

EV/CURVE/ADV/306



PHOTOMETRICS

EV/CURVE/ADV/306/15W

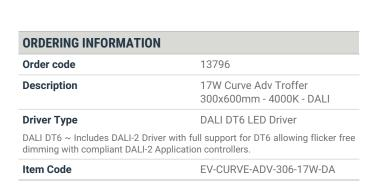




Curve Advanced Troffer, CRI >80

FEATURES

- Low-glare curved reflector and even light distribution
- External LED driver for easy maintenance and installation
- Supplied with a choice of different softwiring and hardwiring options
- High efficiency design with >150Lm/W output
- Excellent L90B10 lifetime for energy efficient lighting designs
- Flicker free DALI-2 certified LED driver giving excellent compatibility



MECHANICAL	
Body Material	Cold rolled steel
Diffuser Material	PMMA
Product Finish	Powder coated
Fitting Colour	White
Installation Type	Recessed
IP Rating	IP40

ELECTRICAL	
Electrical Rating	Class II
Input Current	0.09 A
Input Frequency	50 Hz
Input voltage	230Vac
1 3	d as 230Vac -6%/+10%. This effectively products are 216Vac - 253Vac or 240V

Maximum Wattage	16.7 W
Power Factor	0.95
Switch Type	Via DALI



Working Temp Range	0 to 40 °C
--------------------	------------

LAMP	
Macadam Steps (SDCM)	4-step MacAdam Ellipse
CCT Configuration	Single
CRI	>80
Lamp/LED Current	450 mA
Lamp/LED voltage	36 V
System Efficiency	135 lm/W
UGR	<19

UGR (Unified Glare Rating) is reported as per AS/NZS 1680.2 using the following design parameters; room reflectance 0.7/0.5/0.2 (C/W/F), ceiling height 2.7m, LLF=0.8 (Nominal) from the corrected UGR table.

LED LIFETIME

LED Lifetime	>54,000 hrs
--------------	-------------

This is the Reported LED Lifetime in Hours based on TM-21. Ektor does not list the projected or calculated LED lifetime, which is normally longer as TM-21 Addendum B explicitly states "The Calculated and Projected Lp(Dk) are not to be reported". This Lifetime refers to the life of a single LED however the system life is longer since the probability and binomial distribution of all LEDs in the system means that the average led is performing above the specification and compensates for the LEDs falling below.

Ambient Temp (°C)	25 °C	40 °C
L90B10	53,000 hrs	53,000 hrs
L80B10	>54,000 hrs	>54,000 hrs
L70B10	>54.000 hrs	>54.000 hrs

This rating defines the performance of the led within its lifetime. L relates to lumen depreciation, where the proceeding number gives the resultant lumen output at the end of it reported lifetime. L70, would mean 30% lumen depreciation which means 70% of its initial output and is tested accordingly to TM-21. The B part refers to failures, which can be define as the percentage of LEDs which fall below the L value in the projected lifetime. A value of B10 refers to 10% failure and a value of B50 refers to 50% failure. After the defined lifetime, the system will reach the defined lumen depreciation and the average led



failures is defined by the B rating. The B rating is defined in and tested to IEC62717.

TM-21 Test Hours	9000 hrs	
------------------	----------	--

COLOUR TEMPERATURE	
ССТ	4000 K
Luminaire Lumens	2260 lm

All photometric data has a tolerance of ±10%. Luminaire lumens refers to the exit lumens or delivered lumens from the luminaire.

DRIVER		
Dimmable	Yes	
Driver Included	Yes	
Integrated Driver	No	
Driver Mode Constant Current		
Driver Type	DALI DT6 LED Driver	
DALI DT6 ~ Includes DALI-2 Driver with full support for DT6 allowing flicker free dimming with compliant DALI-2 Application controllers.		

Wiring Type	Re-wireable terminal block (4
	pin)

COMPLIANCE

Product Design Life

8 years

The product design life relates to the total product life which includes LEDs, drivers and the enclosure. This is different to the LED lifetime which only refers to the economical lifetime of the LEDs at which time the lumen output has dropped below the L Value. The product design life is calculated at the maximum ambient or working temperature of the product and takes into account the Daily Use.

Daily Use 16 hrs

The Daily Use is the recommended time required to meet the product's design life. Installations can exceed this time, however the product design life will be reduced proportionally.

Standards	AS/NZS 60598.1	
	AS/NZS 60598.2.2	
	AS/NZS 61347.1	
	AS/NZS 61347.2.13	
	IEC/TR 62778	
	IEC 62031	
	AS CISPR 15	
	IEC 62386-102	
	IEC 62386-207	

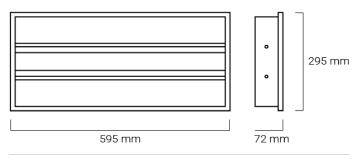
WARRANTY	
Commercial Use Warranty	5 RTB (Total 5 Years)
Warranty Operating Hours	30000 hrs

This product is provided with a warranty up until the stated warranty period or until the stated warranty operating hours has been reached (whichever occurs first).

DIMENSIONS	
Product Height	72 mm
Product Length	595 mm
Product Width	295 mm

LINE DRAWINGS

EV/CURVE/ADV/306

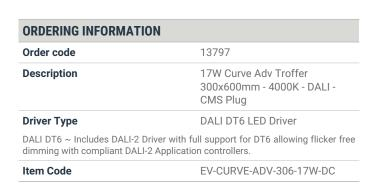




Curve Advanced Troffer, CRI >80

FEATURES

- Low-glare curved reflector and even light distribution
- External LED driver for easy maintenance and installation
- Supplied with a choice of different softwiring and hardwiring options
- High efficiency design with >150Lm/W output
- Excellent L90B10 lifetime for energy efficient lighting designs
- Flicker free DALI-2 certified LED driver giving excellent compatibility



MECHANICAL	
Body Material	Cold rolled steel
Diffuser Material	PMMA
Product Finish	Powder coated
Fitting Colour	White
Installation Type	Recessed
IP Rating	IP40

ELECTRICAL	
Electrical Rating	Class II
Input Current	0.09 A
Input Frequency	50 Hz
Input voltage	230Vac
In Australia the Input voltage is defined as 230Vac -6%/+10%. This effectively means that the voltage range of these products are 216Vac - 253Vac or 240V +6%	

16.7 W
0.95



Switch Type	Via DALI
Working Temp Range	0 to 40 °C

LAMP	
Macadam Steps (SDCM)	4-step MacAdam Ellipse
CCT Configuration	Single
CRI	>80
Lamp/LED Current	450 mA
Lamp/LED voltage	36 V
System Efficiency	135 lm/W
UGR	<19

UGR (Unified Glare Rating) is reported as per AS/NZS 1680.2 using the following design parameters; room reflectance 0.7/0.5/0.2 (C/W/F), ceiling height 2.7m, LLF=0.8 (Nominal) from the corrected UGR table.

LED LIFETIME

LED Lifetime >54,000 hrs

This is the Reported LED Lifetime in Hours based on TM-21. Ektor does not list the projected or calculated LED lifetime, which is normally longer as TM-21 Addendum B explicitly states "The Calculated and Projected Lp(Dk) are not to be reported". This Lifetime refers to the life of a single LED however the system life is longer since the probability and binomial distribution of all LEDs in the system means that the average led is performing above the specification and compensates for the LEDs falling below.

Ambient Temp (°C)	25 °C	40 °C
L90B10	53,000 hrs	53,000 hrs
L80B10	>54,000 hrs	>54,000 hrs
L70B10	>54,000 hrs	>54,000 hrs

This rating defines the performance of the led within its lifetime. L relates to lumen depreciation, where the proceeding number gives the resultant lumen output at the end of it reported lifetime. L70, would mean 30% lumen depreciation which means 70% of its initial output and is tested accordingly to TM-21. The B part refers to failures, which can be define as the percentage of LEDs which fall below the L value in the projected lifetime. A value of B10 refers



COLOUR TEMPERATURE	
ССТ	4000 K
Luminaire Lumens	2260 lm

All photometric data has a tolerance of $\pm 10\%$. Luminaire lumens refers to the exit lumens or delivered lumens from the luminaire.

DRIVER		
Dimmable	Yes	
Driver Included	Yes	
Integrated Driver	No	
Driver Mode	Constant Current	
Driver Type	DALI DT6 LED Driver	
DALI DT6 \sim Includes DALI-2 Driver with full support for DT6 allowing flicker free dimming with compliant DALI-2 Application controllers.		
Flex & Plug or Lead Length	2400 mm	
Wiring Type	CMS Plug (5 pin)	
CMS \sim Supplied with a CMS Electracom- 5 pin plug to suit QF series wiring, model number QFP3AT		

COMPLIANCE

Product Design Life

8 years

The product design life relates to the total product life which includes LEDs, drivers and the enclosure. This is different to the LED lifetime which only refers to the economical lifetime of the LEDs at which time the lumen output has dropped below the L Value. The product design life is calculated at the maximum ambient or working temperature of the product and takes into account the Daily Use.

Daily Use 16 hrs

The Daily Use is the recommended time required to meet the product's design life. Installations can exceed this time, however the product design life will be reduced proportionally.

Standards	AS/NZS 60598.1
	AS/NZS 60598.2.2
	AS/NZS 61347.1
	AS/NZS 61347.2.13
	IEC/TR 62778
	IEC 62031
	AS/NZS 61535.1
	AS CISPR 15
	IEC 62386-102
	IEC 62386-207

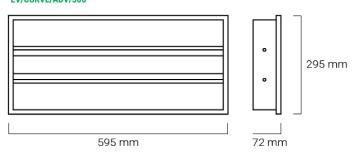
WARRANTY Commercial Use Warranty 5 RTB (Total 5 Years) Warranty Operating Hours 30000 hrs

This product is provided with a warranty up until the stated warranty period or until the stated warranty operating hours has been reached (whichever occurs first).

DIMENSIONS	
Product Height	72 mm
Product Length	595 mm
Product Width	295 mm

LINE DRAWINGS

EV/CURVE/ADV/306

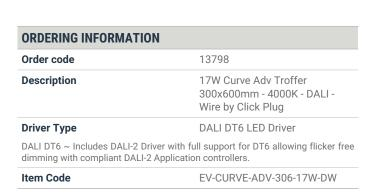




Curve Advanced Troffer, CRI >80

FEATURES

- Low-glare curved reflector and even light distribution
- External LED driver for easy maintenance and installation
- Supplied with a choice of different softwiring and hardwiring options
- High efficiency design with >150Lm/W output
- Excellent L90B10 lifetime for energy efficient lighting designs
- Flicker free DALI-2 certified LED driver giving excellent compatibility



MECHANICAL	
Body Material	Cold rolled steel
Diffuser Material	PMMA
Product Finish	Powder coated
Fitting Colour	White
Installation Type	Recessed
IP Rating	IP40

ELECTRICAL	
Electrical Rating	Class II
Input Current	0.09 A
Input Frequency	50 Hz
Input voltage	230Vac
1	defined as 230Vac -6%/+10%. This effectively f these products are 216Vac - 253Vac or 240V
Inrush Current	0.09 A
Maximum Wattage	16.7 W



Power Factor	0.95
Switch Type	Via DALI
Working Temp Range	0 to 40 °C

LAMP	
Macadam Steps (SDCM)	4-step MacAdam Ellipse
CCT Configuration	Single
CRI	>80
Lamp/LED Current	450 mA
Lamp/LED voltage	36 V
System Efficiency	135 lm/W
UGR	<19

UGR (Unified Glare Rating) is reported as per AS/NZS 1680.2 using the following design parameters; room reflectance 0.7/0.5/0.2 (C/W/F), ceiling height 2.7m, LLF=0.8 (Nominal) from the corrected UGR table.

LED LIFETIME

LED Lifetime	>54.000 hrs

This is the Reported LED Lifetime in Hours based on TM-21. Ektor does not list the projected or calculated LED lifetime, which is normally longer as TM-21 Addendum B explicitly states "The Calculated and Projected Lp(Dk) are not to be reported". This Lifetime refers to the life of a single LED however the system life is longer since the probability and binomial distribution of all LEDs in the system means that the average led is performing above the specification and compensates for the LEDs falling below.

Ambient Temp (°C)	25 °C	40 °C
L90B10	53,000 hrs	53,000 hrs
L80B10	>54,000 hrs	>54,000 hrs
L70B10	>54,000 hrs	>54,000 hrs

This rating defines the performance of the led within its lifetime. L relates to lumen depreciation, where the proceeding number gives the resultant lumen output at the end of it reported lifetime. L70, would mean 30% lumen depreciation which means 70% of its initial output and is tested accordingly to



TM-21. The B part refers to failures, which can be define as the percentage of LEDs which fall below the L value in the projected lifetime. A value of B10 refers to 10% failure and a value of B50 refers to 50% failure. After the defined lifetime, the system will reach the defined lumen depreciation and the average led failures is defined by the B rating. The B rating is defined in and tested to IEC62717.

TM-21 Test Hours	9000 hrs

All photometric data has a tolerance of $\pm 10\%$. Luminaire lumens refers to the exit lumens or delivered lumens from the luminaire.

DRIVER	
Dimmable	Yes
Driver Included	Yes
Integrated Driver	No
Driver Mode	Constant Current
Driver Type	DALI DT6 LED Driver
DALI DT6 ~ Includes DALI-2 Driver with full support for DT6 allowing flicker free	

DALI DT6 ~ Includes DALI-2 Driver with full support for DT6 allowing flicker free dimming with compliant DALI-2 Application controllers.

Flex & Plug or Lead Length	2400 mm
Wiring Type	WBC Plug (5 pin)

WBC ~ Supplied with a Wire by click- 5 pin plug, model number LA1025/5

COMPLIANCE

Product Design Life

8 years

The product design life relates to the total product life which includes LEDs, drivers and the enclosure. This is different to the LED lifetime which only refers to the economical lifetime of the LEDs at which time the lumen output has dropped below the L Value. The product design life is calculated at the maximum ambient or working temperature of the product and takes into account the Daily Use.

Daily Use 16 hrs

The Daily Use is the recommended time required to meet the product's design life. Installations can exceed this time, however the product design life will be reduced proportionally.

Standards	AS/NZS 60598.1	
	AS/NZS 60598.2.2	
	AS/NZS 61347.1	
	AS/NZS 61347.2.13	
	IEC/TR 62778	
	IEC 62031	
	AS/NZS 61535.1	
	AS CISPR 15	
	IEC 62386-102	
	IEC 62386-207	

WARRANTY	
Commercial Use Warranty	5 RTB (Total 5 Years)
Warranty Operating Hours	30000 hrs

This product is provided with a warranty up until the stated warranty period or until the stated warranty operating hours has been reached (whichever occurs first).

DIMENSIONS	
Product Height	72 mm
Product Length	595 mm
Product Width	295 mm

LINE DRAWINGS

EV/CURVE/ADV/306

