

NEO-PRO-13-SM

















LED Surface Mounted Downlight

Description

The NEO-PRO range of LED downlights are the latest upgrade to the NEO Series, with improved functions such as TRIO Tricolour switchable technology as well as a higher IP Rating for wet areas. Designed to reduce glare as well as maintaining high performance in light output and energy consumption. LED recessed downlight with anti-glare deep set frame, frosted diffuser, and an integrated dimmable LED driver with flex & plug. Fully dimmable with suitable dimmers.

Now with TRIO, the added option of changing the colour temperature output of the downlight with a dip switch at the back of the fitting.



240V Input Voltage: Power (W): 13 **IP65** IP rating (IP):

Lumens (lm): Warm White 3000K - 1000lm

Neutral White 4000K - 1200lm

White 5700K - 1100lm

LED type: **SMD**

CCT: 3000K - 4000K - 5700K (Switchable)

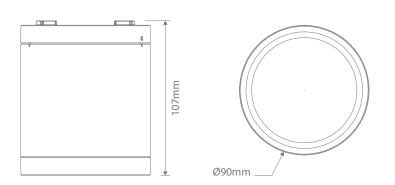
CRI: Beam angle (°): 75° Dimmable: Yes*

50,000hrs Lifespan (hrs):

*Fully dimmable with suitable dimmers.



Diagrams / Additional



Item No.	Variant		CCT
	Wht	Blk	CCI
NEO-PRO-13-SM	20891	20890	TRIO



NEO-PRO-25-SM

















LED Surface Mounted Downlight

Description

The NEO-PRO range of LED downlights are the latest upgrade to the NEO Series, with improved functions such as TRIO Tricolour switchable technology as well as a higher IP Rating for wet areas. Designed to reduce glare as well as maintaining high performance in light output and energy consumption. LED recessed downlight with anti-glare deep set frame, frosted diffuser, and an integrated dimmable LED driver with flex & plug. Fully dimmable with suitable dimmers.

Now with TRIO, the added option of changing the colour temperature output of the downlight with a dip switch at the back of the fitting.



Input Voltage: 240V Power (W): 25 IP rating (IP): IP65

Lumens (lm): Warm White 3000K - 2200lm

Neutral White 4000K - 2400lm

White 5700K - 2300lm

LED type: SMD

CCT: 3000K - 4000K - 5700K (Switchable)

CRI: ≥80

Beam angle (°): 75°

Dimmable: Yes*

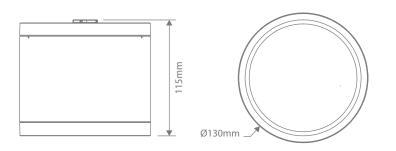
Lifespan (hrs): 50,000

Lifespan (hrs): 50,000hrs

*Fully dimmable with suitable dimmers.



Diagrams / Additional



Item No.	Variant		CCT
	Wht	Blk	CCI
NEO-PRO-25-SM	20893	20892	TRIO



NEO-PRO-35-SM

















LED Surface Mounted Downlight

Description

The NEO-PRO range of LED downlights are the latest upgrade to the NEO Series, with improved functions such as TRIO Tricolour switchable technology as well as a higher IP Rating for wet areas. Designed to reduce glare as well as maintaining high performance in light output and energy consumption. LED recessed downlight with anti-glare deep set frame, frosted diffuser, and an integrated dimmable LED driver with flex & plug. Fully dimmable with suitable dimmers.

Now with TRIO, the added option of changing the colour temperature output of the downlight with a dip switch at the back of the fitting.

Specification Features

240V Input Voltage: Power (W): 35 **IP65** IP rating (IP):

Lumens (lm): Warm White 3000K - 3000lm

Neutral White 4000K - 3200lm

White 5700K - 3100lm

LED type: **SMD**

3000K - 4000K - 5700K (Switchable) CCT:

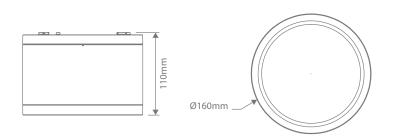
CRI: Beam angle (°): 75° Dimmable: Yes*

Lifespan (hrs): 50,000hrs

*Fully dimmable with suitable dimmers.



Diagrams / Additional



Item No.	Variant		CCT
	Wht	Blk	CCI
NEO-PRO-35-SM	20895	20894	TRIO