

# Pipe-60















# 1.7M LED Linear Pendant

### Description

The PIPE-60 is the latest in our Linear LED Pendant range. Incorporating a full wrap around opal diffuser and available in anodized aluminium, powder coated black or powder coated white in two lengths as standard: 1.2M and 1.7M (custom lengths available upon request). Proudly assembled and powder coated in Australia, the profile includes remote mount Driver and Plex-19.2 strip. The PIPE-60 pendants can be used in many applications ranging from commercial projects through to retail area spacing and residential living areas. Supplied with remote driver which needs to be mounted separately.

#### **Specification Features**

Input Voltage: 240V Power (W): 31 IP rating (IP): 20

Lumens (lm): Warm White 3000K - 2349lm

Neutral White 4000K - 2546lm

White 5000K - 2546lm

LED type: SMD

CCT: 3000K - 4000K - 5000K

CRI: ≥80

Beam angle (°): 120°


Dimmable: No

Lifespan (hrs): 50,000hrs

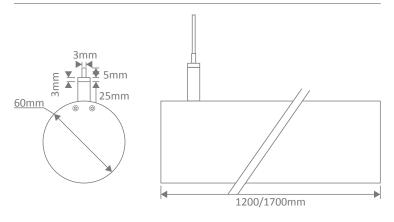
Note: This product is made to order and may have a lead time.

Note: LED Driver must be installed in the ceiling remotely (please consult your electrician before

installing).



## Diagrams / Additional



Item No.	Variant	Colour
	23125	3000K
PIPE-60-1.7M-ALU	23126	4000K
	23127	5000K

Item No.	Variant	Colour
PIPE-60-1.7M-BLK	23130	3000K
	23131	4000K
	23132	5000K

Item No.	Variant	Colour
PIPE-60-1.7M-WHT	23135	3000K
	23136	4000K
	23137	5000K



# Pipe-60















# 1.2M LED Linear Pendant

#### Description

The PIPE-60 is the latest in our Linear LED Pendant range. Incorporating a full wrap around opal diffuser and available in anodized aluminium, powder coated black or powder coated white in two lengths as standard: 1.2M and 1.7M (custom lengths available upon request). Proudly assembled and powder coated in Australia, the profile includes remote mount Driver and Plex-19.2 strip. The PIPE-60 pendants can be used in many applications ranging from commercial projects through to retail area spacing and residential living areas.

### **Specification Features**

Input Voltage: 240V Power (W): 21 IP rating (IP): 20

Lumens (lm): Warm White 3000K - 1658lm

Neutral White 4000K - 1797lm

White 5000K - 1797lm

LED type: SMD

CCT: 3000K - 4000K - 5000K

CRI: ≥80

Beam angle (°): 120°

Dimmable: No

Lifespan (hrs): 50,000hrs

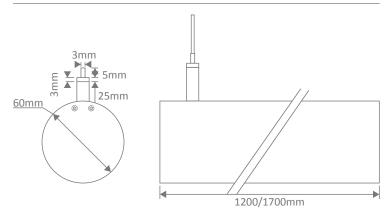
Note: This product is made to order and may have a lead time.

Note: LED Driver must be installed in the ceiling remotely (please consult your electrician before

installing).



## Diagrams / Additional



Item No.	Variant	Colour
	23110	3000K
PIPE-60-1.2M-ALU	23111	4000K
	23112	5000K

Item No.	Variant	Colour
PIPE-60-1.2M-BLK	23115	3000K
	23116	4000K
	23117	5000K

Item No.	Variant	Colour
PIPE-60-1.2M-WHT	23120	3000K
	23121	4000K
	23122	5000K