

AT9426/BC/CW

11W A60 LED lamp. Non dimmable. Frosted lens

Features

- Energy efficient LED lamp
- Long Life
- No mercury Content
- Suitable replacement for halogen and incandescent lamps



ORDERING INFORMATION

Order code	12486
Description	A60 11W LED LAMP B22 CW NON-DIM FROSTED
Driver Type	Fixed output
Item Code	AT9426/BC/CW

MECHANICAL

Adjustability	Fixed
Diffuser Material	Polycarbonate
Product Finish	Frosted
Fitting Colour	White
IP Rating	IP20

ELECTRICAL

Input Frequency	50 Hz
Input voltage	230Vac

In Australia the Input voltage is defined as 230Vac -6%/+10%. This effectively means that the voltage range of these products are 216Vac - 253Vac or 240V +6%

12.2 W
0.5
Inline
11 W
-20 to 40 °C
11 W

LAMP

Beam Angle	300 °
Bulb Type	A60
CCT Configuration	Single
CRI	>80
Globe Base	B22 / BC
Globe Included	Yes
Lamp/LED Current	34 mA
Lamp/LED voltage	260 V
Led Package	2835
Maximum Bulb Wattage	12 W
Number of Lamps	1

LED LIFETIME

LED	Lifetime	15000 h	۱rs

This is the Reported LED Lifetime in Hours based on TM-21. Atom does not list the projected or calculated LED lifetime, which is normally longer as TM-21 Addendum B explicitly states "The Calculated and Projected Lp(Dk) are not to be reported". This Lifetime refers to the life of a single LED however the system life is longer since the probability and binomial distribution of all LEDs in the system means that the average led is performing above the specification and compensates for the LEDs falling below.





ССТ	4000 K
CCT Colour	Cool White
LED Wattage	8.84 W
System Lumens 1100 lm	
All photometric data has a tolerance of ±10%.	

DRIVER

Dimmable	No
Driver Included	Yes
Integrated Driver	Yes
Driver Type	Fixed output

COMPLIANCE

Product Design Life 10 years

The product design life relates to the total product life which includes LEDs, drivers and the enclosure. This is different to the LED lifetime which only refers to the economical lifetime of the LEDs at which time the lumen output has dropped below the L Value. The product design life is calculated at the maximum ambient or working temperature of the product and takes into account the Daily Use.

Daily Use 4 hrs

The Daily Use is the recommended time required to meet the product's design life. Installations can exceed this time, however the product design life will be reduced proportionally.

Standards	AS/NZS 62560
	IEC/TR 62778
	AS CISPR 15

WARRANTY

Domestic Use Warranty	1 (Yr) RTB
VIP Warranty	2 RTB (Total 2 Years)

VIP warranty is available to registered users and is subjected to additional terms and conditions.

Warranty Operating Hours 500 hrs

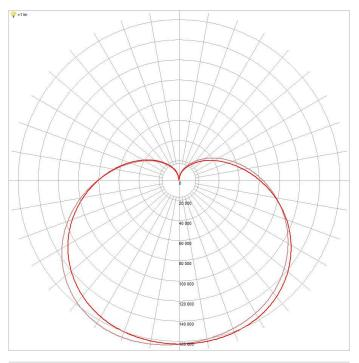
This product is provided with a warranty up until the stated warranty period or until the stated warranty operating hours has been reached (whichever occurs first).

DIMENSIONS

Product Diameter	60 mm
Product Height	120 mm
Product Weight	42 g
Product Width	60 mm

PHOTOMETRICS

AT9426/BC/CW





AT9426/ES/WW

11W A60 LED lamp. Non dimmable. Frosted lens

Features

- Energy efficient LED lamp
- Long Life
- No mercury Content
- Suitable replacement for halogen and incandescent lamps



ORDERING INFORMATION

Order code	12483
Description	A60 11W LED LAMP E27 WW NON-DIM FROSTED
Driver Type	Fixed output
Item Code	AT9426/ES/WW

MECHANICAL

Adjustability	Fixed
Diffuser Material	Polycarbonate
Product Finish	Frosted
Fitting Colour	White
IP Rating	IP20

ELECTRICAL

Input Frequency	50 Hz
Input voltage	230Vac

In Australia the Input voltage is defined as 230Vac -6%/+10%. This effectively means that the voltage range of these products are 216Vac - 253Vac or 240V +6%

Maximum Wattage	12.2 W
Power Factor	0.5
Switch Type	Inline
System Max Wattage	11 W
Working Temp Range	-20 to 40 °C

LAMP

Beam Angle	300 °
Bulb Type	A60
CCT Configuration	Single
CRI	>80
Globe Base	E27
Globe Included	Yes
Lamp/LED Current	34 mA
Lamp/LED voltage	260 V
Led Package	2835
Maximum Bulb Wattage	12 W
Number of Lamps	1

LED LIFETIME

LED	Lifetime	15000 h	rs

This is the Reported LED Lifetime in Hours based on TM-21. Atom does not list the projected or calculated LED lifetime, which is normally longer as TM-21 Addendum B explicitly states "The Calculated and Projected Lp(Dk) are not to be reported". This Lifetime refers to the life of a single LED however the system life is longer since the probability and binomial distribution of all LEDs in the system means that the average led is performing above the specification and compensates for the LEDs falling below.





ССТ	3000 K
CCT Colour	Warm White
LED Wattage	8.84 W
System Lumens 1060 lm	
All photometric data has a tolerance of ±10%.	

DRIVER

Dimmable	No
Driver Included	Yes
Integrated Driver	Yes
Driver Type	Fixed output

COMPLIANCE

Product Design Life 10 years

The product design life relates to the total product life which includes LEDs, drivers and the enclosure. This is different to the LED lifetime which only refers to the economical lifetime of the LEDs at which time the lumen output has dropped below the L Value. The product design life is calculated at the maximum ambient or working temperature of the product and takes into account the Daily Use.

Daily Use 4 hrs

The Daily Use is the recommended time required to meet the product's design life. Installations can exceed this time, however the product design life will be reduced proportionally.

Standards	AS/NZS 62560
	IEC/TR 62778
	AS CISPR 15

WARRANTY

Domestic Use Warranty	1 (Yr) RTB
VIP Warranty	2 RTB (Total 2 Years)
V/ID	

VIP warranty is available to registered users and is subjected to additional terms and conditions.

Warranty Operating Hours 500 hrs

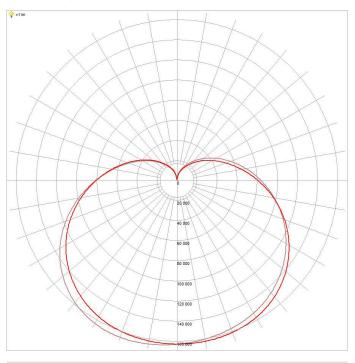
This product is provided with a warranty up until the stated warranty period or until the stated warranty operating hours has been reached (whichever occurs first).

DIMENSIONS

Product Diameter	60 mm
Product Height	120 mm
Product Weight	42 g
Product Width	60 mm

PHOTOMETRICS

AT9426/ES/WW





AT9426/ES/CW

11W A60 LED lamp. Non dimmable. Frosted lens

Features

- Energy efficient LED lamp
- Long Life
- No mercury Content
- Suitable replacement for halogen and incandescent lamps



ORDERING INFORMATION

Order code	12484
Description	A60 11W LED LAMP E27 CW NON-DIM FROSTED
Driver Type	Fixed output
Item Code	AT9426/ES/CW

MECHANICAL

Adjustability	Fixed
Diffuser Material	Polycarbonate
Product Finish	Frosted
Fitting Colour	White
IP Rating	IP20

ELECTRICAL

Input Frequency	50 Hz
Input voltage	230Vac

In Australia the Input voltage is defined as 230Vac -6%/+10%. This effectively means that the voltage range of these products are 216Vac - 253Vac or 240V +6%

Maximum Wattage	12.2 W
Power Factor	0.5
Switch Type	Inline
System Max Wattage	11 W
Working Temp Range	-20 to 40 °C

LAMP

Beam Angle	300 °
Bulb Type	A60
CCT Configuration	Single
CRI	>80
Globe Base	E27
Globe Included	Yes
Lamp/LED Current	34 mA
Lamp/LED voltage	260 V
Led Package	2835
Maximum Bulb Wattage	12 W
Number of Lamps	1

LED LIFETIME

LED	Lifetime	15000 h	۱rs

This is the Reported LED Lifetime in Hours based on TM-21. Atom does not list the projected or calculated LED lifetime, which is normally longer as TM-21 Addendum B explicitly states "The Calculated and Projected Lp(Dk) are not to be reported". This Lifetime refers to the life of a single LED however the system life is longer since the probability and binomial distribution of all LEDs in the system means that the average led is performing above the specification and compensates for the LEDs falling below.





ССТ	4000 K
CCT Colour	Cool White
LED Wattage	8.84 W
System Lumens	1100 lm
All photometric data has a tolerance of ±10%.	

DRIVER

Dimmable	No
Driver Included	Yes
Integrated Driver	Yes
Driver Type	Fixed output

COMPLIANCE

Product Design Life 10 years

The product design life relates to the total product life which includes LEDs, drivers and the enclosure. This is different to the LED lifetime which only refers to the economical lifetime of the LEDs at which time the lumen output has dropped below the L Value. The product design life is calculated at the maximum ambient or working temperature of the product and takes into account the Daily Use.

Daily Use 4 hrs

The Daily Use is the recommended time required to meet the product's design life. Installations can exceed this time, however the product design life will be reduced proportionally.

Standards	AS/NZS 62560
	IEC/TR 62778
	AS CISPR 15

WARRANTY

Domestic Use Warranty	1 (Yr) RTB
VIP Warranty	2 RTB (Total 2 Years)
V/ID	

VIP warranty is available to registered users and is subjected to additional terms and conditions.

Warranty Operating Hours 500 hrs

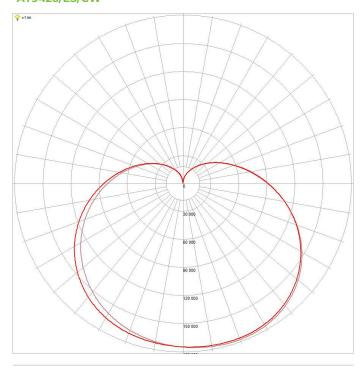
This product is provided with a warranty up until the stated warranty period or until the stated warranty operating hours has been reached (whichever occurs first).

DIMENSIONS

Product Diameter	60 mm
Product Height	120 mm
Product Weight	42 g
Product Width	60 mm

PHOTOMETRICS

AT9426/ES/CW





AT9426/BC/WW

11W A60 LED lamp. Non dimmable. Frosted lens

Features

- Energy efficient LED lamp
- Long Life
- No mercury Content
- Suitable replacement for halogen and incandescent lamps



ORDERING INFORMATION

Order code	12485
Description	A60 11W LED LAMP B22 WW NON-DIM FROSTED
Driver Type	Fixed output
Item Code	AT9426/BC/WW

MECHANICAL

Adjustability	Fixed
Diffuser Material	Polycarbonate
Product Finish	Frosted
Fitting Colour	White
IP Rating	IP20

ELECTRICAL

Input Frequency	50 Hz
Input voltage	230Vac

In Australia the Input voltage is defined as 230Vac -6%/+10%. This effectively means that the voltage range of these products are 216Vac - 253Vac or 240V +6%

Maximum Wattage	12.2 W
Power Factor	0.5
Switch Type	Inline
System Max Wattage	11 W
Working Temp Range	-20 to 40 °C

LAMP

Beam Angle	300°
Bulb Type	A60
CCT Configuration	Single
CRI	>80
Globe Base	B22 / BC
Globe Included	Yes
Lamp/LED Current	34 mA
Lamp/LED voltage	260 V
Led Package	2835
Maximum Bulb Wattage	12 W
Number of Lamps	1

LED LIFETIME

LED	Lifetime	15000 h	۱rs

This is the Reported LED Lifetime in Hours based on TM-21. Atom does not list the projected or calculated LED lifetime, which is normally longer as TM-21 Addendum B explicitly states "The Calculated and Projected Lp(Dk) are not to be reported". This Lifetime refers to the life of a single LED however the system life is longer since the probability and binomial distribution of all LEDs in the system means that the average led is performing above the specification and compensates for the LEDs falling below.





ССТ	3000 K
CCT Colour	Warm White
LED Wattage	8.84 W
System Lumens 1060 lm	
All photometric data has a tolerance of ±10%.	

DRIVER

Dimmable	No
Driver Included	Yes
Integrated Driver	Yes
Driver Type	Fixed output

COMPLIANCE

Product Design Life 10 years

The product design life relates to the total product life which includes LEDs, drivers and the enclosure. This is different to the LED lifetime which only refers to the economical lifetime of the LEDs at which time the lumen output has dropped below the L Value. The product design life is calculated at the maximum ambient or working temperature of the product and takes into account the Daily Use.

Daily Use 4 hrs

The Daily Use is the recommended time required to meet the product's design life. Installations can exceed this time, however the product design life will be reduced proportionally.

Standards	AS/NZS 62560
	IEC/TR 62778
	AS CISPR 15

WARRANTY

Domestic Use Warranty	1 (Yr) RTB
VIP Warranty	2 RTB (Total 2 Years)
1.00 i i i i i i i i i i i i i i i i i i	

VIP warranty is available to registered users and is subjected to additional terms and conditions.

Warranty Operating Hours 500 hrs

This product is provided with a warranty up until the stated warranty period or until the stated warranty operating hours has been reached (whichever occurs first).

DIMENSIONS

Product Diameter	60 mm
Product Height	120 mm
Product Weight	42 g
Product Width	60 mm

PHOTOMETRICS

AT9426/BC/WW

