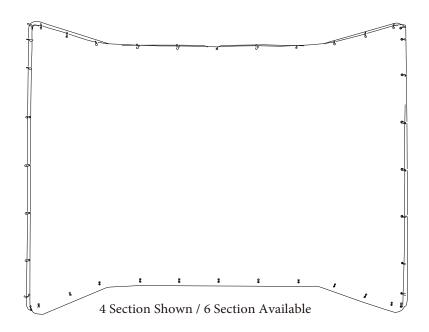
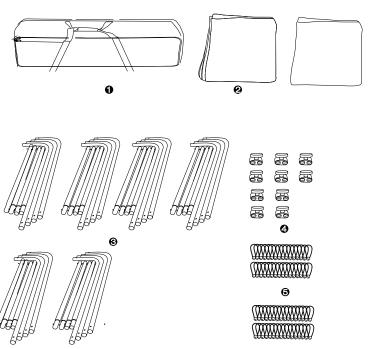
Collapsible Panoramic Background Instructions

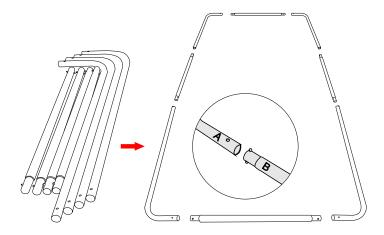


In The Box

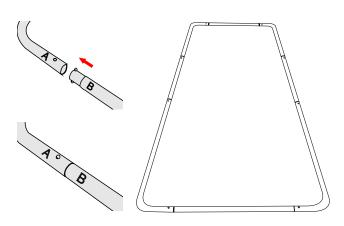


- 1x Soft carrying bag
- 2 1x Green, 1 x White background
- **❸** 6 x Tube Frame sets
- 4 10 x Aluminum frames Hinge clips
- **6** 60x Elastic cords

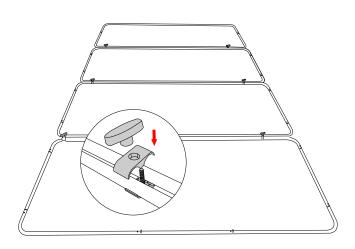
Instructions



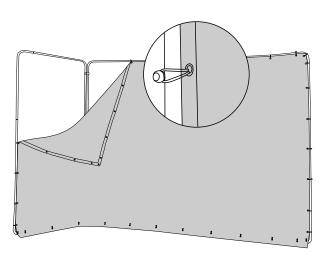
• Each frame is combined by 4pcs straight tubes-A and 4pcs curved stubes-B. (As picture).



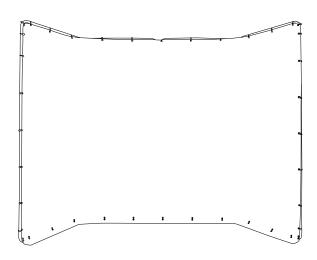
2 Please connnect tube A with tube B by pressing down the spring pin,until it is bounced back.



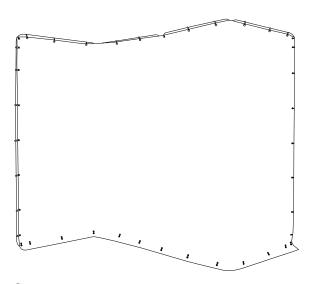
3 Use hinge clips to connect two frames.



4 Use elastic cords to mounted background on frames.



6 Complete the installation.



6 Change different shapes according to demand.