# **GRIPPS**°

GRIPPS® Technical Specification Sheet.

**GRIPPS®** Bungee Tether Models: H01073, H01073D, H01072, H01074, H01071



# H01073 / H01073-10

Bungee Tether Dual-Action -7.0kg/15lbs

Max Load: 7.0kg / 15lbs Max Length: 1.3m / 51"

ANSI/ISEA 121-2018 COMPLIANT



#### H01073D

Bungee Tether Dual Carabiner Dual-Action - 7.0kg/15lbs Max Load: 7.0kg / 15lbs Max Length: 1.3m / 51" ANSI/ISEA 121-2018 COMPLIANT



# H01072 / H01072-10

Bungee Tether Single-Action -2.5kg/5.5lbs

Max Load: 2.5kg / 5.5lbs Max Length: 1.3m / 51"



#### H01074 / H01074-10

Bungee Tether Triple-Action -7.0kg/15lbs

Max Load: 7.0kg / 15lbs Max Length: 1.3m / 51" ANSI/ISEA 121-2018 COMPLIANT



#### H01071

Bungee Heavy-Duty Tether Dual-Action - 18.0kg / 40lbs Max Load: 18kg / 40lbs Max Length: 1.3m / 51" ANSI/ISEA 121-2018 COMPLIANT

# **FOR PRODUCT SUPPORT CONTACT:**

support@gripps.com | +61 3 8383 9458

WWW.GRIPPS.COM

# **GRIPPS®** Bungee Tether

#### SAFETY INFORMATION

**MARNING** Before using the GRIPPS® Bungee Tethers, read all provided safety information pertaining to the use of your Dropped Tool Prevention (DTP) device. FAILURE TO DO SO **COULD RESULT IN INJURY OR DEATH.** 

The user of a DTP device bears the responsibility of reading all safety information contained herein. Keep this manual for future reference.

#### Intended Use:

When used properly, the GRIPPS® Bungee Tethers can prevent workplace hazards resulting from dropped tools. These may include personal injury and material damage.

GRIPPS® does not approve use of this device for any activities not described in the User Instructions. This device is not intended to be used in any recreational activity, as a personal fall-arrest device or in any other manner not described herein.

# **MARNING** Misuse of this device could result in serious injury or death.

Adhere to all manufacturer recommendations regarding the operation and maintenance of this device. For additional information, contact GRIPPS® customer support.

# Read and adhere to the following in order to ensure correct operational functionality:

- Your DTP should never be used as a personal fall-arrest device or restraint system.
- Do not use this device with tools that exceed the specified maximum load/weight.
- · A DTP device used in applications that exceed the limits of operation specified by the manufacturer should be considered unsafe and should be replaced.
- Do not tether a tool over 2.5kg/5.5lbs directly to your clothing or
- Inspect your DTP device before each use.
- Ensure the DTP device is securely connected to a load rated tool connector or anchor point before use.
- Inspect any tool connector point before it is connected to the DTP
- Modification of the DTP device voids all warranties and violates manufacturer recommendations.
- Do not use a tool that cannot be connected to your DTP in the manner specified by GRIPPS®.
- It is unsafe to extend the length of the DTP product by any means.
- Do not use this product if it will create an unsafe working environment.
- Ensure the tether does not become entangled with other workers, yourself or surrounding objects. Leave enough space between yourself and any hazards so that a tool on a fully extended tether can swing unobstructed should it fall.
- Avoid contact between the tether and rough or sharp edges.
- Use extra precaution around moving machinery, moving parts, electrical hazards, extreme temperatures, chemical hazards, or

- All connected tools and equipment, including connection points. must be compatible for use with this DTP device.
- Always wear appropriate personal protective equipment.
- If a tether has arrested a dropped tool or object, it should be taken out of service and replaced.
- All procedures shown in this instruction are for GRIPPS® Bungee Tether products only.

#### GENERAL USE AND CARE

GRIPPS® Bungee Tethers are designed to be used with most tools. The locking carabiner prevents accidental opening and the flexible loop attaches safely to a variety of tool connectors or tether

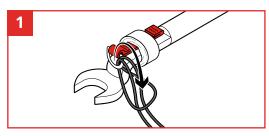
# Recommended Use of GRIPPS® Bungee Tethers:

- 1. Only use in combination with GRIPPS® Tool Connectors.
- 2. Use H01071 Heavy Duty Bungee Tether on tools that weigh up to 18.0kg/40lbs.
- 3. Use H01072 Bungee Tether on tools that weigh up to 2.5kg/5.5lbs.
- 4. Use H01073/H01073D/H01074 Bungee Tethers on tools that weigh up to 7.0kg/15lbs.
- 5. If a suitable Tool Connector point on the tool cannot be determined, do not connect the Bungee Tether.
- 6. Use the CATT methodologies to determine a suitable Tool

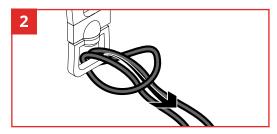
#### Before Use:

Thoroughly inspect your GRIPPS® DTP device before each use. Do not use any component that presents deformities or deterioration. Inspect all material including the carabiner and tether.

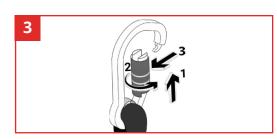
# **HOW TO USE / INSTRUCTIONS:**



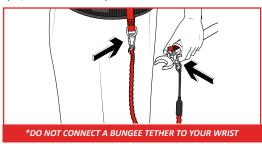
To attach using the loop, pass the loop through a connector point on the tool.



Feed the carabiner end of the tether through the loop and pull tightly to create a secure connection.



Open/Close Carabiner as required.



# After Use Care:

Clean and inspect the Bungee Tether and connected tool. For tougher stains, use warm water and a mild soap or detergent. Do not use again until dry.

Store in a clean and dry environment. Proper care will help to ensure that it will operate effectively and extend its service.

# **GRIPPS**









youtube.com/@gripps3480grippsglobal



instagram.com/grippsglobal