# GRIPPS

# H02035 ADJUSTABLE TWO-WAY RADIO HOLSTER WITH COIL E-TETHER AND E-CATCH

#### Compatible with virtually every Two-Way Radio on the market, the Adjustable Radio Holster is also compatible with other small electronic devices such as phones and cameras.

Easily mounted to either work belts or harnesses, the Adjustable Radio Holster uses a two-way Velcro mounting sleeve to secure itself to the user.

 Compatible with all standard work belts



#### ANSI/ISEA 121-2018 Compliant









#### THE LEADERS IN FALLING OBJECT PREVENTION

**GRIPPS.COM** 

## GRIPPS

## **KEY FEATURES**

Fully adjustable to be compatible with virtually all Two-Way Radios.

Suitable for use with all small electronic devices such as phones & cameras.

Compatible with all standard work belts.

Easily mountable to work belts or harnesses via a two-way Velcro mounting sleeve.

### **KIT CONTENTS**

- 1x Two-Way Radio Holster
- 1x Non-Conductive Coil E-Tether With Poly Clip
- 1x E-Catch

## SPECIFICATIONS

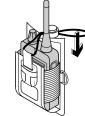
| SKU    | MAX LOAD       |
|--------|----------------|
| H02035 | 0.5KG   1.1LBS |

#### ANSI/ISEA 121-2018 Compliant

## **HOW TO USE**



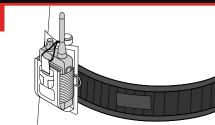
To secure an electronic device, slide the radio or device all the way to the bottom of the holster.



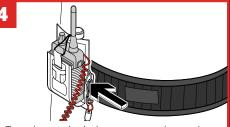
2

3

Click the release buckle together, then pull the bungee cord tight while sliding the cord lock towards the holster.



Attach to a tool belt or harness using either the Loop-and-hook strap or sewn loop on the back of the holster.



To tether to the holster, ensure electronic device has had a GRIPPS® E-Catch installed, then tether to the metal D-Ring on the holster.

