

PPNXi

SPECIALIST NAILER



NEVER STOP BUILDING

















PLEASE ADHERE TO SAFETY RECOMMENDATIONS & WARNINGS AT ALL TIMES

CONGRATULATIONS

Thank you for choosing a Paslode tool. The PPNXI specialist nailer provides an efficient safe way of installing hangers, brackets and straps. The tool accurately delivers a hardened twist nail in the precise required location.

THE TOOL



TECHNICAL DATA

Product weight	3.7 kg	
Size / depth	381mm / 121mm	
Power	77 J	
Fastener length range	35 mm	
Maximum Cycle rate per hour (fixings)	1000 fixings	
Maximum Cycle rate per sec (fixings)	2-3 fixings	
Magazine capacity	29 fixings	
Fuel cell capacity	1250 (-5°C) shots	
Fixings per battery charge	13000 shots	
Battery charge time	90 Min.	
Battery type	Lithium	
Operating temperature range	-15°C+49°C	
Peak Sound Pressure (EN 12549) LpCpeak	135 dB(C)	
Workplace Relevant Emission, LpA	95 dB(A)	
Vibration (EN ISO 8662-11) ahv	4,7 m/s ²	

IN YOUR KIT

- PPNXi Specialist Nailer
- Lithium Battery
- Lithium Battery Charger
- Safety eye protection to EN166-F standard.
- Allen Key
- Instruction Manual
- Tool Schematics
- Safety Instructions
- CE & UKCA Declaration of Conformity

CONSUMABLES YOU NEED

Hardened Twist Nails

= 3.4 mm L = 35mm



IF YOU NEED EXTRA ACCESSORIES



Fuel Cell

300348



Li-ion

Batterv

018880







Impulse Cleaning Kit 013690

Battery Charger 018882

Refer to www.paslode.co.uk for further information on your tool and FAQ.

INDEX:

- Getting Started Pg 4-5 Tool Lights Pg 5 Tool Adjustment Pg 6-7 Tool Maintenance Pg 8-9
- Trouble Shooting Pg 10 Paslode Range Pg 11



3

GETTING STARTED

FUEL CELL



CONSUMABLES



PPNXi

Ø = 3.4 mm L = 35mm Hardened Twist Nails
















GETTING STARTED

BATTERY



LED LIGHTS



RESTING POSITION

If you need to rest or place the tool down, please place in the following position:



TOOL ADJUSTMENTS

-15°C ≤ T ≤ 1 000 /hour

+49°C 3 300 /day

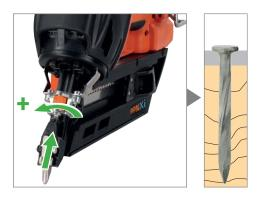


ROTATING BELT HOOK





DEPTH OF DRIVE





ACTUATING THE TOOL

















6

TOOL MAINTENANCE: FILTER

CLEANING KIT 013690











TOOL MAINTENANCE: FAN

PLEASE USE:

CLEANING KIT 013690 AND THE O RING 013231


























TOOL MAINTENANCE: FAN continued.....



























MAINTENANCE LIGHT RESET

The tool will flash green/red once the tool has fired 50 000 shots. This maintenance light can be reset by holding the start button for 10 seconds. Only reset once maintenance has been carried out on the tool.







TROUBLE SHOOTING

ISSUE: HOW TO CLEAR A NAIL JAM









ISSUE: TRIGGER WORKS HOWEVER FAN NOT WORKING AND NO NAIL COMES OUT









pg 8-9

ISSUE: TRIGGER & FAN WORKING HOWEVER NO NAIL COMES OUT





ISSUE: FAN WORKS AND EXPLOSION HAPPENS HOWEVER NO NAIL





PASLODE RANGE

FRAMING

Paslode Framing systems have been the cornerstone of first fix carpentry across the globe for over 30 years, minimising user fatigue and downtime on site.

360XI



IM350+



FINISHING

Paslode finish nailing systems offer the lightest and most compact range of reliable tools on the market. With precision in tight spaces ensures each brad is consistently driven flush which guarantees a high-quality finish

IM65



IM65A



IM50



SPECIALIST

Paslode Specialist systems offers a lightweight, versatile alternative to hand nailing. They have the power to deliver a secure fixing whilst reducing installation time and labour on site.

PPNXi



IM45 GN



WARRANTY



Paslode tools have a standard 2 year warranty, covering all components providing that Manufacturer's Operating Instructions have been followed, that no modifications have been made or non-original components or spare parts have been used, and that the tool has not been accidentally damaged or neglected.

019692-1 11/2020



Route de Lyon F-26500 Bourg-lès-Valence

ITWCP UK Glenrothes Fife UK KY6 2SW