# Angler Innovations, Inc.

Presents:

Rigging and Fishing The Dick's Sure Spin® Prawn Bait




#### Dick's Sure Spin® and Prawn

Tim Juarez, a well-known northwest guide who fishes Oregon bays and rivers, called in late spring to share his new experience with Sure Spin Bait Fish Helmet. He said that he had adapted the helmet for use with a cured prawn and that it was extremely effective. Tim said, "people need to know about this, you can't believe the beautiful prawn spin...and it's deadly!"

My next trip out:
Bam!

It was a beauty of a day but a slow bite.
Decided to try the new concept. Fish in the net within minutes



#### Sure Spins and Prawns

- Dyed and cured prawns in pink are most commonly used at this time, but green, blue, and purple are available.
- There are many pre-cured prawns available through local tackle shops, as well as products for preparing your own.
- We use pink and green helmets presently, but they come in a variety of colors, including clear UV.
- Most prawns fit nicely into the size Small helmet but some prawns can be large and may need a size Medium helmet.


#### **Rigging Options**

- We use Maruto Hooks, both barbed and barb-less, single sicklestyle and trebles depending upon regulations.
- 25 to 30 pound leader material is typical.
- Single sickle hook sizes range from 2/0 to 3/0, rigged single or double.
- A single treble, or treble rigged as a trailer behind a single sickle on top.
- There are many ways to tie up a rig so be creative.

# Pink Sure Spin® with Maruto Treble Rigging Option 1




# Green Sure Spin® with Maruto Treble Rigging Option 1



Rigging Option 2
Bobber stop+3/0 sickle+Treble(#1 or 2) with Nushagak tie.




# Rigging Option 3 Double Sickles tied close: standard snell 1/0, 2/0, 3/0 Maruto Sickles Red or Black Nickel barbed or barb-less + bobber stop



### Sure Spin-Prawn Combo: Bobber stops

- Whether you tie your own, or use the commercially made stops, as used with bait fish, this part of the rig is very important.
- The stop in place against the helmet relieves all line and water pressure from the hook(s) giving the bait action, longevity, and secure hook placement.
- Options to a stop include placing a toothpick into the leader pass hole on the helmet to jam the leader.

## Sure Spin/Prawn: Prawn Placement



Place the prawn, insert toothpick, trim, and draw leader, pulling stop against the helmet. Hook placed in the "nose" of the prawn.



#### Fishing the Sure Spin/Prawn Bait

- Knots used are Palomar, Snell, and Nushagak knots
- Can be used alone or with the various flashers available
- Trolled at speeds of .8 to 1.3 MPH most typically, try to create a spin on the prawn approximately one to two revolutions per second.
- May be "back bounced."
- May be used at anchor.

©Angler Innovations, Inc. 11/15/17 Boring, OR 97009