



Features

- Mirror cabinet without light
- Mirrored interior with 2 adjustable glass shelves
- Includes adjustable makeup mirror with light
- Includes outlet
- Includes a magnet on the bridge
- Includes installation hardware for recess mounting
- Can be recessed or surface mounted (surface mounting kit required)

Construction

- Grey aluminum body and door frame
- 3 mirror design rear of cabinet and both sides of door
- Concealed finger pull-door edge
- Two pieces DTC 155° self-closing hinges for each door
- Adjustable shelving at 2 1/3" (60 mm) increments
- Single field wire into electrical shelf Front access serviceability

Codes / Standards Applicable

Electric Option Models are ETL certified to:

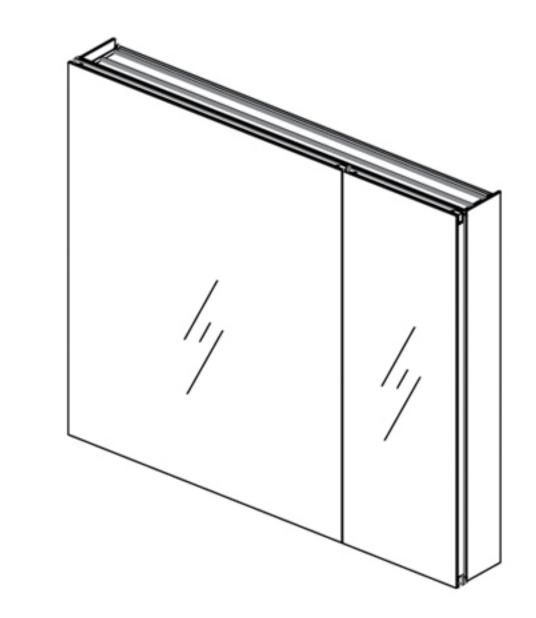
- UL 962
- CSA Standard C22.2 No. 68

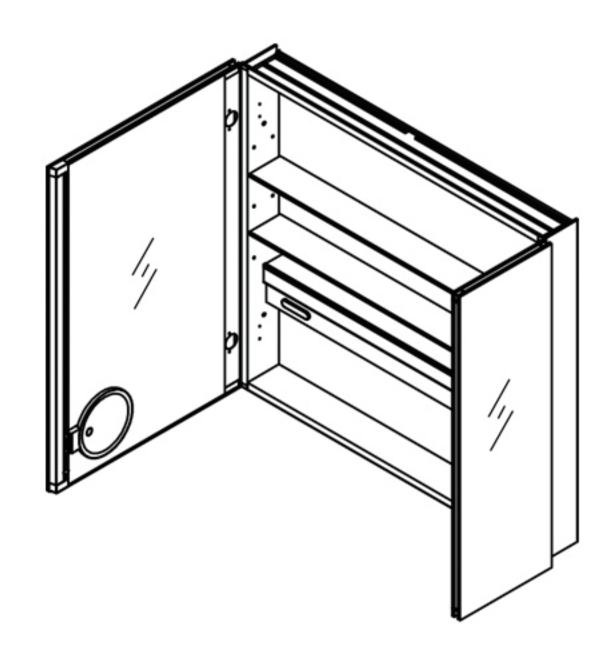
Dimensions

- Height: 30" (762mm)
- Width: 36' (915 mm)
- Depth: 5" (127 mm)
 - 1" (25 mm) Project from wall when recessed

Installation Options

- Recessed Mount Rough Opening 29-1/2" H x 35-1/2" W x 4" D
 (749mm H x 901mm W x 102mm D)
- Surface Mount Surface Mount Kit is included

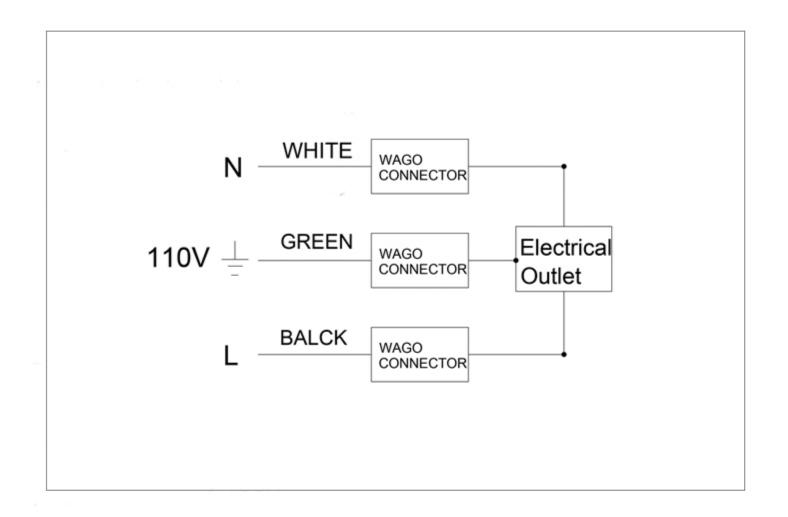




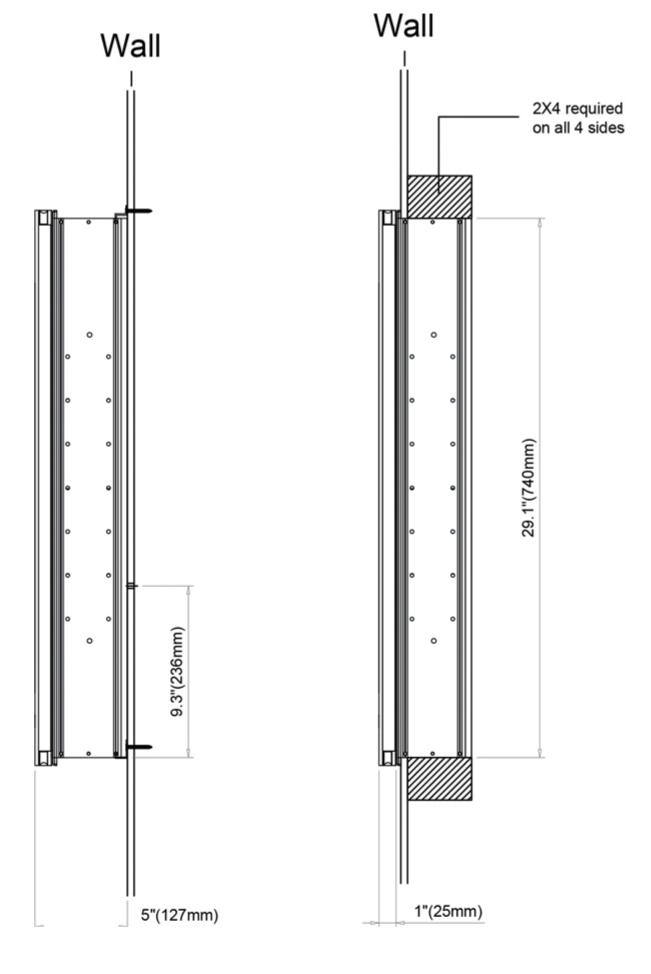
USA/Canada: 800-654-0016

Electrical System

- INPUT: 110VAC
- OUTPUT: 110VAC
- Field wire location as shown in drawing
- 1/2" conduit (Ø 7/8" actual) electrical knockout location shown below
- Included field wire cable clamp
- Circuit Diagram



Circuit Diagram



Surface Mount Recessed Mount

