

INSTALLATION GUIDE

denby towel warmer, hardwired











OPERATING SPECIFICATIONS

denby towel warmer, hardwired



FEATURES

Towel warming, drying and auxiliary heating.

ELEMENT

300W, 110V

CODES

UL Approved CSA-US Approved

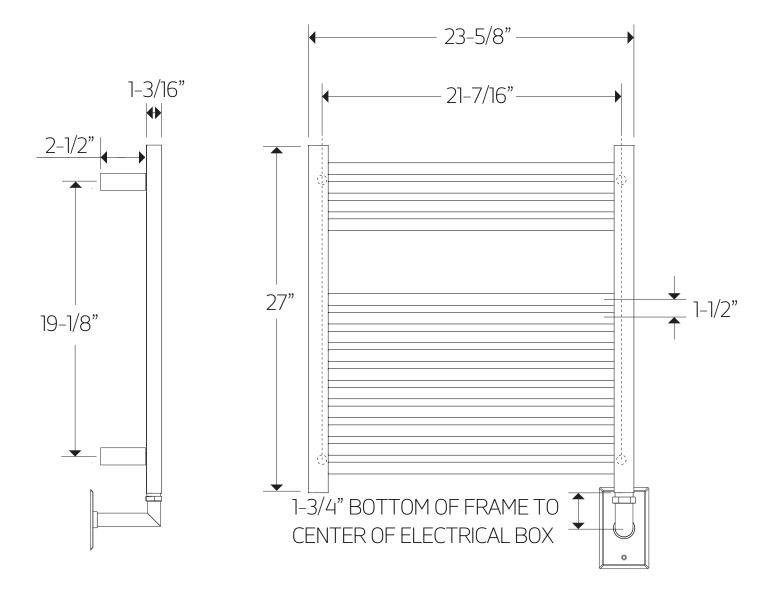
REQUIREMENTS

The towel warmer must be installed so that the Element is at the bottom.





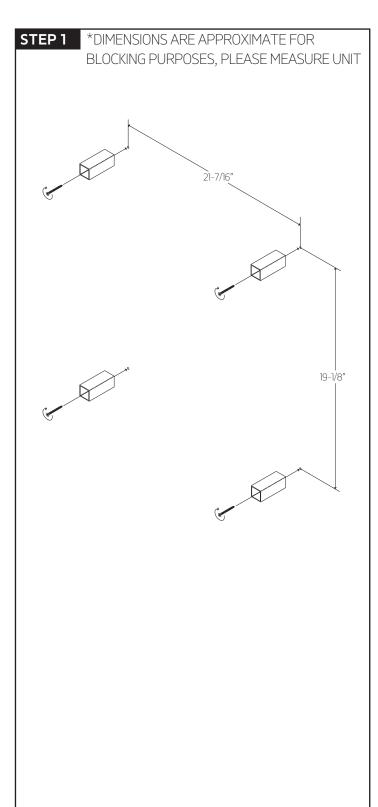
denby towel warmer, hardwired

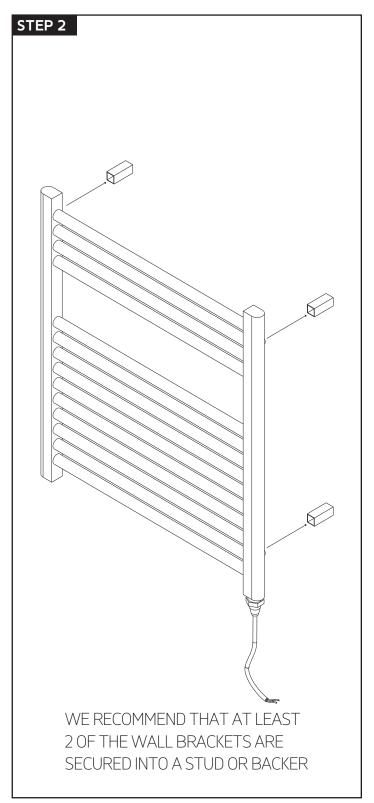


artos®

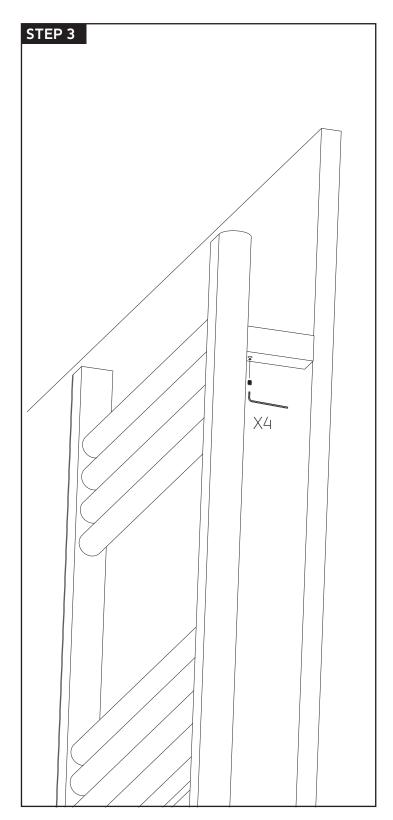
M06860W

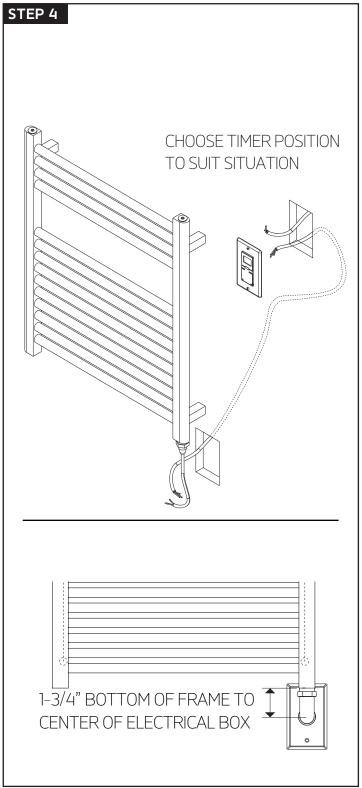
denby towel warmer, hardwired





INSTALLATION STEPS



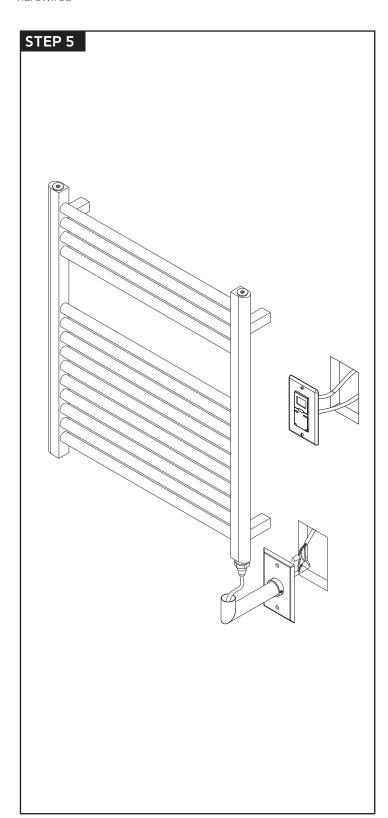


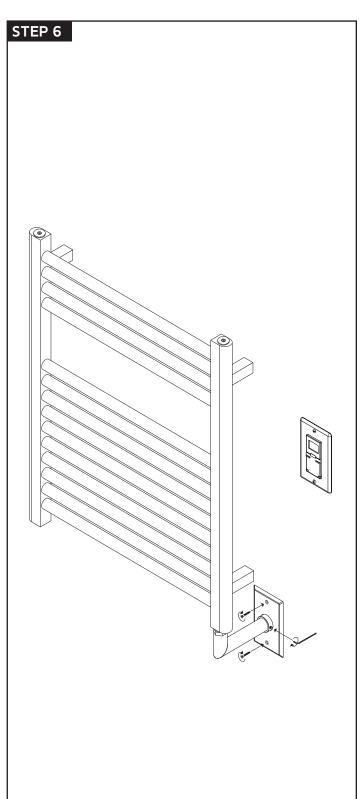
artos®

M06860W

INSTALLATION STEPS

denby towel warmer, hardwired



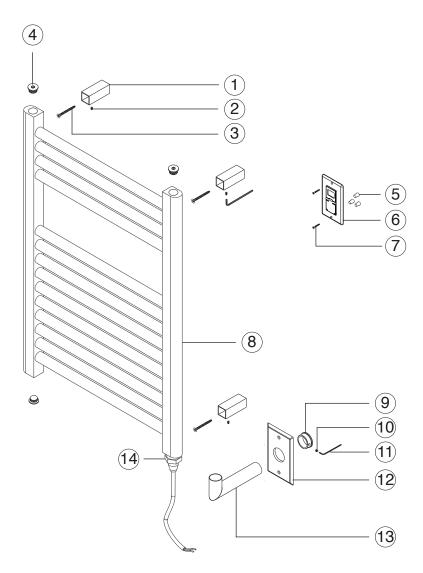




artos®

M06860WI

denby towel warmer, hardwired



- (1) **WALL BRACKET(4)** M06860W XP1
- (2) BRACKET SET SCREW(4) M06860W XP2
- (3) **BRACKET SCREW(4)** M06860W XP3
- (4) **BLANKING CAP(3)** M06860W XP4
- (5) **WIRE NUTS(3)** M06860W XP5
- **6**) **TIMER** M06860W XP6
- (7) **TIMER SCREWS(2)** M06860W XP7
- 8 TOWEL WARMER M06860W XP8
- **9 ELBOW SECURING SLEEVE** M06860W XP9

- (10) ELBOW SET SCREW M06860W XP10
- (11) ALLEN WRENCH M06860W XP11
- **12 BACKPLATE** M06860W XP12
- (13) **ELBOW** M06860W XP13
- (14) **ELEMENT** M06860W XP14



CARE & MAINTENANCE

denby towel warmer, hardwired

For best results, keep the following in mind to retain the high quality finish of your $artos^*$ towel warmer:

- •Use a soft, dampened sponge or cloth. On no account should you use an abrasive material such as a brush, scouring pad or steel wool to clean surfaces.
- Test your cleaning agent solution on an inconspicuous area before applying to the entire faucet.
- Wipe surfaces clean and rinse completely with water immediately after applying cleaning agent.
- An ideal cleaning technique is to rinse faucet thoroughly and blot dry any water from the surface after each use.

LIMITED WARRANTY

argantle S towel warmers are guaranteed for five years against finishing defects and one year for the element as the original purchaser owns it.

Damage caused by accident, misuse, abuse, improper installation, improper cleaning or alteration will void the warranty. This warranty does not cover replacement parts where damage is caused by normal wear and tear. Westover, Inc is not responsible for labor charges, installation or other incidental or consequential costs. Proof of purchase must be provided with all claims.

Please register this product online at WWW.ARTOS.US.COM

ITEM NO. **M06860W** SERIAL NO.