

### **Features**

- · Backlit LED Mirror
- · One touch switch with dimmer and memory function
- · Energy efficient LED lighting 6500K, white color
- CRI 80+
- · Includes Defogger, with push button
- MEANWELL brand LED driver ( 50W )
- Luminous : 2937LM
- · AQUADOM Acrylight Technology (Front & Side Lighting)

### Construction

- Aluminum frame
- Quality polished edge mirror
- ullet Single field wire installation
- · Constructed for surface mounting
- · Includes installation hardware

## Codes/Standards Applicable

- EDGE Mirror is ETL certified to:
  - UL 962
  - CSA Standard C22.2 No. 250.0

### **Dimensions**

Height: 32" ( 813 mm)
Width: 40" ( 1016mm )
Depth: 1" ( 26 mm )

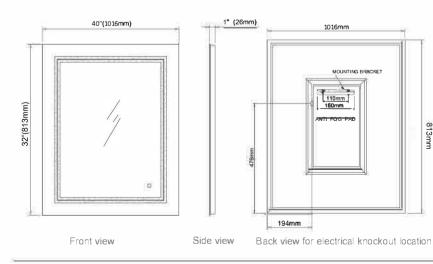
# **Electrical System**

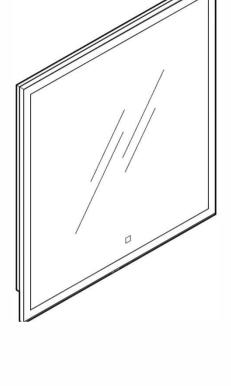
• INPUT: 110-240V~ 0.6A 50/60Hz

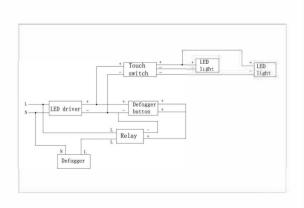
• OUTPUT: max.13V

· Field Wire location as shown in drawing

· Circuit Diagram







Circuit diagram