

Features

- Backlit LED Mirror
- · One touch switch with dimmer and memory function
- · Energy efficient LED lighting 6500K, white color
- CRI 80+
- · Includes Defogger, with push button
- MEANWELL brand LED driver (50W)
- Luminous : 2937LM
- · AQUADOM Acrylight Technology (Front & Side Lighting)

Construction

- Aluminum frame
- Quality polished edge mirror
- Single field wire installation
- · Constructed for surface mounting
- · Includes installation hardware

Codes/Standards Applicable

- EDGE Mirror is ETL certified to:
 - •UL 962
 - CSA Standard C22.2 No. 250.0

Dimensions

Height: 32" (813 mm) Width: 24" (609 mm) Depth: 1" (26 mm)

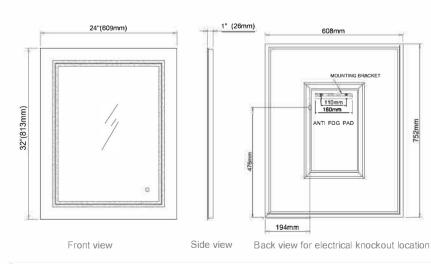
Electrical System

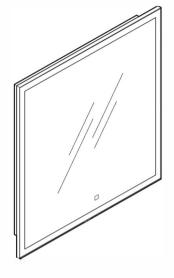
• INPUT: 110-240V~ 0.6A 50/60Hz

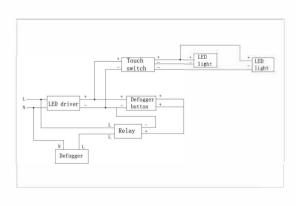
• OUTPUT: max.13V

· Field Wire location as shown in drawing

· Circuit Diagram







Circuit diagram